


## ■ A NOTE FROM TARA WEST

Thanks so much for downloading the free Hands-On and Engaging Learning packet: Isolated Sounds Task Cards. This packet offers 45 hands-on and engaging task cards. These task cards can be used in multiple settings: whole-group instruction, small-group instruction, intervention group, independent literacy center, and/or at-home supplement. Students will identify if the sound is found at the beginning (green) sound, middle sound (yellow) or the ending (red) sound. Students can be equipped with any type of green, yellow, and red manipulatives to make the tasks hands-on. If you have questions, email me at [littlemindsatworkLLC@gmail.com](mailto:littlemindsatworkLLC@gmail.com), follow me on [Facebook](#), or visit my blog, [Little Minds at Work](#).



**R-CONTROLLED**

# **SOUNDS**

## **Hands-On Task Cards**

©Tara West Little Minds at Work

**R-CONTROLLED**

# **SOUNDS**

## **Hands-On Task Cards**

©Tara West Little Minds at Work



b



c




©Tara West with Little Minds at Work - Whimsy Clips

©Tara West with Little Minds at Work - Whimsy Clips



ar



ar



©Tara West with Little Minds at Work - Whimsy Clips

©Tara West with Little Minds at Work - Whimsy Clips



n



d

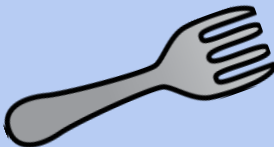


©Tara West with Little Minds at Work - Whimsy Clips

©Tara West with Little Minds at Work - Whimsy Clips



p



f



©Tara West with Little Minds at Work – Whimsy Clips

©Tara West with Little Minds at Work – Whimsy Clips



ar



or

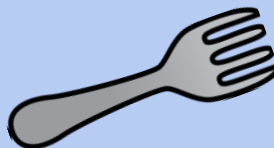


©Tara West with Little Minds at Work – Whimsy Clips

©Tara West with Little Minds at Work – Whimsy Clips



k




k



©Tara West with Little Minds at Work – Whimsy Clips

©Tara West with Little Minds at Work – Whimsy Clips



th




c



©Tara West with Little Minds at Work – Whimsy Clips

©Tara West with Little Minds at Work – Whimsy Clips



or




or



©Tara West with Little Minds at Work – Whimsy Clips

©Tara West with Little Minds at Work – Whimsy Clips



n




n



©Tara West with Little Minds at Work – Whimsy Clips

©Tara West with Little Minds at Work – Whimsy Clips



h




f



©Tara West with Little Minds at Work – Whimsy Clips

©Tara West with Little Minds at Work – Whimsy Clips



er




er



©Tara West with Little Minds at Work – Whimsy Clips

©Tara West with Little Minds at Work – Whimsy Clips



d



n




©Tara West with Little Minds at Work – Whimsy Clips

©Tara West with Little Minds at Work – Whimsy Clips



p



d




©Tara West with Little Minds at Work – Whimsy Clips

©Tara West with Little Minds at Work – Whimsy Clips



er



ir




©Tara West with Little Minds at Work – Whimsy Clips

©Tara West with Little Minds at Work – Whimsy Clips



ch




t



©Tara West with Little Minds at Work – Whimsy Clips

©Tara West with Little Minds at Work – Whimsy Clips





b




sh



©Tara West with Little Minds at Work – Whimsy Clips

©Tara West with Little Minds at Work – Whimsy Clips



ir




ir



©Tara West with Little Minds at Work – Whimsy Clips

©Tara West with Little Minds at Work – Whimsy Clips



d



t



©Tara West with Little Minds at Work – Whimsy Clips

©Tara West with Little Minds at Work – Whimsy Clips





s



c



©Tara West with Little Minds at Work – Whimsy Clips

©Tara West with Little Minds at Work – Whimsy Clips



ur



ur



©Tara West with Little Minds at Work – Whimsy Clips

©Tara West with Little Minds at Work – Whimsy Clips



f



l



©Tara West with Little Minds at Work – Whimsy Clips

©Tara West with Little Minds at Work – Whimsy Clips



t



©Tara West with Little Minds at Work - Whimsy Clips



ur



©Tara West with Little Minds at Work - Whimsy Clips



n



©Tara West with Little Minds at Work - Whimsy Clips

Name:

Guided Phonics + Beyond  
R-Controlled Recording Sheet
















Directions: Illustrate the picture and write the matching r-controlled word sound-by-sound.

<div></div> <div></div>	<div></div> <div></div>	<div></div> <div></div>	<div></div> <div></div>	<div></div> <div></div>
<div></div> <div></div>	<div></div> <div></div>	<div></div> <div></div>	<div></div> <div></div>	<div></div> <div></div>
<div></div> <div></div>	<div></div> <div></div>	<div></div> <div></div>	<div></div> <div></div>	<div></div> <div></div>

Name:

Guided Phonics + Beyond  
R-Controlled Recording Sheet
















Directions: Write the matching r-controlled word sound-by-sound.

 <div><div></div><div></div><div></div></div>	 <div><div></div><div></div><div></div></div>	 <div><div></div><div></div><div></div></div>	 <div><div></div><div></div><div></div></div>	 <div><div></div><div></div><div></div></div>
 <div><div></div><div></div><div></div></div>	 <div><div></div><div></div><div></div></div>	 <div><div></div><div></div><div></div></div>	 <div><div></div><div></div><div></div></div>	 <div><div></div><div></div><div></div></div>
 <div><div></div><div></div><div></div></div>	 <div><div></div><div></div><div></div></div>	 <div><div></div><div></div><div></div></div>	 <div><div></div><div></div><div></div></div>	 <div><div></div><div></div><div></div></div>

Name:

Guided Phonics + Beyond  
R-Controlled Recording Sheet

Directions: Write the matching r-controlled word sound-by-sound.

 <div><div></div><div></div><div></div></div>	 <div><div></div><div></div><div></div></div>	 <div><div></div><div></div><div></div></div>	 <div><div></div><div></div><div></div></div>	 <div><div></div><div></div><div></div></div>
 <div><div></div><div></div><div></div></div>	 <div><div></div><div></div><div></div></div>	 <div><div></div><div></div><div></div></div>	 <div><div></div><div></div><div></div></div>	 <div><div></div><div></div><div></div></div>
 <div><div></div><div></div><div></div></div>	 <div><div></div><div></div><div></div></div>	 <div><div></div><div></div><div></div></div>	 <div><div></div><div></div><div></div></div>	 <div><div></div><div></div><div></div></div>



This packet is the property of Tara West of Little Minds at Work and is protected through copyright and trademark registrations. All rights reserved.

No part of this digital download may be reproduced electronically, shared without additional licenses, or placed on the internet for others to access without the prior permission from the publisher, Tara West.

If you are a school district using this download as curriculum for more than one teacher an additional school license will need to be purchased.

Fonts used within this download are intellectual property of Print Designs by Kris.

The clipart images are intellectual property of Laura Strickland of Whimsy Clips.

#### ————— Contact Information —————

Email: [littlemindsatworkLLC@gmail.com](mailto:littlemindsatworkLLC@gmail.com)

Website: [www.littlemindsatwork.org](http://www.littlemindsatwork.org)

Store: <http://www.teacherspayteachers.com/Store/Tara-West>