

## ■ A NOTE FROM TARA WEST

Thanks so much for downloading the free Hands-On and Engaging Learning packet: Isolated Sounds Task Cards. This packet offers 45 hands-on and engaging task cards. These task cards can be used in multiple settings: whole-group instruction, small-group instruction, intervention group, independent literacy center, and/or at-home supplement. Students will identify if the sound is found at the beginning (green) sound, middle sound (yellow) or the ending (red) sound. Students can be equipped with any type of green, yellow, and red manipulatives to make the tasks hands-on. If you have questions, email me at [littlemindsatworkLLC@gmail.com](mailto:littlemindsatworkLLC@gmail.com), follow me on [Facebook](#), or visit my blog, [Little Minds at Work](#).



CVCE

# SOUNDS

## Hands-On Task Cards

©Tara West Little Minds at Work

CVCE

# SOUNDS

## Hands-On Task Cards

©Tara West Little Minds at Work



c



©Tara West with Little Minds at Work



v



©Tara West with Little Minds at Work



a



©Tara West with Little Minds at Work



a



©Tara West with Little Minds at Work



ke



©Tara West with Little Minds at Work



se



©Tara West with Little Minds at Work



c



©Tara West with Little Minds at Work



v



©Tara West with Little Minds at Work



a



©Tara West with Little Minds at Work



a



©Tara West with Little Minds at Work



ve




©Tara West with Little Minds at Work



ne



©Tara West with Little Minds at Work



b




©Tara West with Little Minds at Work



r



©Tara West with Little Minds at Work



i




©Tara West with Little Minds at Work



i



©Tara West with Little Minds at Work



ke




©Tara West with Little Minds at Work



de



©Tara West with Little Minds at Work



h




©Tara West with Little Minds at Work



f



©Tara West with Little Minds at Work



i




©Tara West with Little Minds at Work



i



©Tara West with Little Minds at Work



ve




©Tara West with Little Minds at Work



ve



©Tara West with Little Minds at Work



r




©Tara West with Little Minds at Work



n



©Tara West with Little Minds at Work



o




©Tara West with Little Minds at Work



o



©Tara West with Little Minds at Work



pe



©Tara West with Little Minds at Work



te



©Tara West with Little Minds at Work



b



©Tara West with Little Minds at Work



c



©Tara West with Little Minds at Work



o




©Tara West with Little Minds at Work



o



©Tara West with Little Minds at Work



ne



©Tara West with Little Minds at Work



ne



©Tara West with Little Minds at Work






m



©Tara West with Little Minds at Work



t




©Tara West with Little Minds at Work



u



©Tara West with Little Minds at Work



u




©Tara West with Little Minds at Work



le




©Tara West with Little Minds at Work



be




©Tara West with Little Minds at Work



d




©Tara West with Little Minds at Work



u



©Tara West with Little Minds at Work



ne



©Tara West with Little Minds at Work

Name: \_\_\_\_\_

Guided Phonics + Beyond  
CVCE Words Recording Sheet
















**Directions:** Illustrate the picture and write the matching CVCE word sound-by-sound.

<div><div></div><div></div><div></div><div>e</div></div>	<div><div></div><div></div><div></div><div>e</div></div>	<div><div></div><div></div><div></div><div>e</div></div>	<div><div></div><div></div><div></div><div>e</div></div>	<div><div></div><div></div><div></div><div>e</div></div>
<div><div></div><div></div><div></div><div>e</div></div>	<div><div></div><div></div><div></div><div>e</div></div>	<div><div></div><div></div><div></div><div>e</div></div>	<div><div></div><div></div><div></div><div>e</div></div>	<div><div></div><div></div><div></div><div>e</div></div>
<div><div></div><div></div><div></div><div>e</div></div>	<div><div></div><div></div><div></div><div>e</div></div>	<div><div></div><div></div><div></div><div>e</div></div>	<div><div></div><div></div><div></div><div>e</div></div>	<div><div></div><div></div><div></div><div>e</div></div>

Name: \_\_\_\_\_

Guided Phonics + Beyond  
CVCE Words Recording Sheet











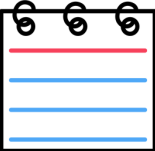



















Directions: Write the matching CVCE word sound-by-sound.

 <div><div></div><div></div><div></div></div> e	 <div><div></div><div></div><div></div></div> e	 <div><div></div><div></div><div></div></div> e	 <div><div></div><div></div><div></div></div> e	 <div><div></div><div></div><div></div></div> e
 <div><div></div><div></div><div></div></div> e	 <div><div></div><div></div><div></div></div> e	 <div><div></div><div></div><div></div></div> e	 <div><div></div><div></div><div></div></div> e	 <div><div></div><div></div><div></div></div> e
 <div><div></div><div></div><div></div></div> e	 <div><div></div><div></div><div></div></div> e	 <div><div></div><div></div><div></div></div> e	 <div><div></div><div></div><div></div></div> e	 <div><div></div><div></div><div></div></div> e

Name: \_\_\_\_\_

Guided Phonics + Beyond  
CVCE Words Recording Sheet

Directions: Write the matching CVCE word sound-by-sound.

  e	  e	  e	  e	  e
  e	  e	  e	  e	  e
  e	  e	  e	  e	  e



This packet is the property of Tara West of Little Minds at Work and is protected through copyright and trademark registrations. All rights reserved.

No part of this digital download may be reproduced electronically, shared without additional licenses, or placed on the internet for others to access without the prior permission from the publisher, Tara West.

If you are a school district using this download as curriculum for more than one teacher an additional school license will need to be purchased.

Fonts used within this download are intellectual property of Print Designs by Kris.

The clipart images are intellectual property of Laura Strickland of Whimsy Clips.

#### \_\_\_\_\_ Contact Information \_\_\_\_\_

Email: [littlemindsatworkLLC@gmail.com](mailto:littlemindsatworkLLC@gmail.com)

Website: [www.littlemindsatwork.org](http://www.littlemindsatwork.org)

Store: <http://www.teacherspayteachers.com/Store/Tara-West>