

THE BUNDLE

Guided Phonics + Beyond

DIGITAL DRILLS

UNIT 1: ALPHABET

Guided Phonics + Beyond
DIGITAL DRILLS



©Tara West Little Minds at Work

UNIT 2: CVC WORDS

Guided Phonics + Beyond
DIGITAL DRILLS



©Tara West Little Minds at Work

UNIT 3: DIGRAPHS AND BEGINNING BLEND WORDS

Guided Phonics + Beyond
DIGITAL DRILLS



©Tara West Little Minds at Work

UNIT 4: CVCE WORDS

Guided Phonics + Beyond
DIGITAL DRILLS



©Tara West Little Minds at Work

UNIT 5: ENDING BLENDS + R-CONTROL WORDS

Guided Phonics + Beyond
DIGITAL DRILLS



©Tara West Little Minds at Work

UNIT 6: VOWEL TEAMS AND DIPHTHONGS

Guided Phonics + Beyond
DIGITAL DRILLS



©Tara West Little Minds at Work

©Tara West Little Minds at Work

UNIT 1 GOOGLE SLIDES CLICKABLE LINKS



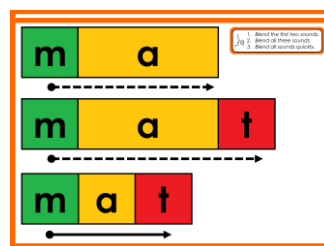
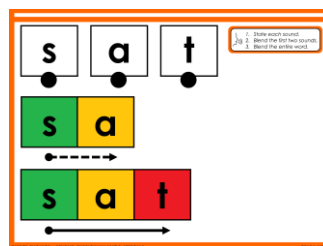
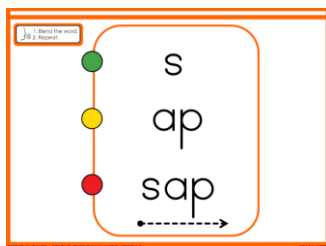

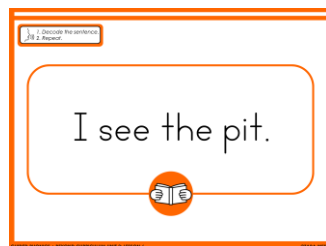

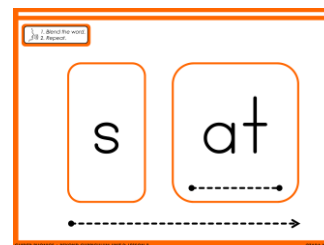
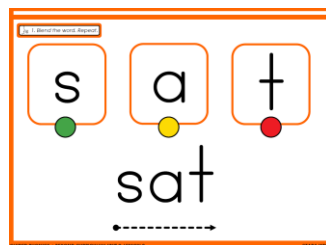
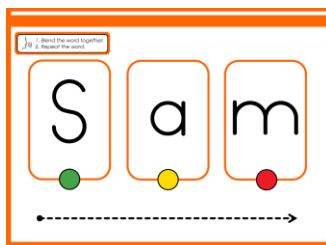
Google Slides Instructions: Click the thumbnails below to add the Google Slides teaching slides to your Google Drive. Slides are used in presentation mode.



PowerPoint Instructions: Open the Google Slides version. Click file > download < choose PowerPoint from the list of applications.



UNIT 2 GOOGLE SLIDES CLICKABLE LINKS




UNIT 2 GOOGLE SLIDES CLICKABLE LINKS

cat

m

1. Write the words.
2. Make a list of words.

s t f
p d
m a



WORD RECOGNITION - RECOGNIZING LETTERS AND A SOUND IN A

WORD

1. Choose the vowel that the word starts with.

k c

ick

NAME: _____

DATE: _____

UNIT 3 GOOGLE SLIDES CLICKABLE LINKS

1. Blend the word together.
2. Repeat the word.

sh e d

shed

CEARA 3031

1. Blend the word together.
2. Repeat.

sh e d

shed

CEARA 3031

1. Identify the word.
2. Repeat.

fish

CEARA 3031

1. Blend the word.
2. Repeat.

sh ed

shed

CEARA 3031

1. Blend the word.
2. Repeat.

shop

CEARA 3031

1. Choose the sentence.
2. Repeat.

Beth had a wish.

CEARA 3031

1. Blend the word.
2. Repeat.

them

CEARA 3031

1. Blend the word.
2. Repeat.

shop s

CEARA 3031

1. Blend the word.
2. Repeat.

f ish
fish

CEARA 3031

1. Blend the word.
2. Repeat.

fosh

CEARA 3031

1. Blend the word.
2. Repeat.

kitten

CEARA 3031

1. Blend the word.
2. Repeat.

ch i
ch i p
chip

CEARA 3031

1. Identify the word.
2. Repeat.

ship

CEARA 3031

1. Blend the word.
2. Repeat.

sh n e th
u t d

CEARA 3031

1. Blend the word.
2. Repeat.

sh th
ed

CEARA 3031

UNIT 4 GOOGLE SLIDES CLICKABLE LINKS

1. Blend the word together.
2. Repeat the word.

t a p e

tape

1. Blend the word together.
2. Repeat the word.

t a p e

tape

1. Identify the word.
2. Repeat the word.

ape

1. Blend the word.
2. Repeat the word.

c ape

1. Blend the word.
2. Repeat the word.

gate

1. Decode the sentence.
2. Repeat.

The cape is big.

1. Blend the word.
2. Repeat the word.

made

1. Blend the word.
2. Repeat the word.

rake s

1. Blend the word.
2. Repeat the word.

tape

1. Blend the word.
2. Repeat the word.

clake

1. Blend the word.
2. Repeat the word.

cupcake

1. Blend the word.
2. Repeat the word.

m o l e

1. Identify the word.
2. Repeat the word.

cake

m

1. Blend the word.
2. Repeat the word.


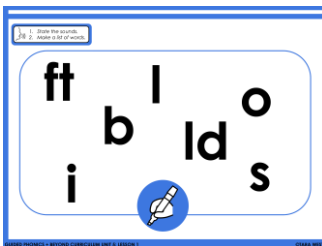
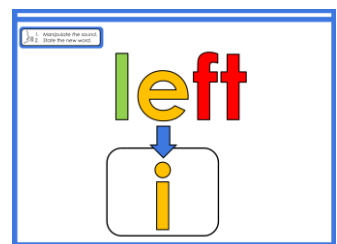
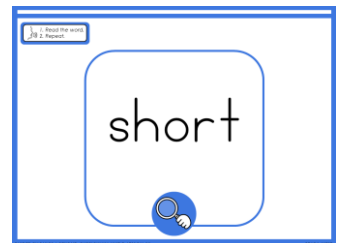
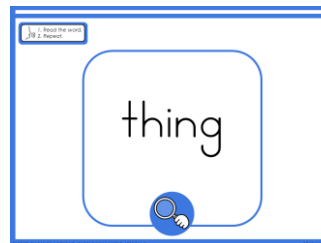
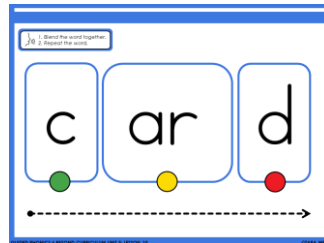

c a n s
t e m k

1. Identify the word.
2. Repeat the word.

i a


c ke

UNIT 5 GOOGLE SLIDES CLICKABLE LINKS



UNIT 6 GOOGLE SLIDES CLICKABLE LINKS

1. Listen to the sound.
2. Repeat.



1. Listen to the sound.
2. Repeat.

1. Listen to the sound.
2. Repeat.

1. Listen to the sound.
2. Repeat.

1. Listen to the sound.
2. Repeat.

1. Listen to the sound.
2. Repeat.

1. Listen to the sound.
2. Repeat.

1. Listen to the sound.
2. Repeat.

1. Listen to the sound.
2. Repeat.

1. Listen to the sound.
2. Repeat.

1. Listen to the sound.
2. Repeat.

1. Listen to the sound.
2. Repeat.

1. Listen to the sound.
2. Repeat.

1. Listen to the sound.
2. Repeat.

1. Listen to the sound.
2. Repeat.

1. Listen to the sound.
2. Repeat.

1. Listen to the sound.
2. Repeat.

1. Listen to the sound.
2. Repeat.

1. Listen to the sound.
2. Repeat.

1. Listen to the sound.
2. Repeat.

1. Listen to the sound.
2. Repeat.

1. Listen to the sound.
2. Repeat.

1. Listen to the sound.
2. Repeat.

1. Listen to the sound.
2. Repeat.

1. Listen to the sound.
2. Repeat.

1. Listen to the sound.
2. Repeat.

1. Listen to the sound.
2. Repeat.

1. Listen to the sound.
2. Repeat.

1. Listen to the sound.
2. Repeat.

1. Listen to the sound.
2. Repeat.

1. Listen to the sound.
2. Repeat.

1. Listen to the sound.
2. Repeat.

1. Listen to the sound.
2. Repeat.

1. Listen to the sound.
2. Repeat.

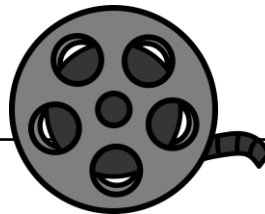
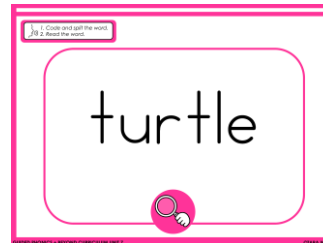
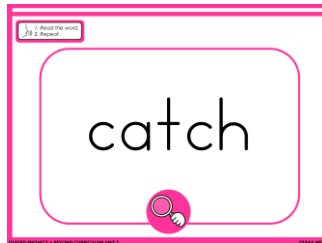
1. Listen to the sound.
2. Repeat.

1. Listen to the sound.
2. Repeat.

1. Listen to the sound.
2. Repeat.

1. Listen to the sound.
2. Repeat.

UNIT 7 GOOGLE SLIDES CLICKABLE LINKS



***Watch a tech tips video for
navigating and editing these
digital drills HERE!***