


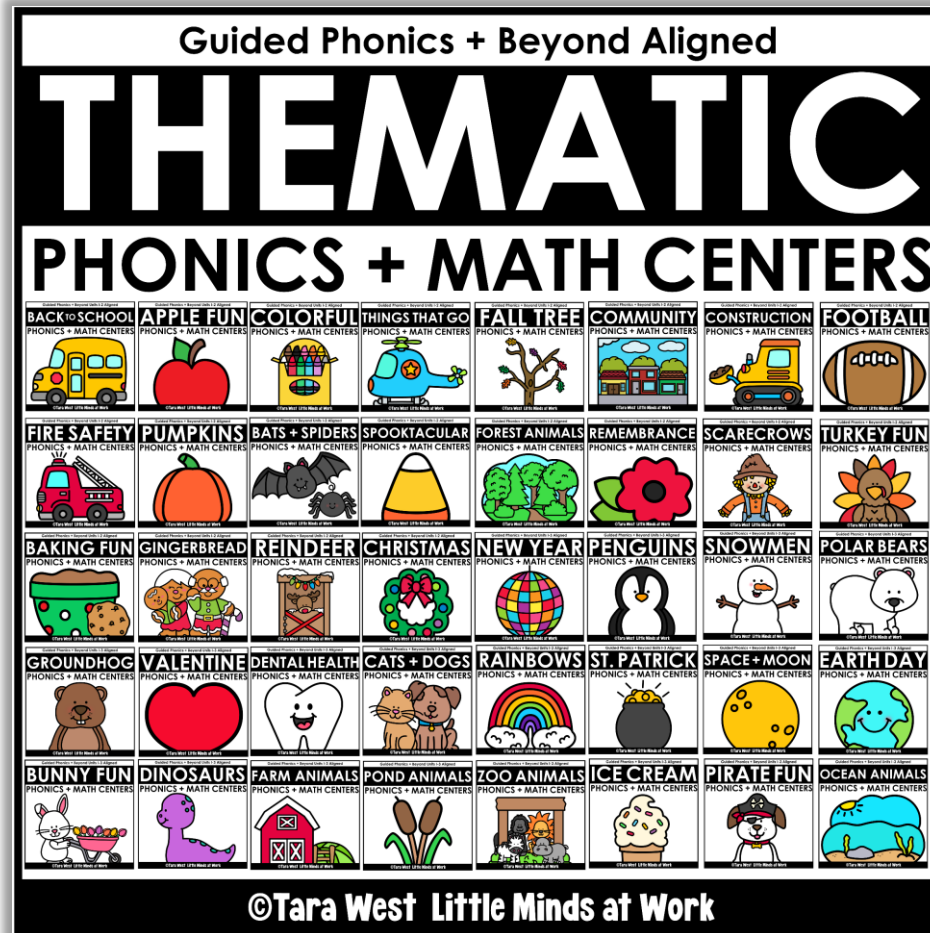
Guided Phonics + Beyond Units 1-4 Aligned

# BEE PHONICS + MATH CENTERS



©Tara West Little Minds at Work

Click to view the Thematic Phonics + Math Centers money-saving BUNDLE!



# Bees Centers

Literacy and Math Centers



The Bees phonics and math centers are designed to give students a hands-on and engaging way to practice the letters of the alphabet, beginning sounds, CVC words, digraphs, beginning blends, long vowels, numbers to 20, and fine motor. This packet offers 5 literacy centers and 5 math centers. These literacy and math centers can be used for whole-group instruction, morning work, early finishers, for your small-group reading instruction, intervention blocks, and of course as independent centers. The centers can also be printed 4 pages to 1 sheet. This will allow the centers to be used as task cards.

## Included Material:

- 5 Bees-themed literacy centers
- 5 Bees-themed math centers
- aligned "I can" cards
- corresponding response sheets



*If you have additional questions about this packet, you can reach out to me directly via email: [littlemindsatworkLLC@gmail.com](mailto:littlemindsatworkLLC@gmail.com)*

# BEE PHONICS CENTERS



Create easy task card boxes using this included Bees centers label.

# Buzzin' Sound Match



The students will match the beginning sound pictures and add the corresponding letter.

## Buzzin' Sound Match



# "I Can"



Think




Sort



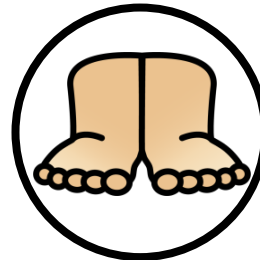


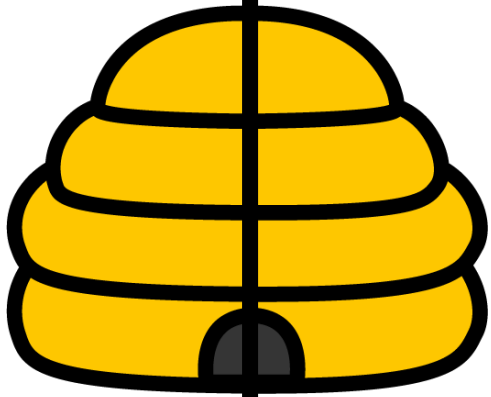


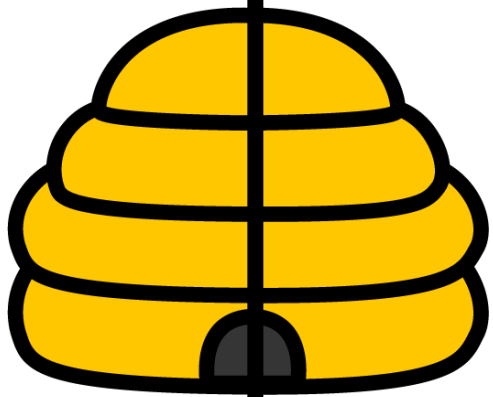


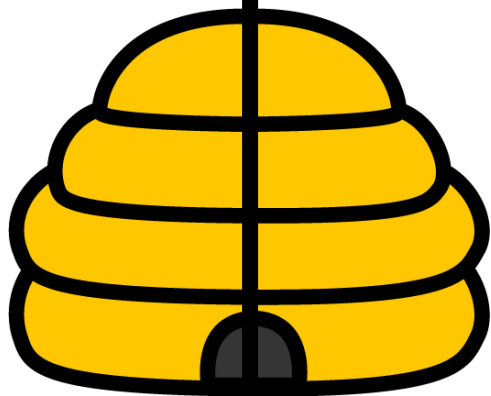


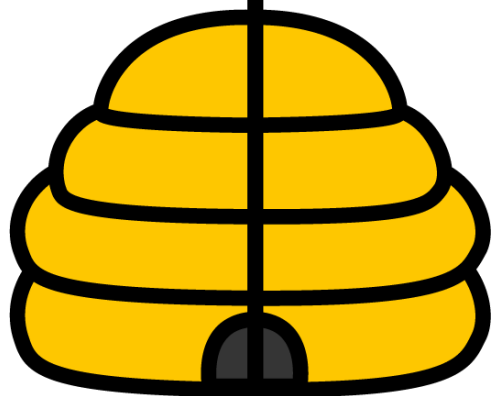
Match




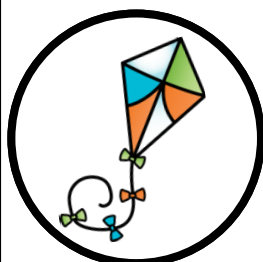
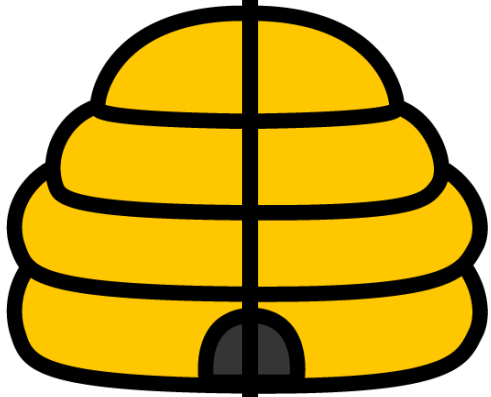


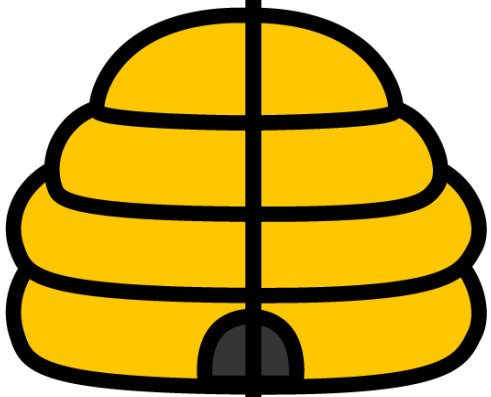

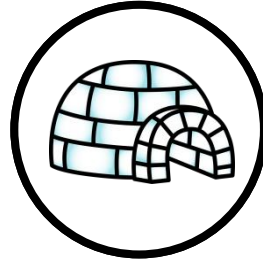


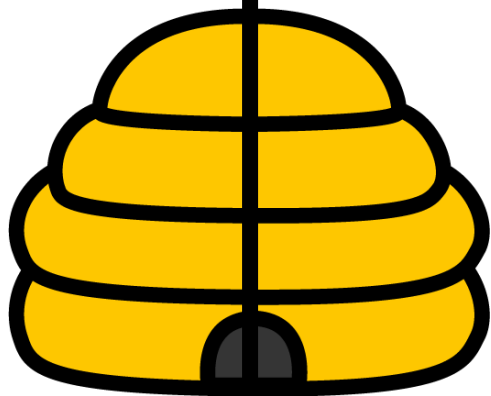
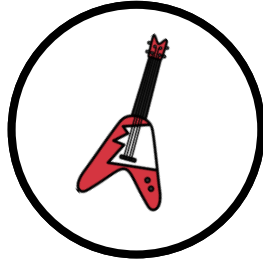
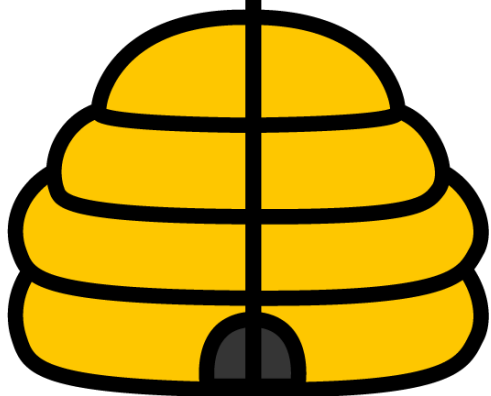




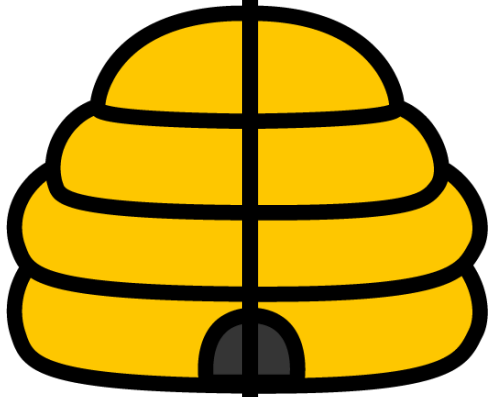

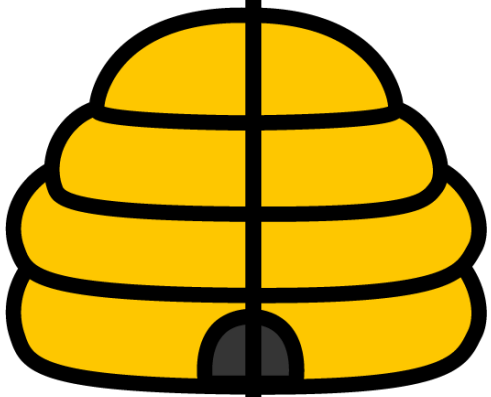





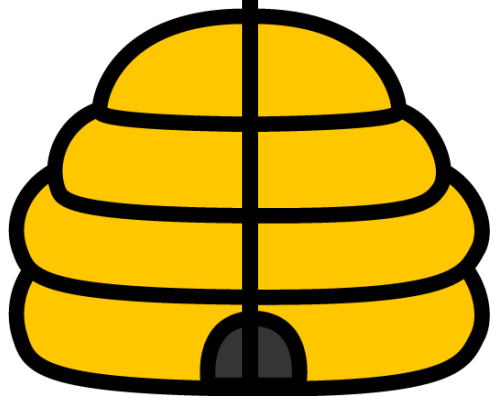

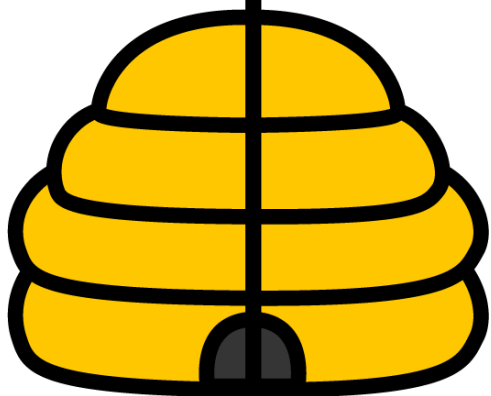
## Buzzin' Sound Match


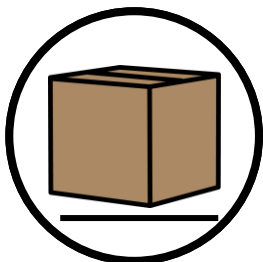

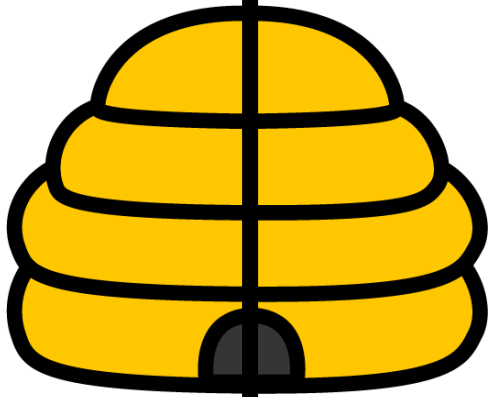
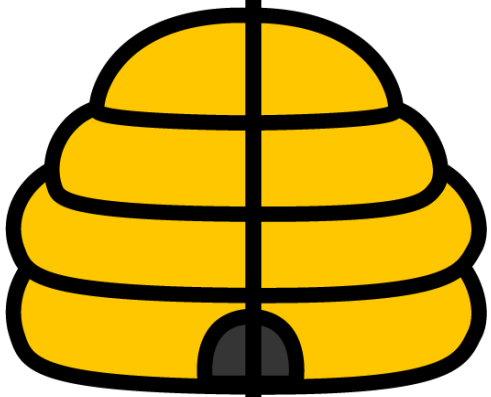




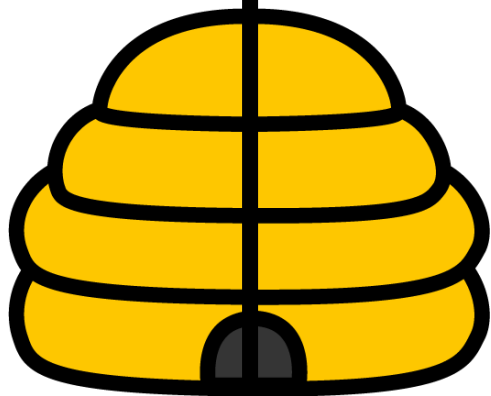

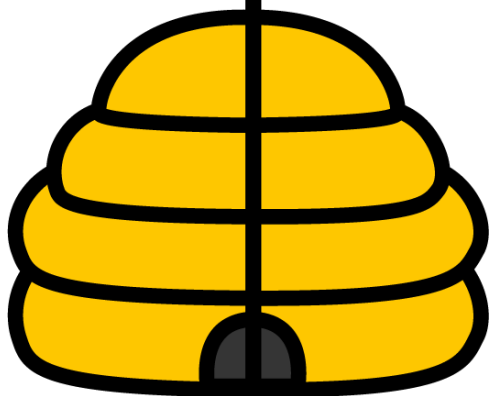


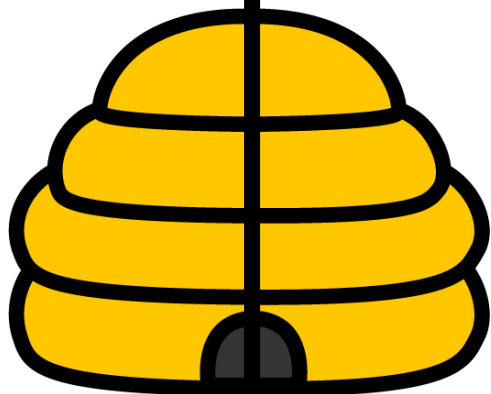
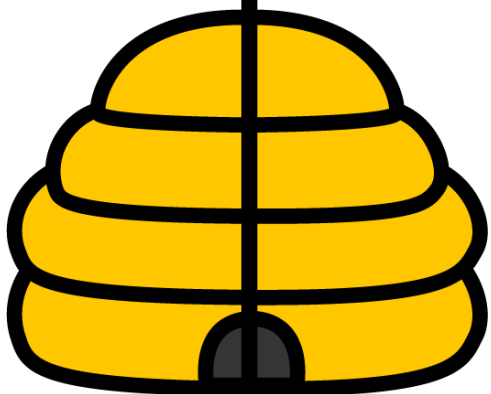
© TaraWest

















a




b




c




d




e




f




g




h




i




j




k




l




m




n




o




p




q




r




s




t




u




v




w



x



y















z

Name: \_\_\_\_\_

# Buzzin' Sound Match

Circle "thumbs up" if the pictures have the same beginning sound and "thumbs down" if they don't.


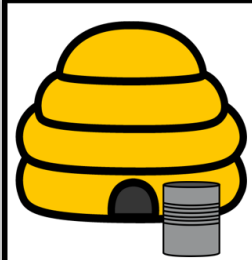


## Buzzin' Word Match


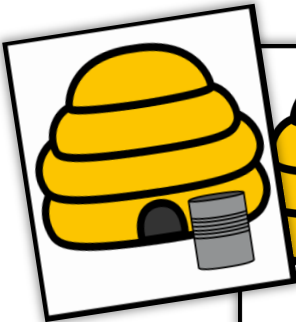
# "I Can"



Think



Sort




kid



can




Match



can






## Buzzin' Sound Match









kid




can









bit




can




kid




hog




fun




men




jam




rub




yum



fox



vet



zip

Name: \_\_\_\_\_

# Buzzin' Sound Match

Circle "thumbs up" if the picture matches the word and "thumbs down" if they don't.



kid




men



van



zap



jet



can



bit



dog




yum











tub




fun












shed




bath




chop




sick




whiz




bell




blob




grab




drum



snap



step

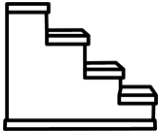


flat

Name: \_\_\_\_\_

# Buzzin' Sound Match

Circle "thumbs up" if the picture matches the word and "thumbs down" if they don't.



step



flat



pack



fell



grab



path



chip



drop




shed













blob




whiz












lake




cave




hide




dive




nose




woke




cube




tune




mice



lace



huge



wage

Name: \_\_\_\_\_

# Buzzin' Sound Match

Circle "thumbs up" if the picture matches the word and "thumbs down" if they don't.



lake



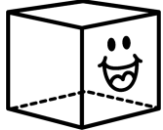
poke



huge



nice



cube




hide



rage



lace




hive



hose









tune




# Bee Buzzin' Search

Bee Buzzin' Search			
b	d	c	e
a	f	f	b
d	e	a	c
c	b	f	d
f	c	e	a
d	a	b	e



a	
b	
c	
d	
e	
f	

Students will match letters or pictures to words with the corresponding colored cube.



# Bee Buzzin' Search

## "I Can"



Think

Bee Buzzin' Search				
b	d	c	e	a
a	f	f	b	b
d	e	a	c	c
c	b	f	d	d
f	c	e	a	e
d	a	b	e	f



a	
b	
c	
d	
e	
f	



Sort

Bee Buzzin' Search				
b	d	c	e	a
a	f	f	b	b
d	e	a	c	c
c	b	f	d	d
f	c	e	a	e
d	a	b	e	f



a	
b	
c	
d	
e	
f	



Match

Bee Buzzin' Search				
b	d		e	a
	f	f		b
d	e	a	c	c
c	b		d	d
f	c		a	e
	a	b	e	f



a	
b	
c	
d	
e	
f	



# Bee Buzzin' Search

Bee Buzzin' Search				
b	d	c	e	a
a	f	f	b	b
d	e	a	c	c
c	b	f	d	d
f	c	e	a	e
d	a	b	e	f









a	
b	
c	
d	
e	
f	



# Bee Buzzin' Search

b	d	c	e
a	f	f	b
d	e	a	c
c	b	f	d
f	c	e	a
d	a	b	e









a	
b	
c	
d	
e	
f	

# Bee Buzzin' Search

i	k	h	k
l	g	j	i
h	l	k	g
g	i	l	j
j	k	i	h
l	h	g	j









g	
h	
i	
j	
k	
l	

# Bee Buzzin' Search

m	o	q	o
n	p	r	m
p	q	n	r
o	m	r	p
r	n	o	q
q	p	m	n









m	
n	
o	
p	
q	
r	

# Bee Buzzin' Search

u	s	v	t
w	v	y	s
t	y	u	v
s	w	t	y
v	u	s	w
y	t	w	u









s	
t	
u	
v	
w	
y	

# Bee Buzzin' Search

b	d	c	e
a	f	f	b
d	e	a	c
c	b	f	d
f	c	e	a
d	a	b	e









A	
B	
C	
D	
E	
F	

# Bee Buzzin' Search

i	k	h	k
l	g	j	i
h	l	k	g
g	i	l	j
j	k	i	h
l	h	g	j









G	
H	
I	
J	
K	
L	

# Bee Buzzin' Search

m	o	q	o
n	p	r	m
p	q	n	r
o	m	r	p
r	n	o	q
q	p	m	n









M	
N	
O	
P	
Q	
R	

# Bee Buzzin' Search

v	t	u	w
s	u	z	t
z	w	v	s
t	s	w	u
z	v	t	z
u	w	s	v









S	
T	
U	
V	
W	
Z	

# Bee Buzzin' Search

C	B	D	A
D	E	F	B
B	A	C	E
F	D	F	D
C	E	A	C
A	F	B	E









A	
B	
C	
D	
E	
F	

# Bee Buzzin' Search

G	I	H	J
K	L	I	G
H	J	L	K
I	G	J	H
J	K	G	L
L	H	K	I









G	
H	
I	
J	
K	
L	

# Bee Buzzin' Search

O	M	P	N
P	N	Q	O
M	Q	R	P
N	O	Q	M
P	R	M	Q
R	N	O	R









M	
N	
O	
P	
Q	
R	



# Bee Buzzin' Search

V	U	T	S
S	X	V	W
U	W	X	T
X	S	V	U
T	W	T	X
W	U	S	V





S	
T	
U	
V	
W	
X	



# Bee Buzzin' Search




# Bee Buzzin' Search




# Bee Buzzin' Search









# Bee Buzzin' Search










# Bee Buzzin' Search




sat	
dip	
nod	
pup	
fed	
ham	

# Bee Buzzin' Search



jot	
web	
rag	
hut	
six	
log	

# Bee Buzzin' Search



cash



thud



shop




neck




path




chin



# Bee Buzzin' Search



**chat**



**lock**



**thin**




**whiz**




**rash**



**duck**



# Bee Buzzin' Search



**glad**



**plum**



**crib**




**drill**





**scan**



**stop**



# Bee Buzzin' Search



trap



frog



snag




flat




twin









slip










# Bee Buzzin' Search




rake	
bone	
nice	
cute	
page	
vine	

# Bee Buzzin' Search




dice	
vase	
code	
rage	
like	
tube	

# Bee Spin and Buzz!






The students will spin the spinner to get a picture. Students will cover the matching sound/word.




# Bee Spin and Buzz!

## "I Can"

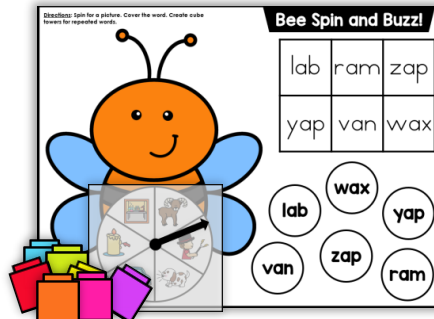
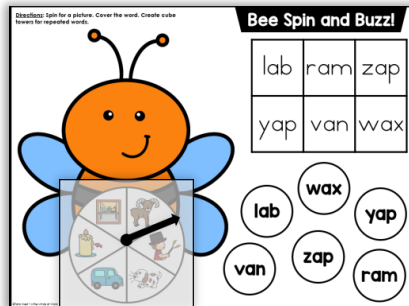



# Bee Spin and Buzz!

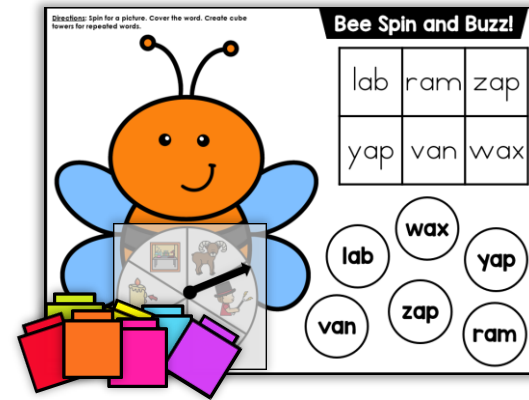


# Bee Spin and Buzz!

## "I Can"


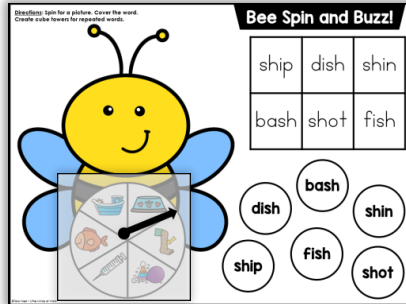
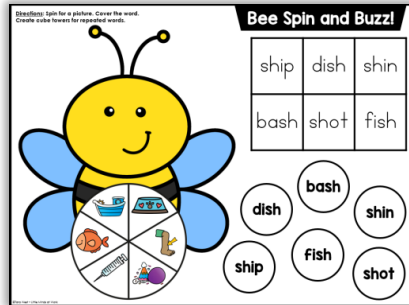


# Bee Spin and Buzz!




# Bee Spin and Buzz!

## "I Can"






# Bee Spin and Buzz!

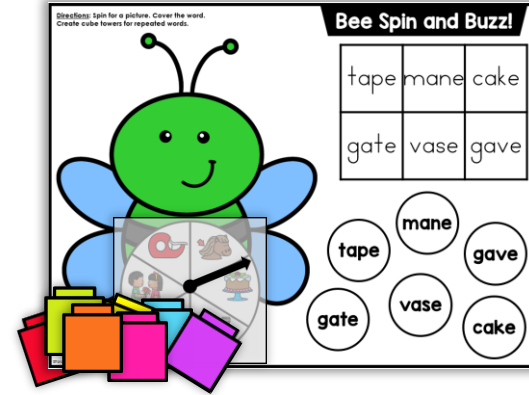


# Bee Spin and Buzz!

## "I Can"




# Bee Spin and Buzz!



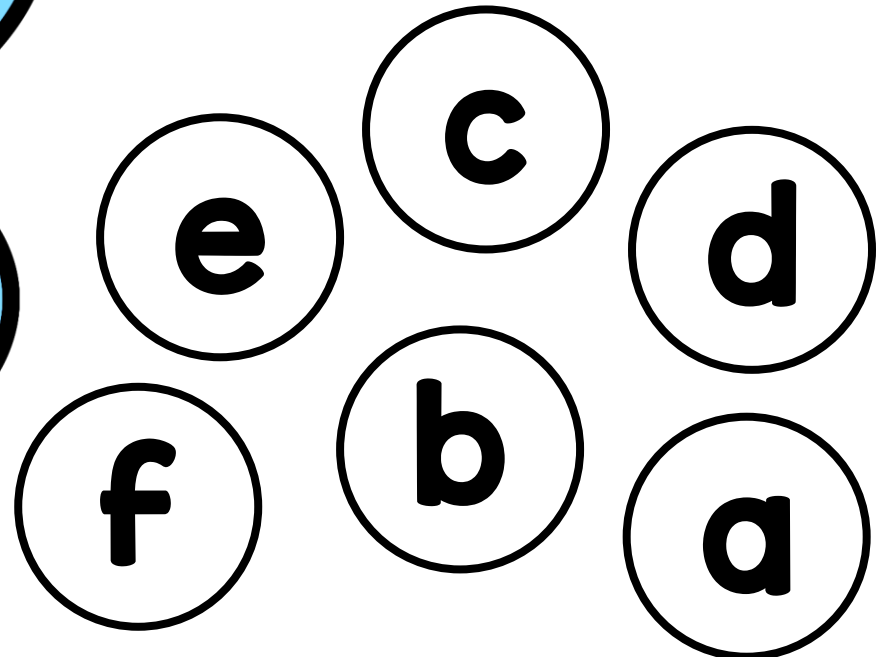
©Tara West

Directions: Spin for a picture. Cover the sound. Create cube towers for repeated sounds.

# Bee Spin and Buzz!




a	b	c
d	e	f

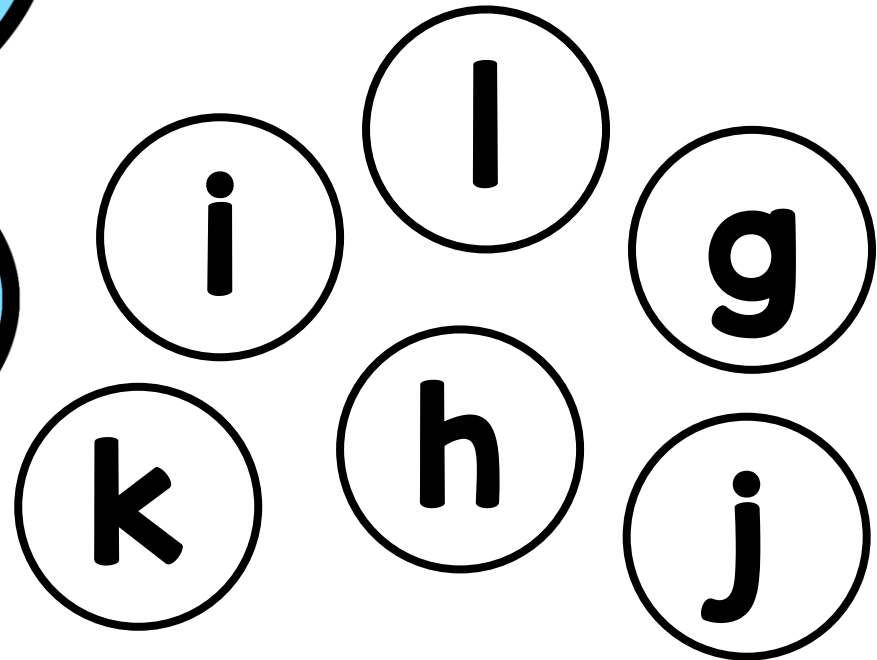


Directions: Spin for a picture. Cover the sound. Create cube towers for repeated sounds.

# Bee Spin and Buzz!




g	h	i
j	k	l

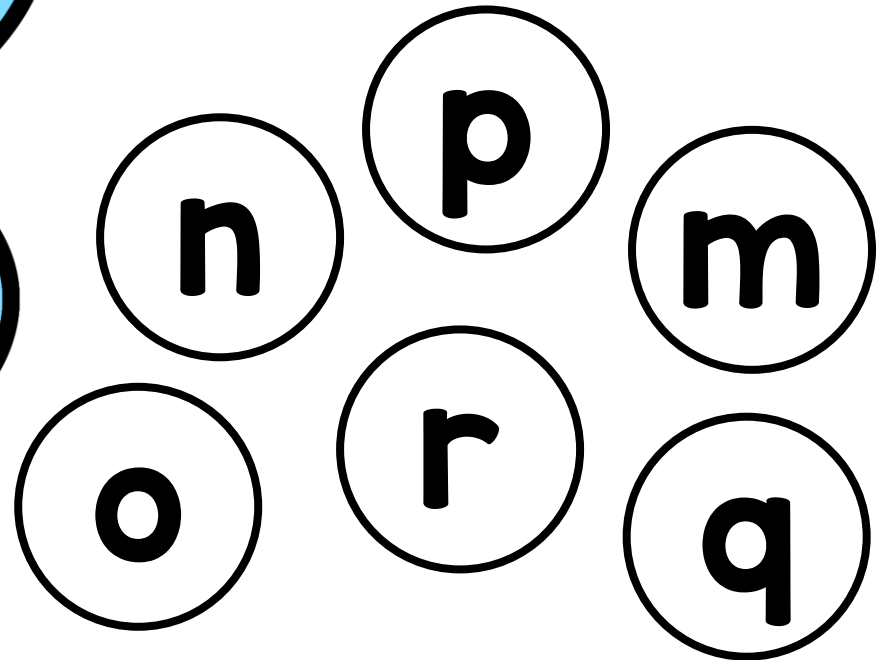


Directions: Spin for a picture. Cover the sound. Create cube towers for repeated sounds.

# Bee Spin and Buzz!




m	n	o
p	q	r

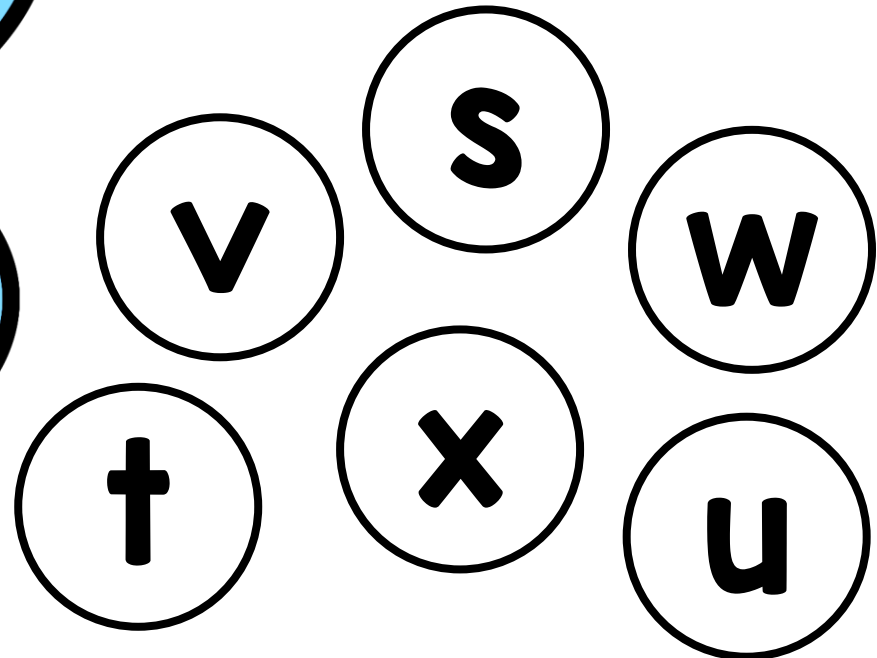


Directions: Spin for a picture. Cover the sound. Create cube towers for repeated sounds.

# Bee Spin and Buzz!




s	t	u
v	w	x

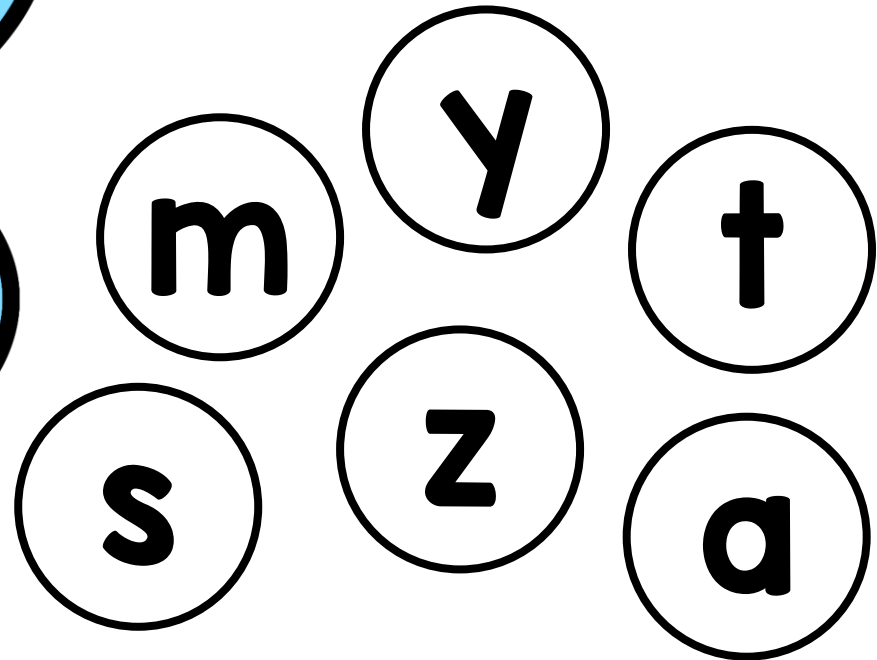


Directions: Spin for a picture. Cover the sound. Create cube towers for repeated sounds.

# Bee Spin and Buzz!









y	s	m
a	z	t



Name: \_\_\_\_\_


# Bee Spin and Buzz!

Write the beginning sound.

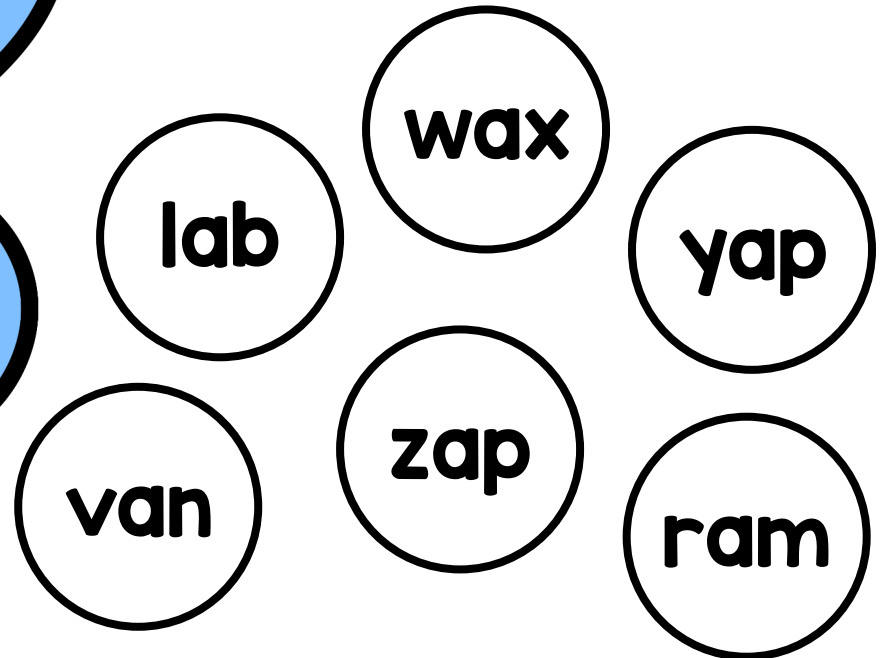


Directions: Spin for a picture. Cover the word. Create cube towers for repeated words.

# Bee Spin and Buzz!




lab	ram	zap
yap	van	wax

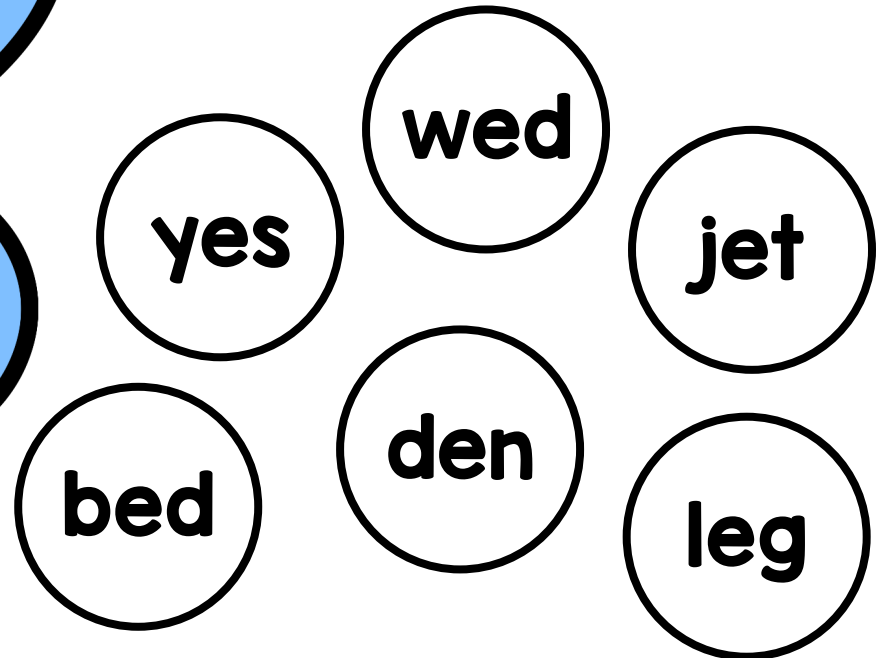


Directions: Spin for a picture. Cover the word. Create cube towers for repeated words.

# Bee Spin and Buzz!




den	jet	bed
yes	wed	leg

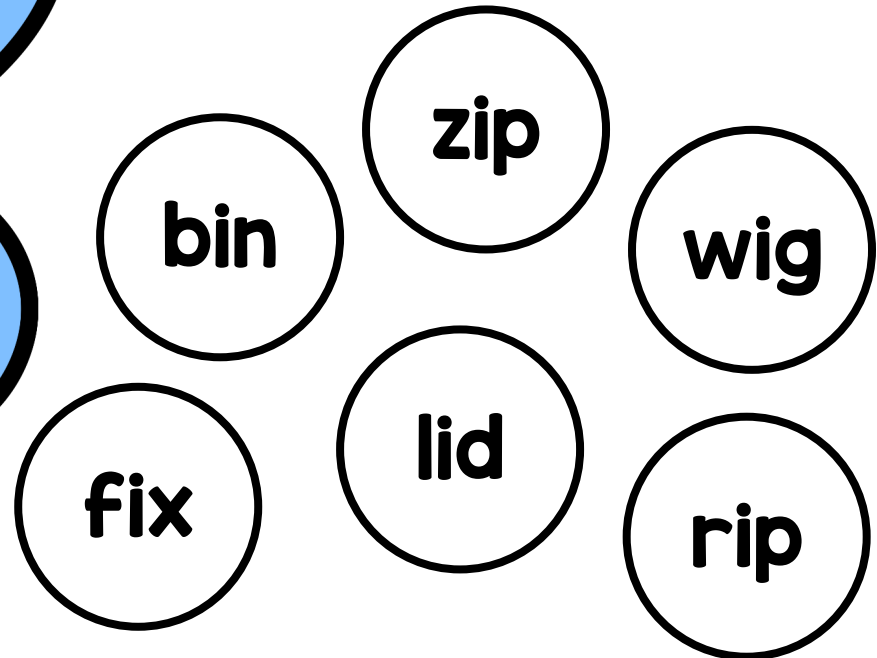


Directions: Spin for a picture. Cover the word. Create cube towers for repeated words.

# Bee Spin and Buzz!




bin	lid	wig
zip	fix	rip

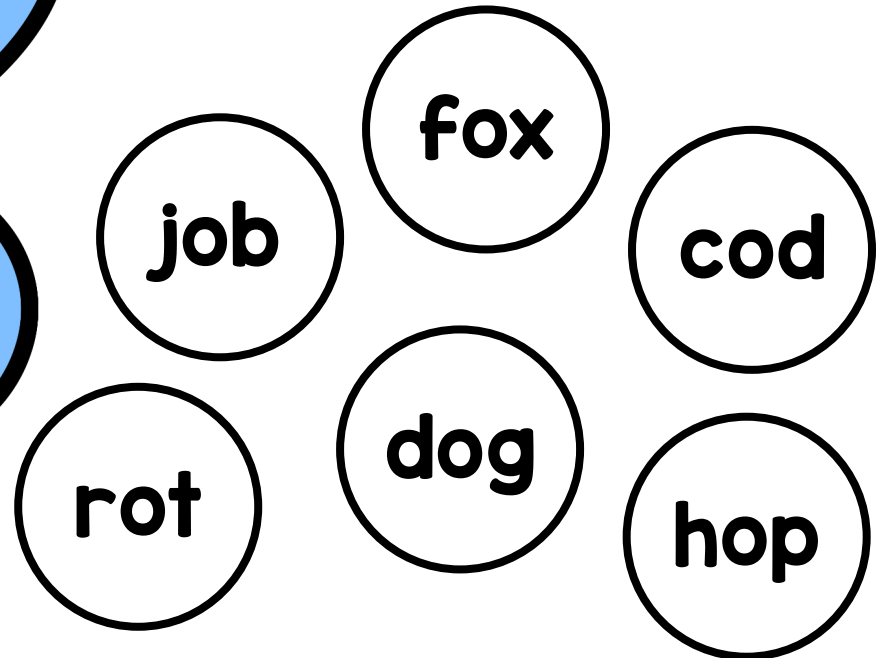


Directions: Spin for a picture. Cover the word. Create cube towers for repeated words.

# Bee Spin and Buzz!




cod	fox	job
dog	hop	rot

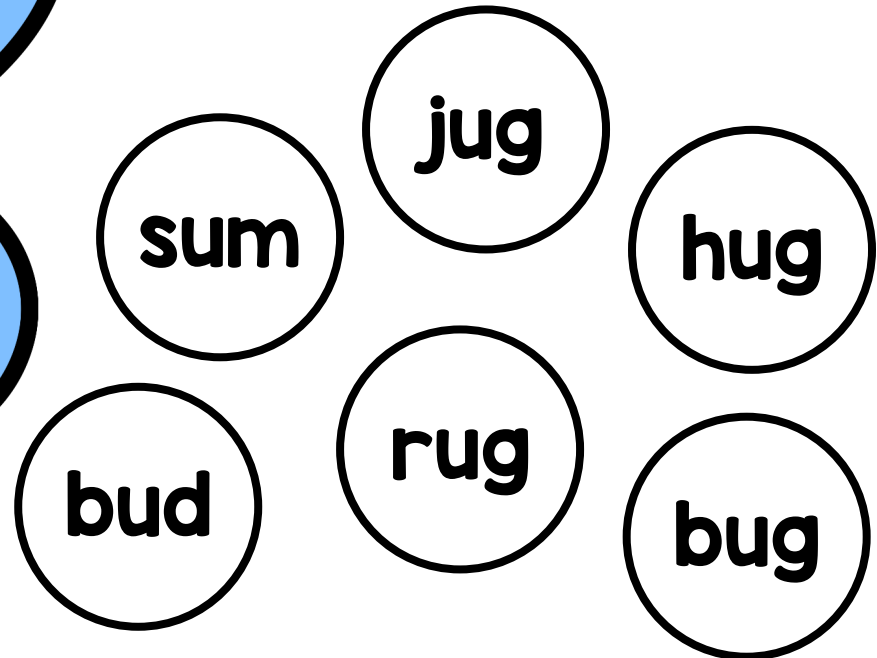


Directions: Spin for a picture. Cover the word. Create cube towers for repeated words.

# Bee Spin and Buzz!




sum	hug	rug
bud	jug	bug

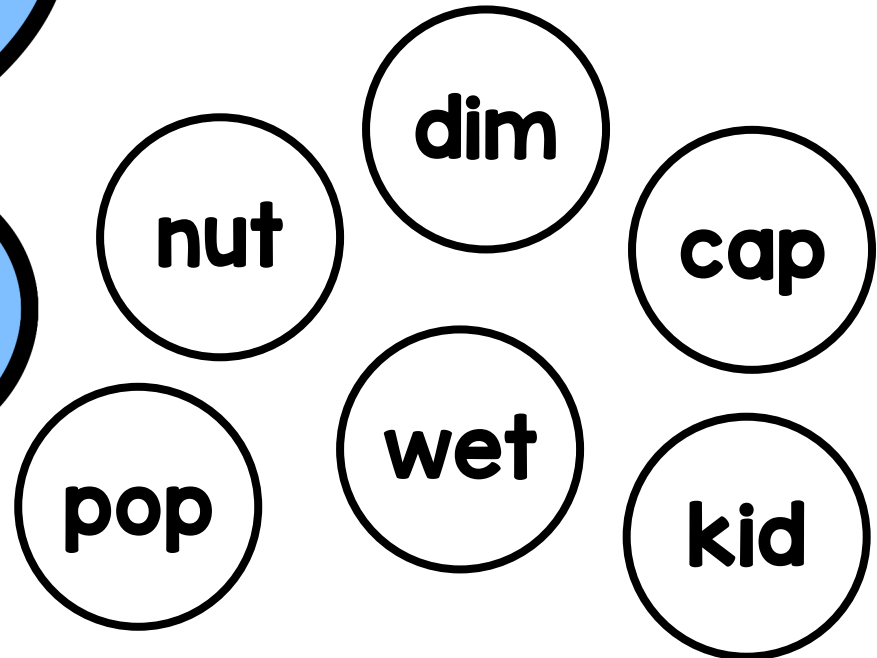


Directions: Spin for a picture. Cover the word. Create cube towers for repeated words.

# Bee Spin and Buzz!



dim	cap	wet
nut	kid	pop

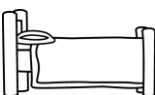




Name: \_\_\_\_\_




# Bee Spin and Buzz!

Write the matching word.

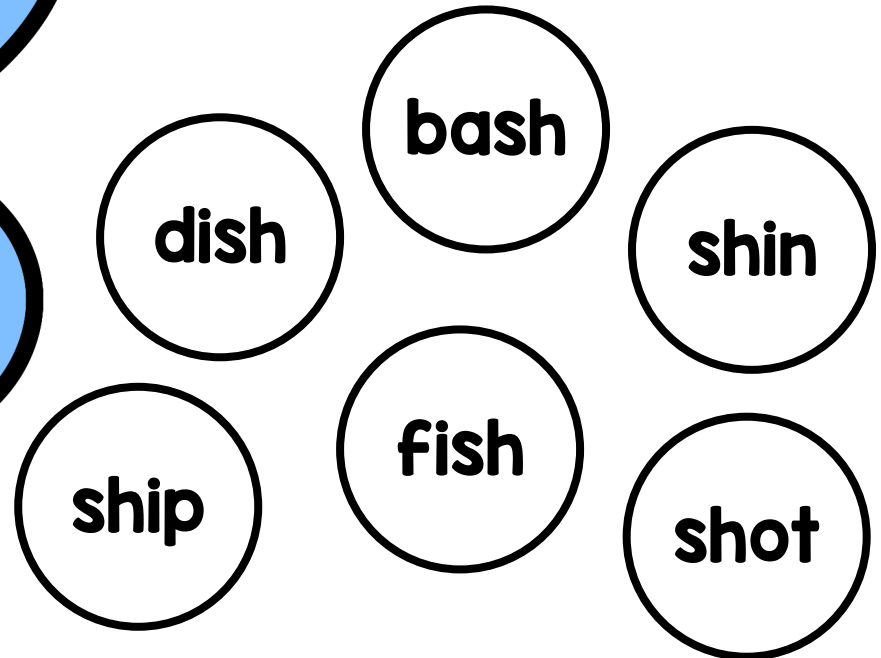


Directions: Spin for a picture. Cover the word.  
Create cube towers for repeated words.

# Bee Spin and Buzz!




ship	dish	shin
bash	shot	fish

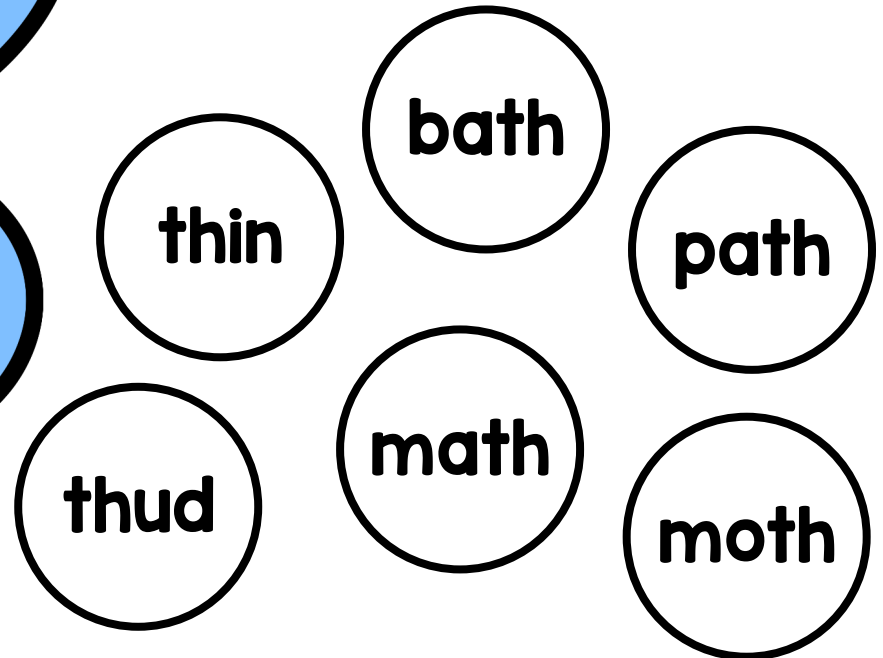


Directions: Spin for a picture. Cover the word.  
Create cube towers for repeated words.

# Bee Spin and Buzz!




bath	math	moth
thin	path	thud

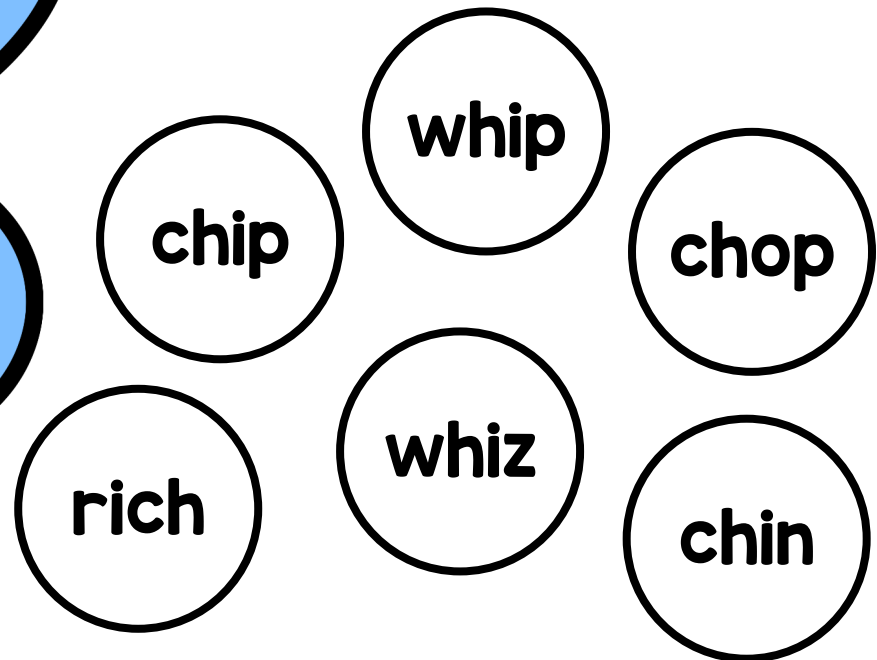


Directions: Spin for a picture. Cover the word.  
Create cube towers for repeated words.

# Bee Spin and Buzz!




whiz	chip	rich
whip	chin	chop

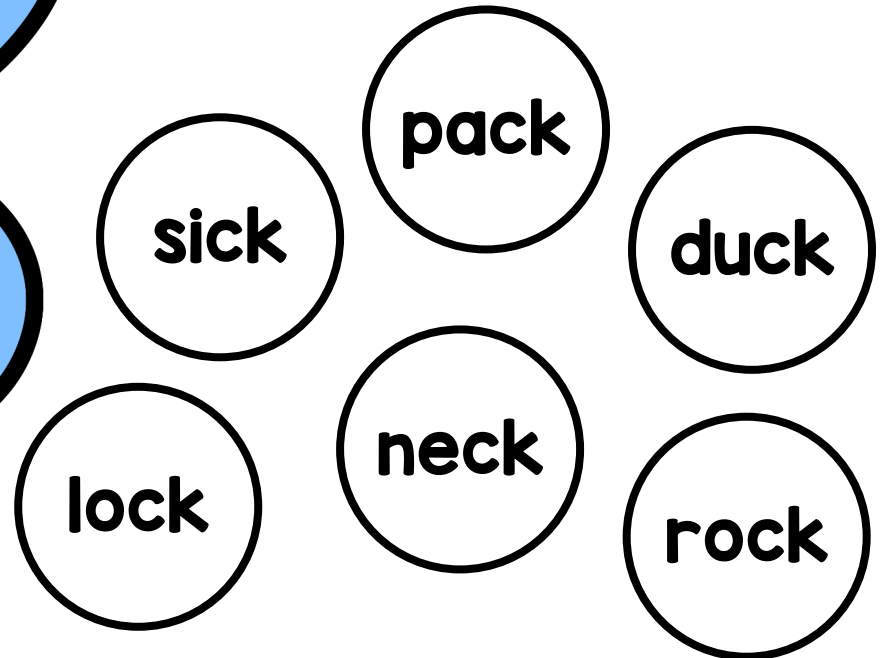


Directions: Spin for a picture. Cover the word.  
Create cube towers for repeated words.

# Bee Spin and Buzz!




lock	pack	neck
duck	rock	sick

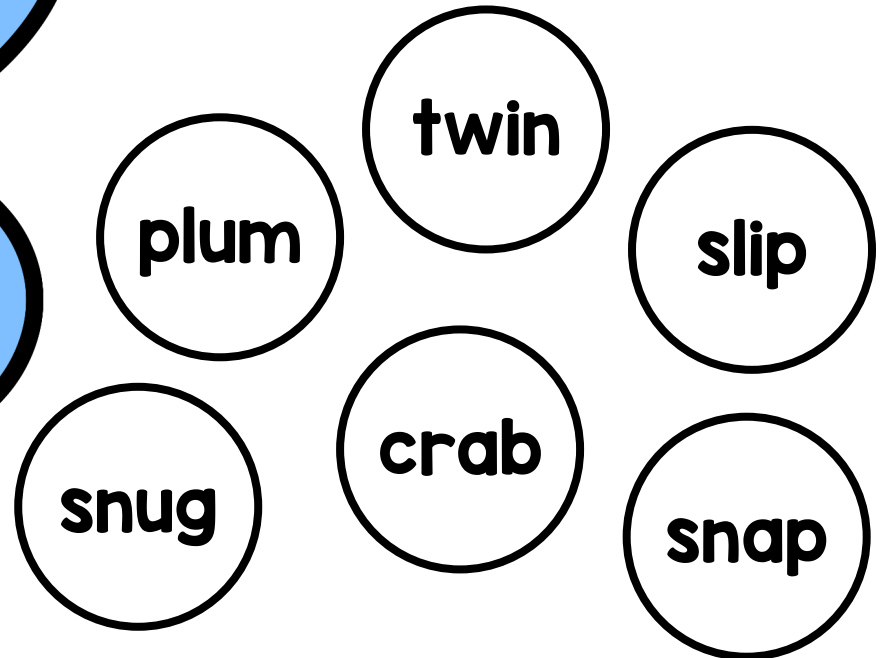


Directions: Spin for a picture. Cover the word.  
Create cube towers for repeated words.

# Bee Spin and Buzz!



snap	twin	plum
slip	crab	snug



Name: \_\_\_\_\_




# Bee Spin and Buzz!

Write the matching word.

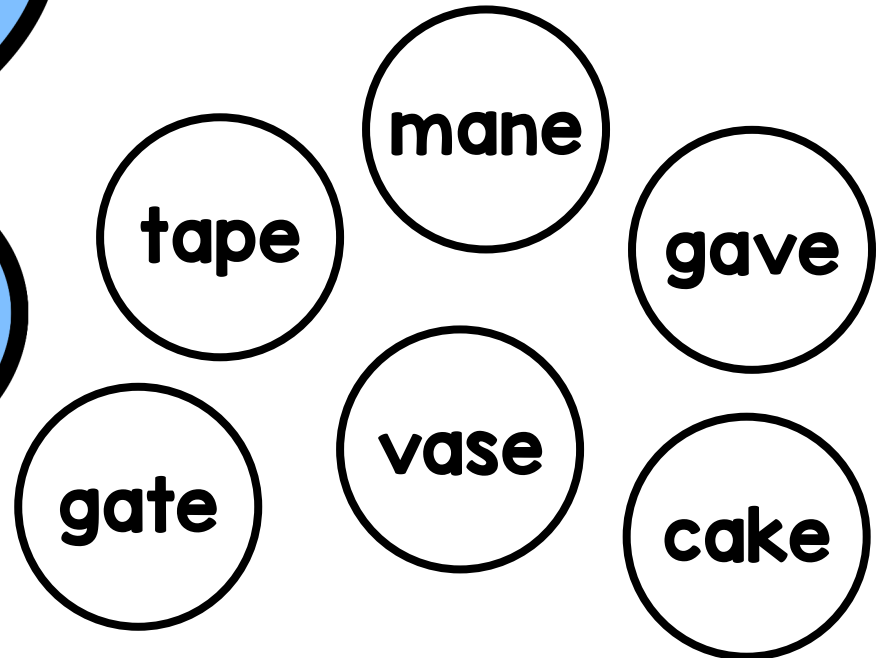


Directions: Spin for a picture. Cover the word.  
Create cube towers for repeated words.

# Bee Spin and Buzz!




tape	mane	cake
gate	vase	gave

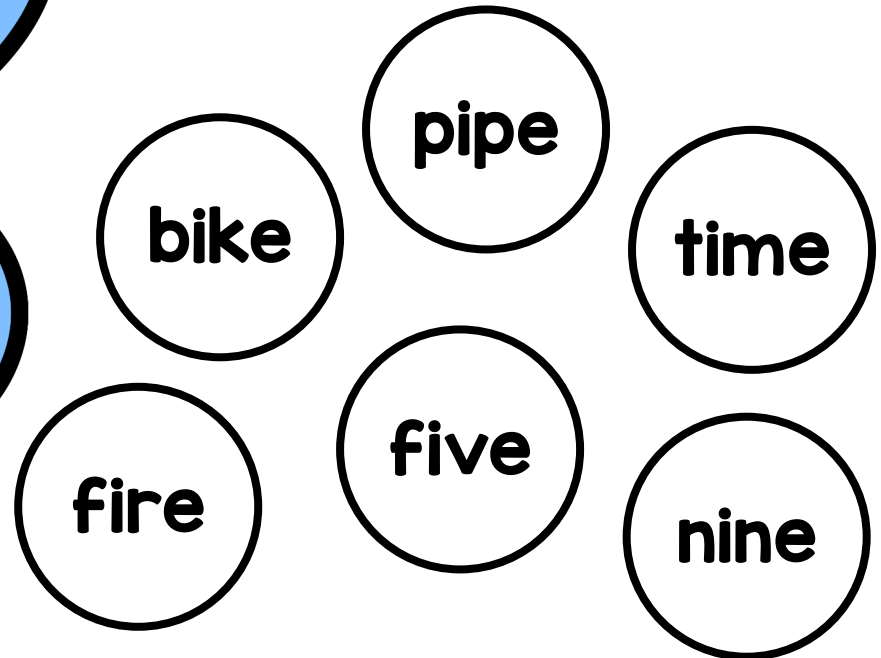


Directions: Spin for a picture. Cover the word.  
Create cube towers for repeated words.

# Bee Spin and Buzz!




five	bike	nine
pipe	time	fire

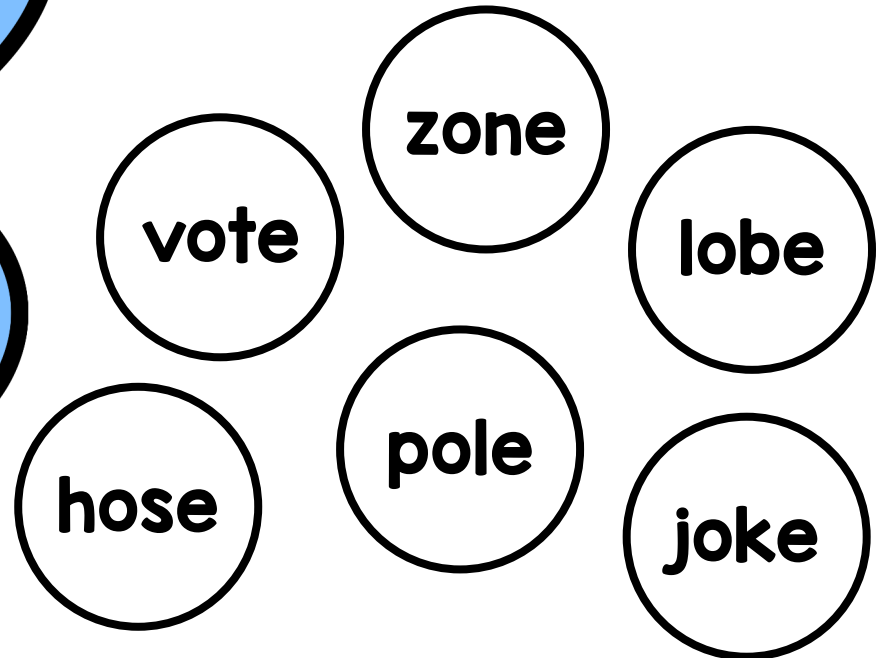


Directions: Spin for a picture. Cover the word.  
Create cube towers for repeated words.

# Bee Spin and Buzz!




hose	zone	joke
lobe	pole	vote

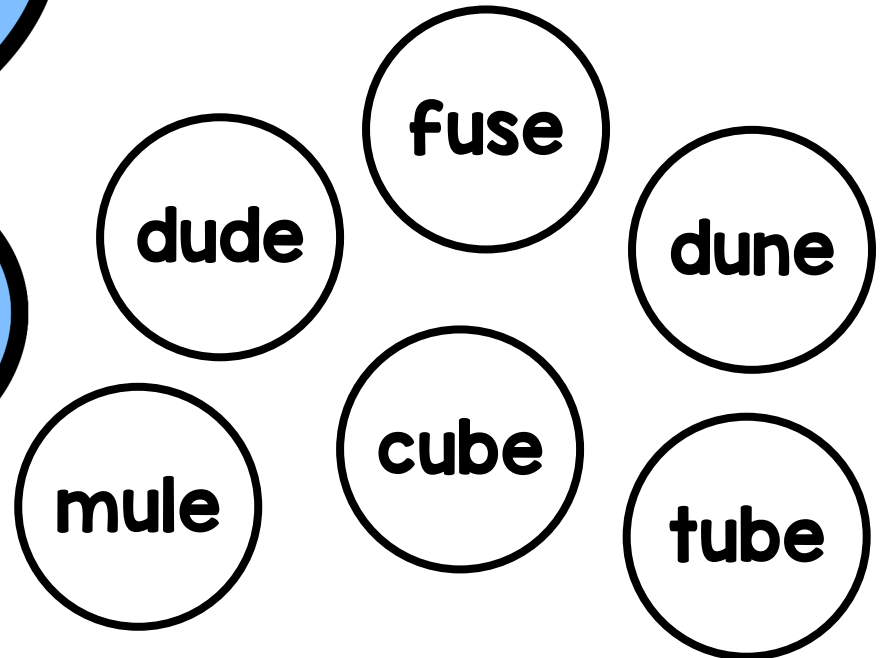


Directions: Spin for a picture. Cover the word.  
Create cube towers for repeated words.

# Bee Spin and Buzz!




cube	dude	tube
mule	dune	fuse

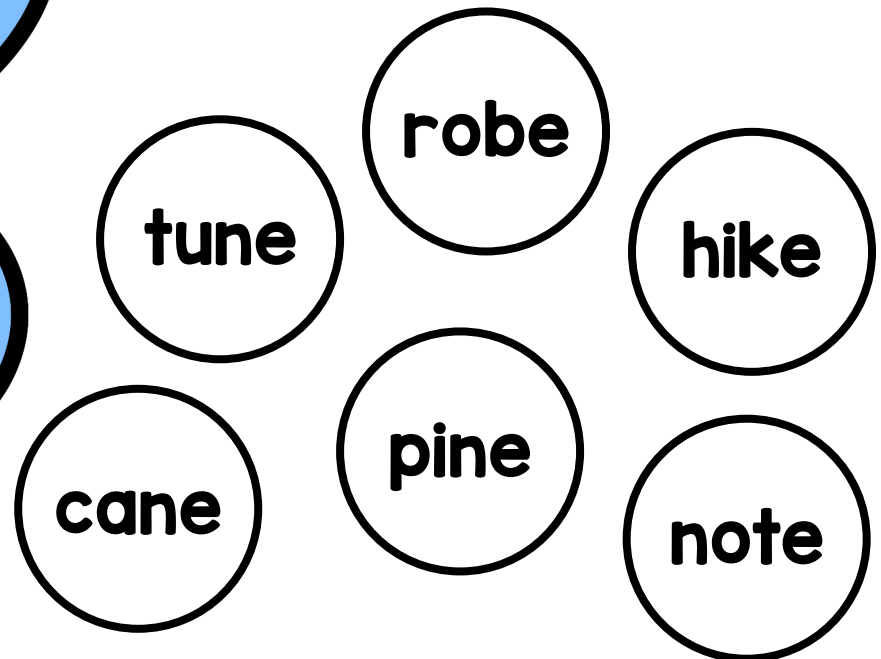


Directions: Spin for a picture. Cover the word.  
Create cube towers for repeated words.

# Bee Spin and Buzz!



cane	robe	pine
tune	hike	note





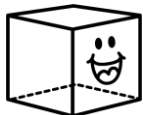


Name: \_\_\_\_\_



# Bee Spin and Buzz!


Write the matching word.



# Phonics Row of 4!



The students will spin and cover the matching picture to get 4 in a row!





# ABC Row of 4!


## "I Can"



Spin




Search




/b/



Cover



# ABC Row of 4!





©Tara West

## CVC Row of 4!

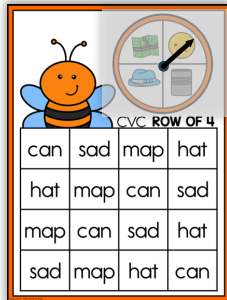
# "I Can"



Spin



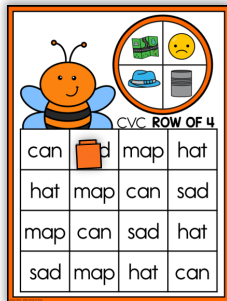
Search





sad



Cover




## CVC Row of 4!



©Tara West

# Blends, Digraphs, and Doubles Row of 4!

## "I Can"



Diagraphs ROW OF 4

fish	bath	duck	chop
bath	duck	chop	fish
fish	chop	bath	duck
duck	bath	chop	fish



Diagraphs ROW OF 4

fish	bath	duck	chop
bath	duck	chop	fish
fish	chop	bath	duck
duck	bath	chop	fish

duck

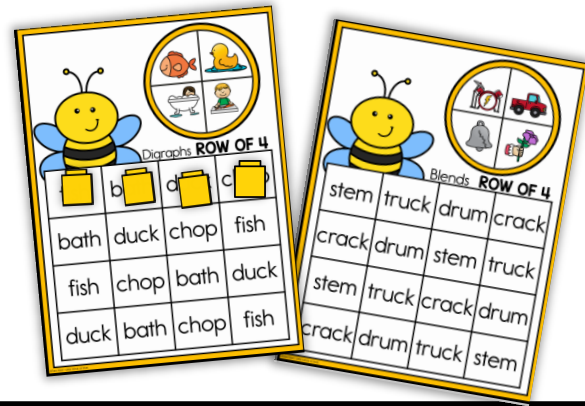


Diagraphs ROW OF 4

fish	bath	duck	chop
bath	duck	chop	fish
fish	chop	bath	duck
duck	bath	chop	fish



# Blends, Digraphs, and Doubles Row of 4!




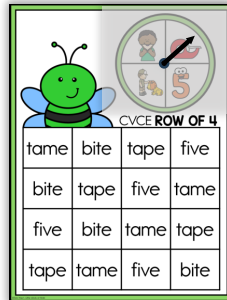
©Tara West

# CVCE Row of 4!

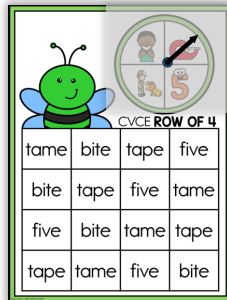
## "I Can"



**Spin**



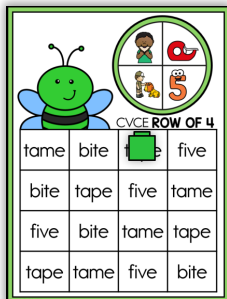
**Search**



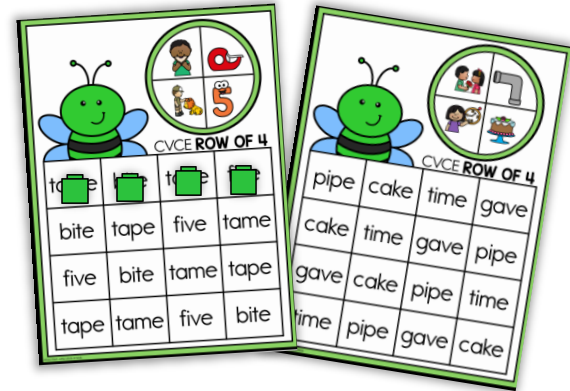
**tape**





**Cover**



# CVCE Row of 4!





©Tara West



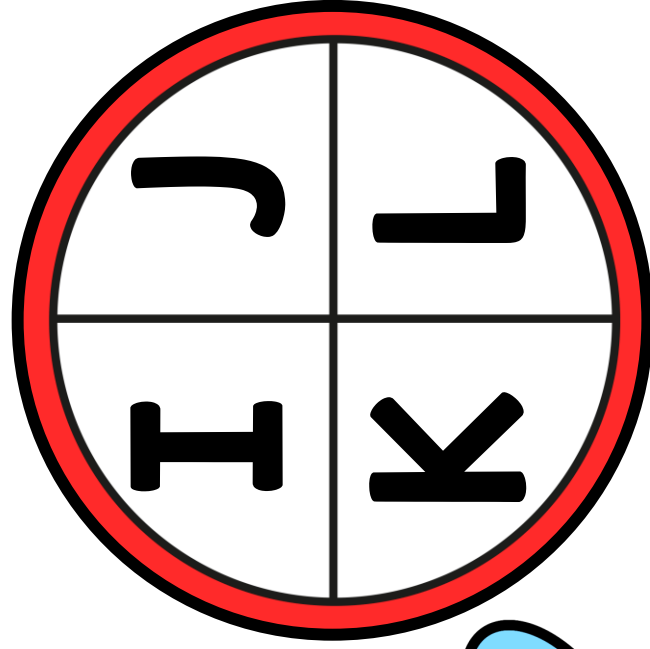

ABCs ROW OF 4

d	c	b	a
d	a	c	b
d	c	a	b
a	b	d	c





ABCs ROW OF 4

e	h	f	g
f	g	e	h
h	e	g	f
g	f	h	e



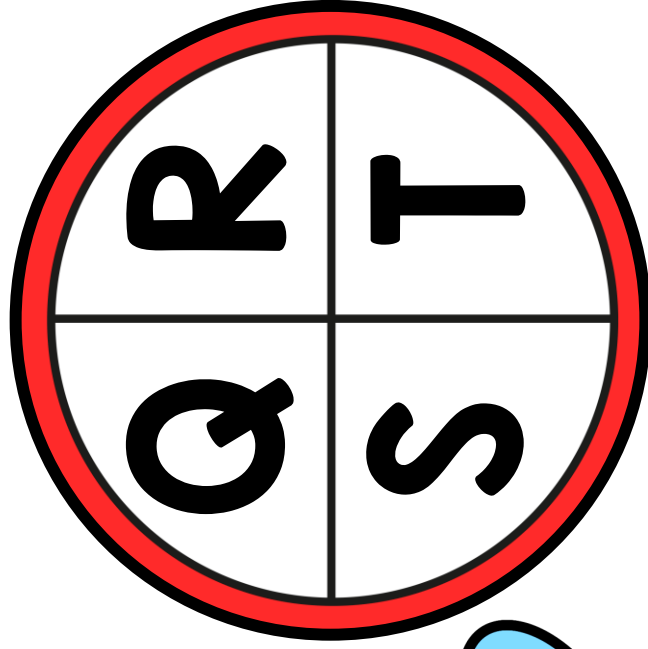

# ABCs ROW OF 4

i	j	k	i
k	i	j	k
i	i	j	i
j	k	i	j



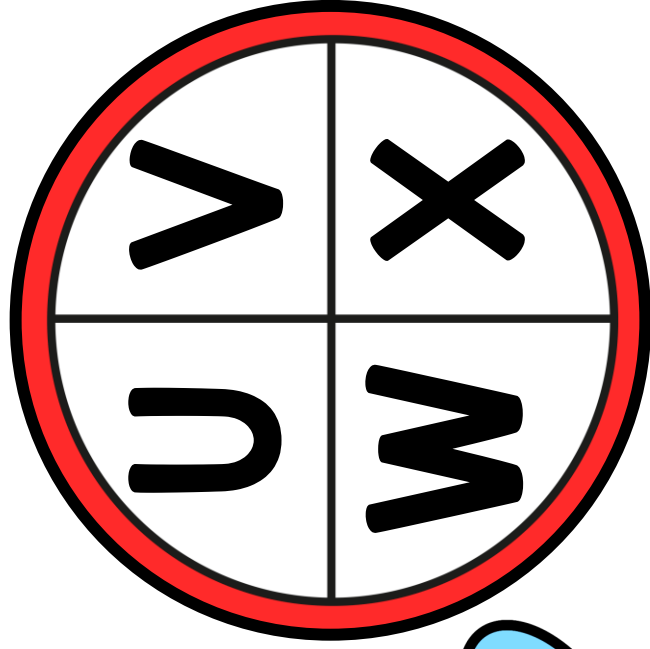

ABCs ROW OF 4

n	p	o	m
p	n	m	o
m	o	p	n
o	m	n	p



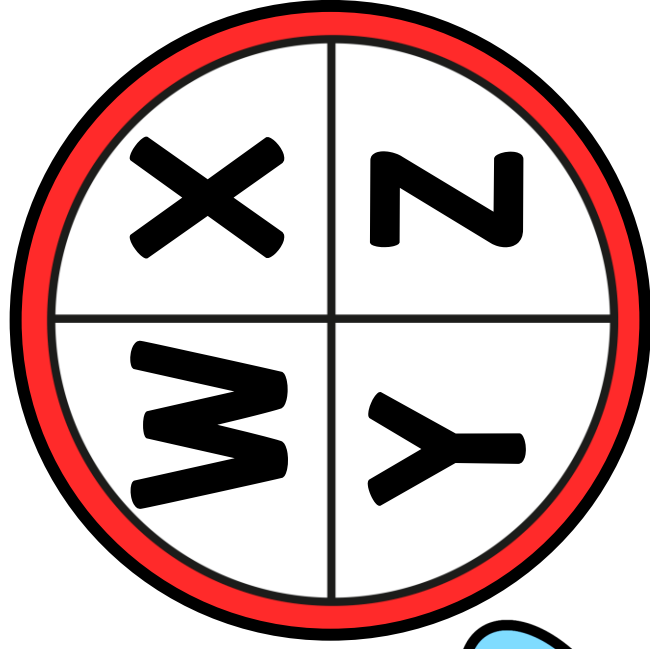

ABCs ROW OF 4

r	q	t	s
q	s	r	t
t	r	q	s
s	t	r	q



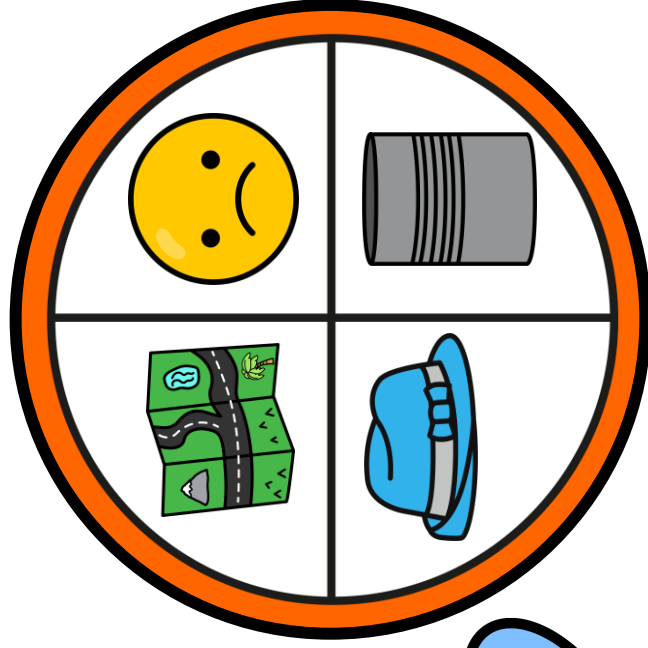

ABCs ROW OF 4

x	v	w	u
u	w	v	w
w	x	u	v
v	w	x	u





ABCs ROW OF 4

Z	X	W	X
Y	Z	X	W
W	Y	Z	Y
Y	W	W	X





CVC ROW OF 4

can	sad	map	hat
hat	map	can	sad
map	can	sad	hat
sad	map	hat	can





# CVC ROW OF 4

jet	pet	vet	hen
pet	jet	hen	vet
jet	hen	vet	pet
hen	pet	jet	vet





CVC ROW OF 4

fin	win	sip	kid
win	kid	fin	sip
kid	win	sip	fin
sip	kid	win	fin





CVC ROW OF 4

fox	log	dog	box
box	fox	log	dog
box	log	dog	fox
log	dog	fox	box





# CVC ROW OF 4

nut	bus	sun	cut
sun	nut	bus	cut
cut	bus	sun	nut
sun	cut	nut	bus



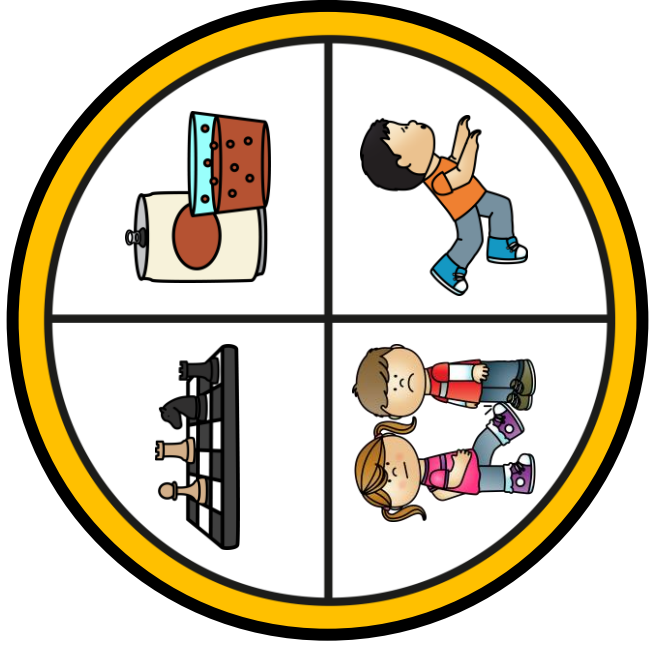

Diagrams **ROW OF 4**

fish	bath	duck	chop
bath	duck	chop	fish
fish	chop	bath	duck
duck	bath	chop	fish





Diagrams **ROW OF 4**

shop	path	rock	chip
rock	chip	path	shop
path	shop	chip	rock
chip	shop	rock	path



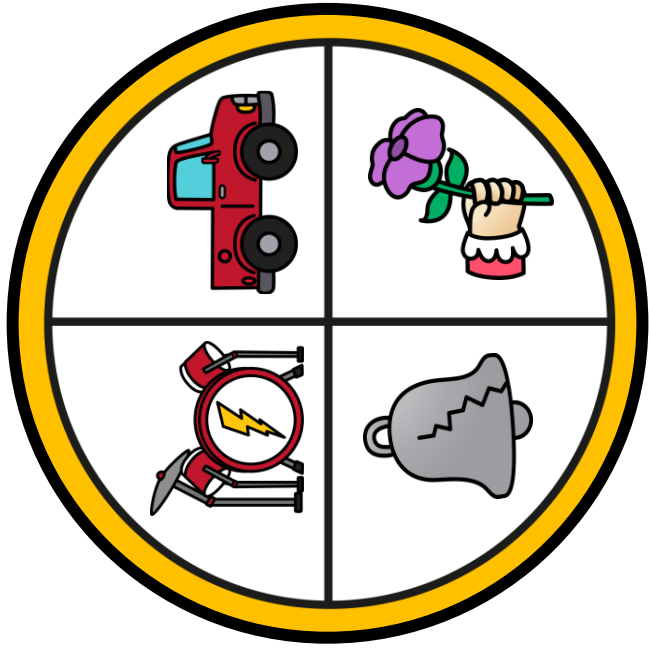

Doubles **ROW OF 4**

tiff	fizz	chess	fell
chess	fell	tiff	fizz
fizz	tiff	chess	fell
fell	chess	fizz	tiff



Blends **ROW OF 4**

plum	sled	flat	block
flat	block	sled	plum
sled	plum	block	flat
flat	block	plum	sled



Blends **ROW OF 4**

grab

truck

drum

crack

crack

drum

grab

truck

grab

truck

crack


drum

crack


drum

truck

grab



Blends **ROW OF 4**



snack

swim

stop

skip

swim

snack

skip

stop

skip

stop

snack



swim

stop

snack



swim

skip





## CVCE ROW OF 4

tame	bite	tape	five
bite	tape	five	tame
five	bite	tame	tape
tape	tame	five	bite





## CVCE ROW OF 4

pipe	cake	time	gave
cake	time	gave	pipe
gave	cake	pipe	time
time	pipe	gave	cake




## CVCE ROW OF 4

hide	fire	joke	dive
joke	dive	hide	fire
fire	hide	dive	joke
dive	joke	fire	hide





## CVCE ROW OF 4

cute	vote	mule	robe
vote	robe	cute	mule
mule	cute	robe	vote
robe	mule	vote	cute



## CVCE ROW OF 4


rode	lime	mute	cape
cape	mute	rode	lime
lime	rode	cape	mute
mute	cape	lime	rode




## CVCE ROW OF 4

page	dice	cage	mice
cage	mice	page	dice
dice	page	mice	cage
mice	cage	dice	page

# Buzzin' Bee Write the Room









The students will read the letter or word and  
"check" the matching picture.

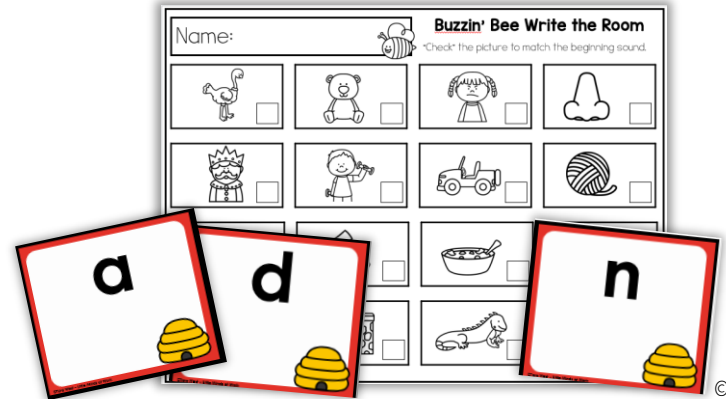


# Buzzin' Bee Write the Room

## "I Can"



# Buzzin' Bee Write the Room





# Buzzin' Bee Write the Room

## "I Can"



# Buzzin' Bee Write the Room






# Buzzin' Bee Write the Room


## "I Can"



# Buzzin' Bee Write the Room




a




©Tara West - Little Minds at Work

b




©Tara West - Little Minds at Work

d




©Tara West - Little Minds at Work

e




©Tara West - Little Minds at Work

g




©Tara West - Little Minds at Work

i




©Tara West - Little Minds at Work

j




©Tara West - Little Minds at Work

k




©Tara West - Little Minds at Work

n




©Tara West - Little Minds at Work

o




©Tara West - Little Minds at Work

p




©Tara West - Little Minds at Work

s




©Tara West - Little Minds at Work

t




©Tara West - Little Minds at Work

u




©Tara West - Little Minds at Work

w




©Tara West - Little Minds at Work

y





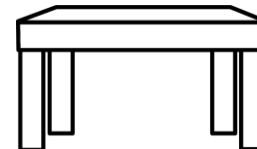




©Tara West - Little Minds at Work

Name: \_\_\_\_\_




# Buzzin' Bee Write the Room

"Check" the picture to match the beginning sound.


☐☐☐☐☐☐☐☐☐☐☐☐☐☐☐☐

fan




©Tara West - Little Minds at Work

ram




©Tara West - Little Minds at Work

bat




©Tara West - Little Minds at Work

pit




©Tara West - Little Minds at Work

wig




©Tara West - Little Minds at Work

fin




©Tara West - Little Minds at Work

pod




©Tara West - Little Minds at Work

rot




©Tara West - Little Minds at Work

dog




©Tara West - Little Minds at Work

hut




©Tara West - Little Minds at Work

rug




©Tara West - Little Minds at Work

pup




©Tara West - Little Minds at Work

leg




©Tara West - Little Minds at Work

den




©Tara West - Little Minds at Work

jet




©Tara West - Little Minds at Work

pen









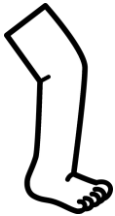

©Tara West - Little Minds at Work

Name: \_\_\_\_\_




# Buzzin' Bee Write the Room

"Check" the picture to match the word.


☐☐☐☐☐☐☐☐☐☐☐☐☐☐☐☐

cash




©Tara West - Little Minds at Work

shop




©Tara West - Little Minds at Work

shut




©Tara West - Little Minds at Work

thin




©Tara West - Little Minds at Work

bath




©Tara West - Little Minds at Work

thick




©Tara West - Little Minds at Work

# lock




©Tara West - Little Minds at Work

# neck




©Tara West - Little Minds at Work

# rock




©Tara West - Little Minds at Work

# chop




©Tara West - Little Minds at Work

# chin




©Tara West - Little Minds at Work

# check




©Tara West - Little Minds at Work

# whiz




©Tara West - Little Minds at Work

# whip




©Tara West - Little Minds at Work

# whack




©Tara West - Little Minds at Work

# rich




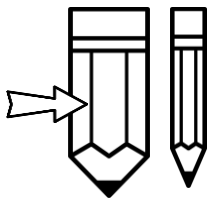
©Tara West - Little Minds at Work

Name: \_\_\_\_\_




# Buzzin' Bee Write the Room

"Check" the picture to match the word.




# flush




©Tara West - Little Minds at Work

# blob




©Tara West - Little Minds at Work

# click




©Tara West - Little Minds at Work

# glass




©Tara West - Little Minds at Work

# plum




©Tara West - Little Minds at Work

# crib




©Tara West - Little Minds at Work

# brick




©Tara West - Little Minds at Work

# grass




©Tara West - Little Minds at Work

# frog




©Tara West - Little Minds at Work

# trip




©Tara West - Little Minds at Work

# drill




©Tara West - Little Minds at Work

# snap




©Tara West - Little Minds at Work

# step




©Tara West - Little Minds at Work

# swim




©Tara West - Little Minds at Work

# spin




©Tara West - Little Minds at Work

# twin






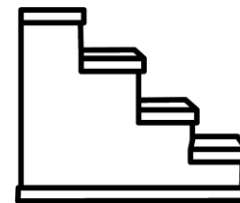

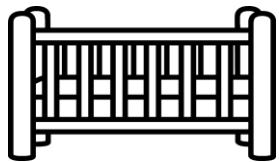
©Tara West - Little Minds at Work

Name: \_\_\_\_\_

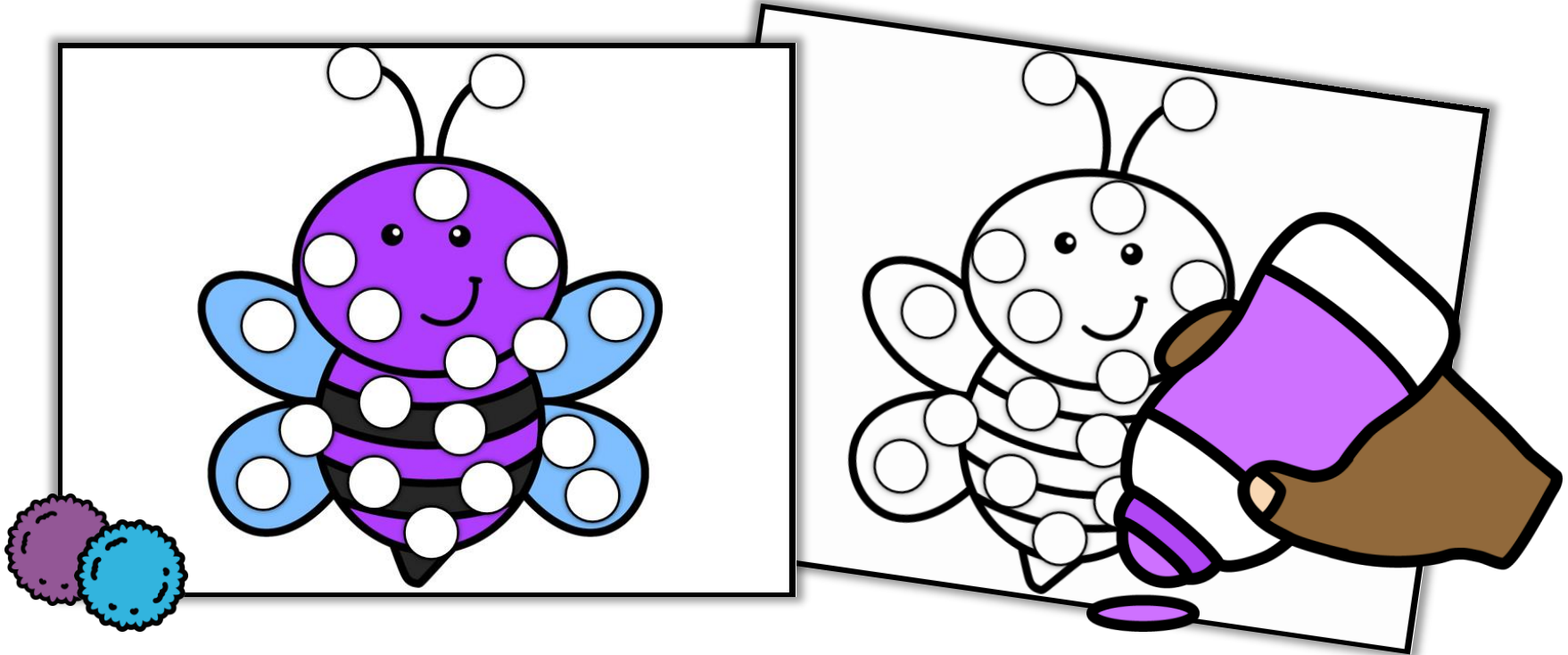


# Buzzin' Bee Write the Room

"Check" the picture to match the word.



# Hands-On Fine Motor




The students will practice fine motor skills by placing pompoms on the circles. For the black-and-white version, they can use bingo daubers.

## Hands-On Fine Motor


# "I Can"



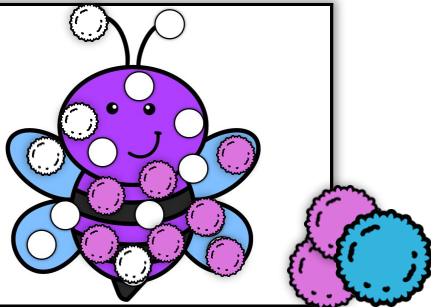
Think




Sort





Cover





## Hands-On Fine Motor









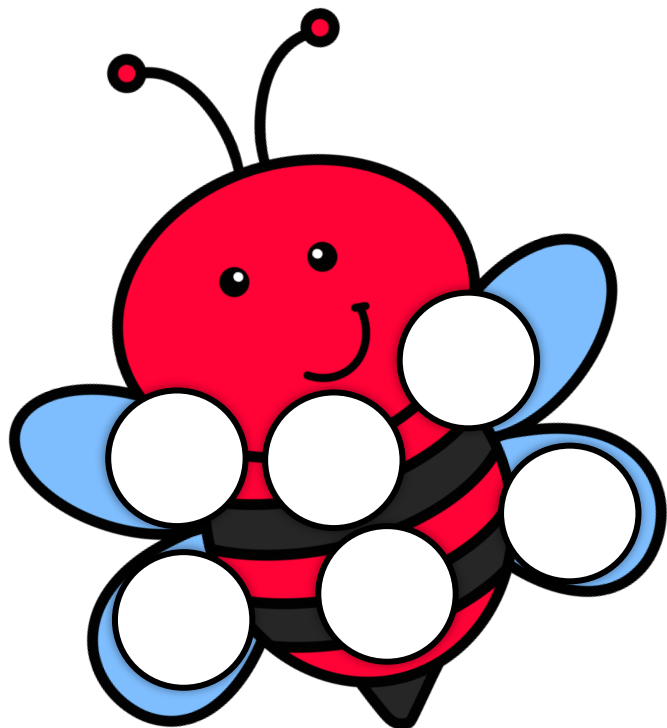
























# Bee Counting Clip It



The students will count the objects  
and clip the number that matches.

# Bee Counting Clip It

## "I Can"



Think




5

7

6



Count



5

7

6



Clip




5


7

6



# Bee Counting Clip It






3

1


2



2

3


1



4

2


3



5

3


4



6

5


4



5

7


6



7

5


6



7

8


6



9

10

8




8

9

10

10 and




11

12

13

10 and




13

11

12

10 and




12

13

14

10 and




14

15

13

10 and




16

15

14

10 and




15

17

16

10 and




18

17

16

10 and




17

19

18

10 and




19

20

18


10 and



18

19


20



○	○	○	○	

○				


○	○			



○	○			

○	○	○		


○				



○	○	○	○	

○	○			


○	○	○		



○	○	○	○	○

○	○	○		


○	○	○	○	



○	○	○	○	○
○				

○	○	○	○	○


○	○	○	○	



○	○	○	○	○

○	○	○	○	○
○	○			


○	○	○	○	○
○				



○	○	○	○	○
○	○			

○	○	○	○	○


○	○	○	○	○
○	○	○		



○	○	○	○	○
○	○			

○	○	○	○	○
○	○	○		


○	○	○	○	○
○				



○	○	○	○	○
○	○	○	○	

○	○	○	○	○
○	○	○	○	○

○	○	○	○	○
○	○	○		



○	○	○	○	○
○	○	○		

○	○	○	○	○
○	○	○	○	

○	○	○	○	○
○	○	○	○	○


Name: \_\_\_\_\_

# Bee Counting Clip It


Match the number to the correct amount.




3 ●




4 ●





1 ●




5 ●




2 ●




9 ●




8 ●




6 ●



10 ●



7 ●




Name: \_\_\_\_\_




# Bee Counting Clip It

Match the number to the correct amount.


13 ●




14 ●





11 ●




15 ●




12 ●




19 ●




18 ●




16 ●





20 ●



17 ●



# Bee Number Mats




The students will practice the numbers  
by building each with dough.

# Bee Number Mats


## "I Can"




Think



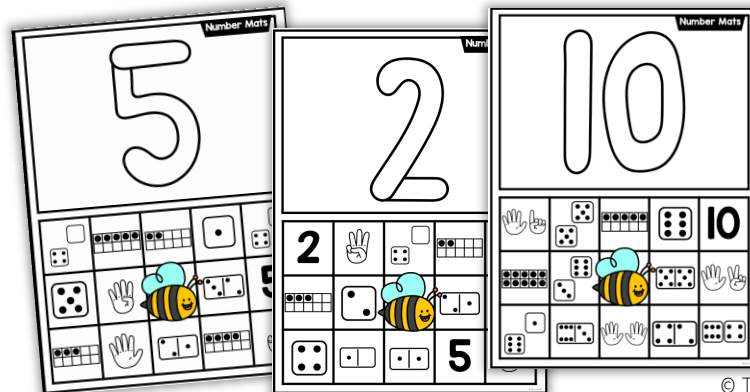
Build



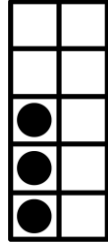

Cover




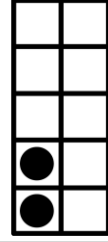
# Bee Number Mats



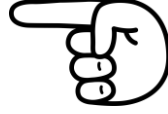
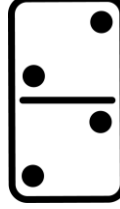

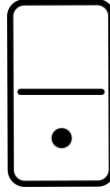

# Number Mats





3




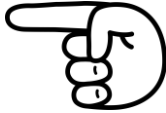
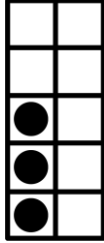
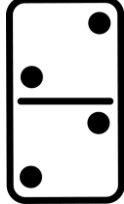





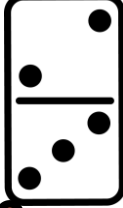




1






# Number Mats






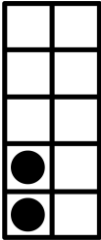



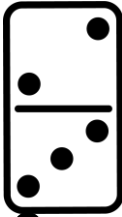







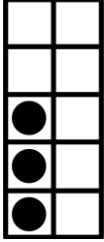
				
				
				

# Number Mats





# Number Mats

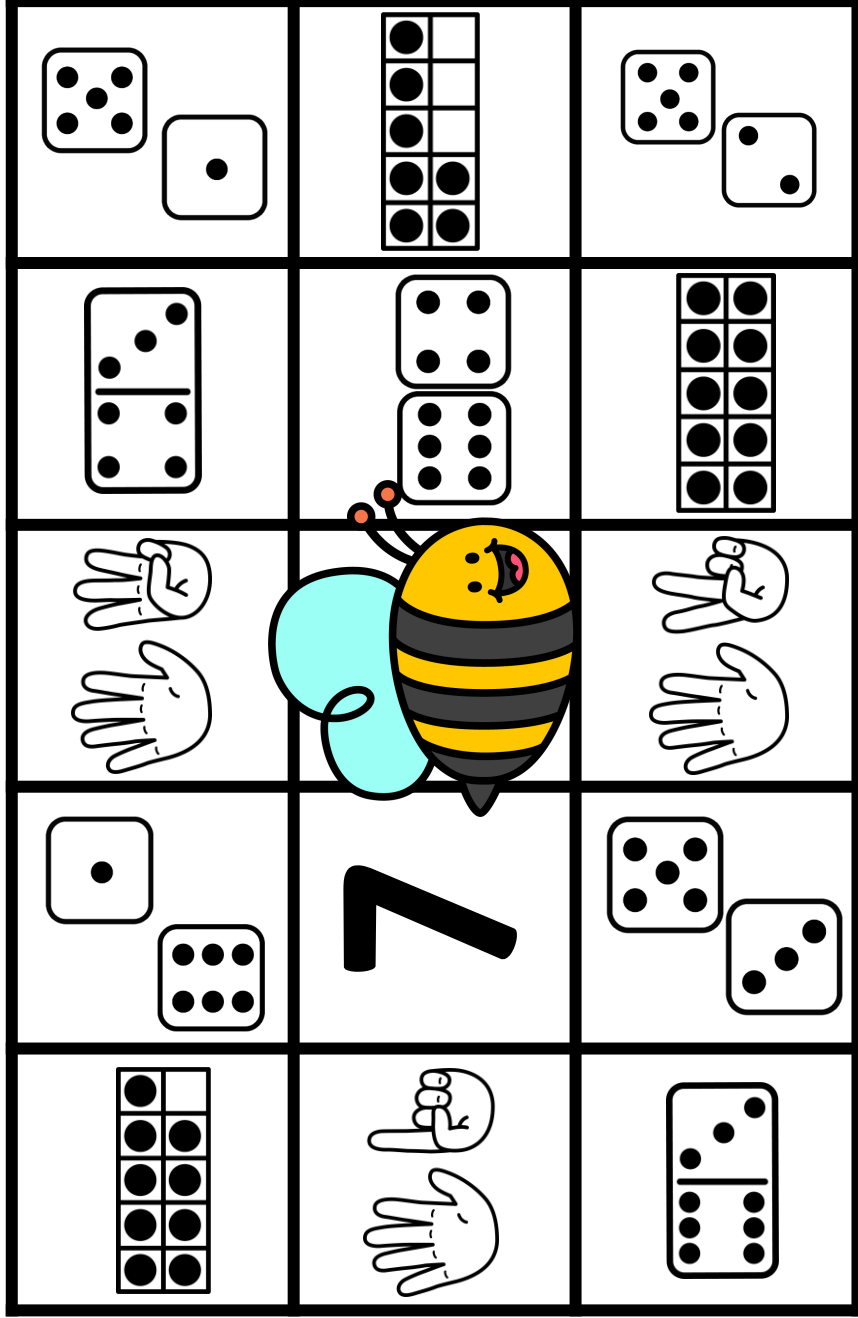




# Number Mats




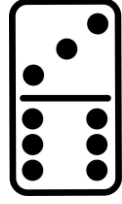


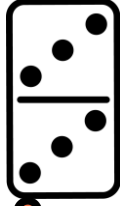




# Number Mats



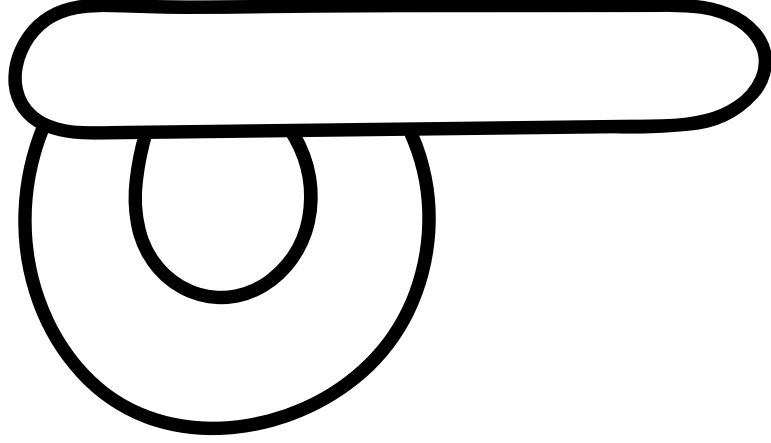
# Number Mats



8




# Number Mats



					<p><b>d</b></p>

# Number Mats




Name: \_\_\_\_\_

# Bee Numbers

Write the matching number.

1

2

3

4

5


6

7

8
















9

10



# Bee Buzzin' Search N' Cover

Bee Buzzin' Search			
1	2	4	1
4	3	6	3
6	1	5	4
2	6	3	2
5	4	6	5
	2	5	1



The students will match the number to the corresponding colored cube.

# Bee Buzzin' Search N' Cover Mats

## "I Can"



Think

Bee Buzzin' Search				
1	2	4	1	1 dot
4	3	6	3	2 dots
6	1	5	4	3 dots
2	6	3	2	4 dots
5	4	6	5	5 dots
3	2	5	1	6 dots



Count

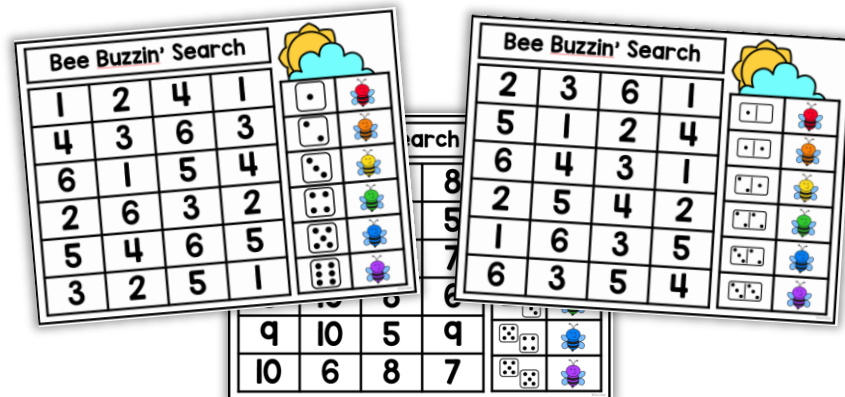
Bee Buzzin' Search				
1	2	4	1	1 dot
4	3	6	3	2 dots
6	1	5	4	3 dots
2	6	3	2	4 dots
5	4	6	5	5 dots
3	2	5	1	6 dots



Cover

Bee Buzzin' Search				
1	2	4	1	1 dot
4	3	6	3	2 dots
6	1	5	4	3 dots
2	6	3	2	4 dots
5	4	6	5	5 dots
3	2	5	1	6 dots













# Bee Buzzin' Search N' Cover Mats



# Bee Buzzin' Search

1	2	4	1
4	3	6	3
6	1	5	4
2	6	3	2
5	4	6	5
3	2	5	1





















# Bee Buzzin' Search

6	5	7	8
9	6	10	5
8	7	9	7
5	10	8	6
9	10	5	9
10	6	8	7



# Bee Buzzin' Search



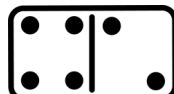

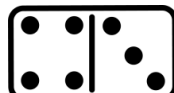

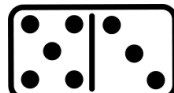

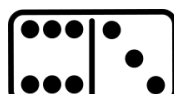

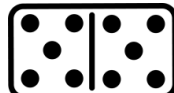

2	3	6	1
5	1	2	4
6	4	3	1
2	5	4	2
1	6	3	5
6	3	5	4




# Bee Buzzin' Search

7	5	8	6
10	9	6	7
10	7	10	8
5	6	9	6
10	8	7	5
9	9	5	8



# Bee Buzzin' Search

4	1	2	5
6	5	3	6
4	3	5	1
6	1	4	2
2	5	6	3
3	2	4	1




# Bee Buzzin' Search













6	7	9	8
5	9	10	9
7	8	6	5
5	10	7	10
6	8	9	6
5	10	8	7




# Bee Buzzin' Search

6	4	3	5
1	2	6	1
4	5	2	5
6	3	4	3
1	2	6	1
5	4	3	2



# Bee Buzzin' Search







5	7	6	9
10	8	5	10
6	9	8	7
10	5	9	6
8	7	6	8
9	10	7	5




# Bee Buzzin' Search

0	1	2	3
2	4	0	5
5	3	1	4
4	1	2	3
0	4	5	1
2	5	3	0









$0+0$	
$1+0$	
$1+1$	
$2+1$	
$2+2$	
$4+1$	



# Bee Buzzin' Search

6	7	9	10
8	5	6	10
9	7	8	5
6	10	6	9
5	8	10	7
9	7	5	8



$3+2$	
$3+3$	
$4+3$	
$7+1$	
$5+4$	
$8+2$	

# Bee Build and Write




The students will roll balls of playdough to correctly fill the ten frame or use cubes.

# Bee Write and Build


## "I Can"




Think




Write

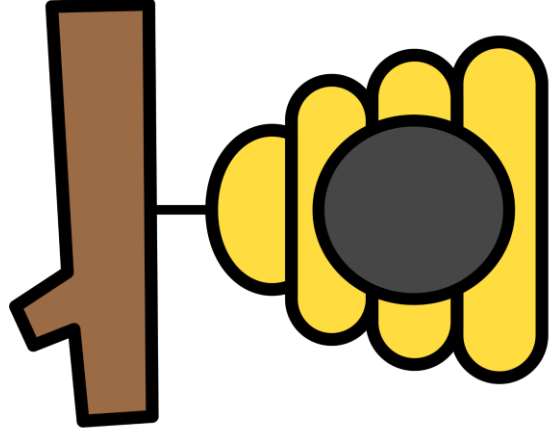
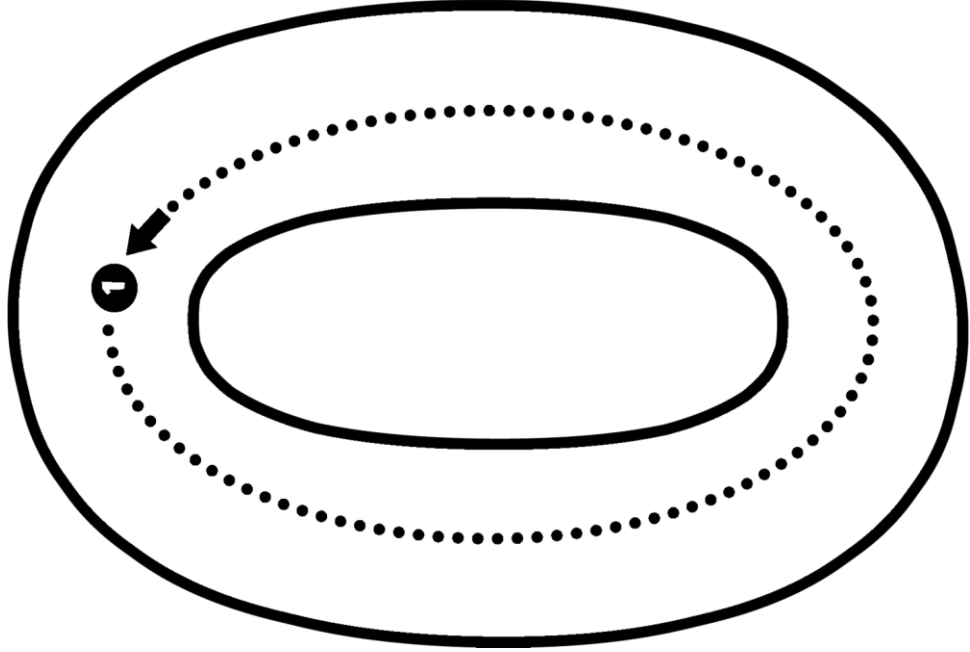


Build




# Bee Write and Build


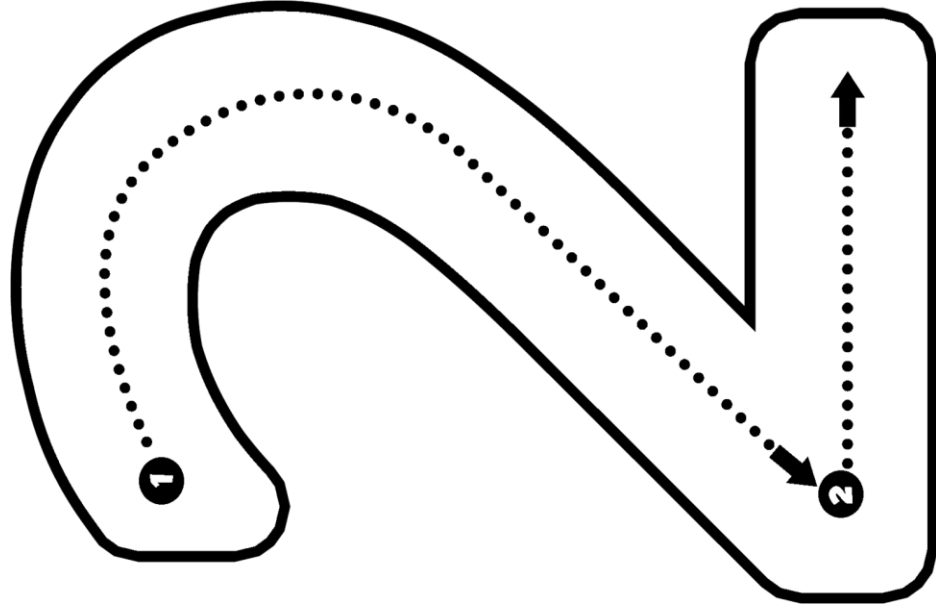





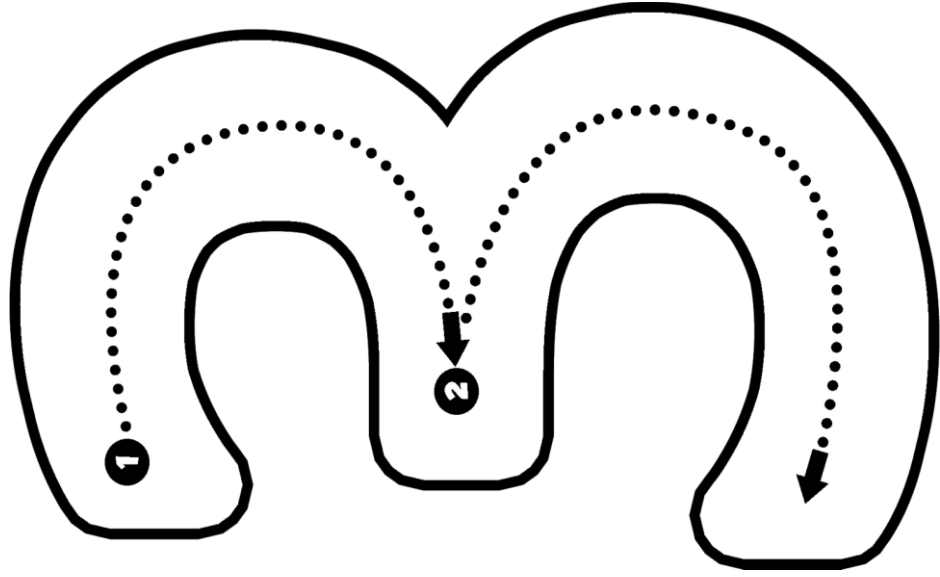

0	1	2	3	4	5	6	7	8	9
---	---	---	---	---	---	---	---	---	---




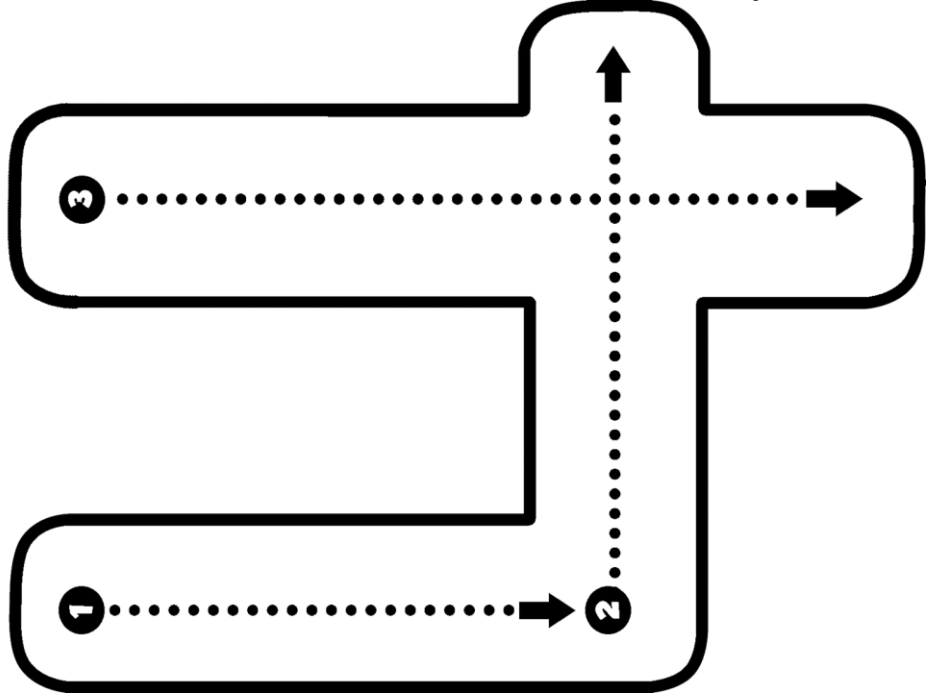

1	2	3	4	5	6	7	8	9	10
---	---	---	---	---	---	---	---	---	----



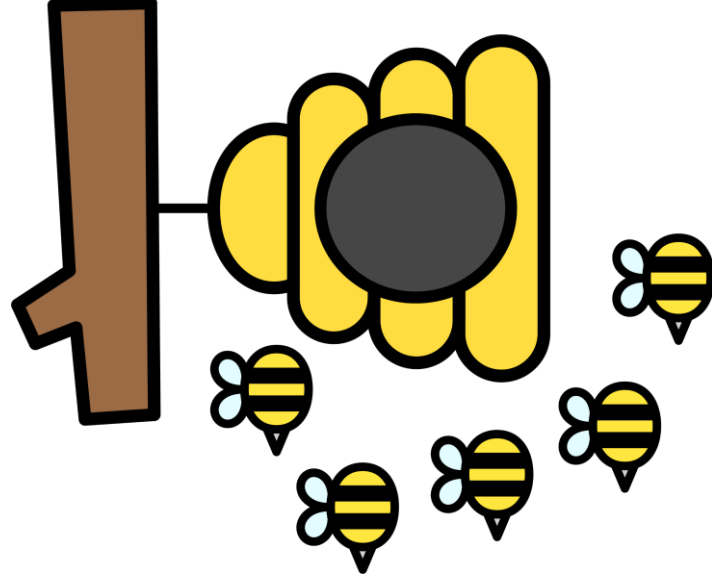
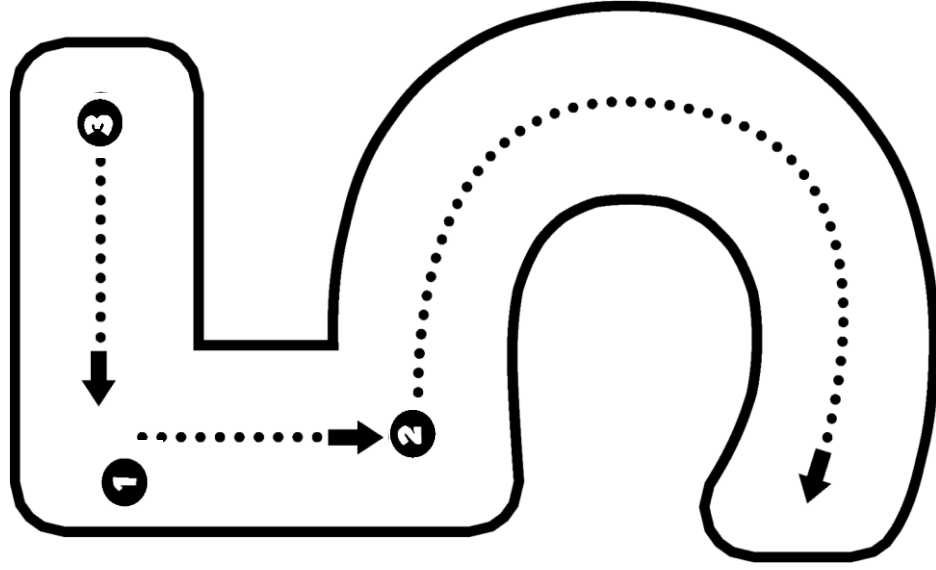

1	2	3	4	5	6	7	8	9	10
---	---	---	---	---	---	---	---	---	----




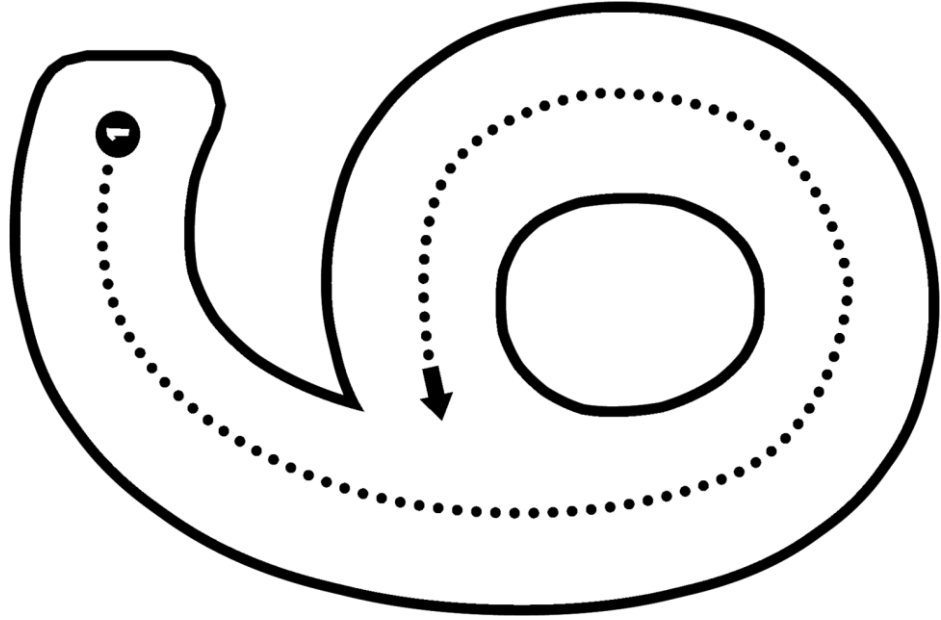

1	2	3	4	5	6	7	8	9	10
---	---	---	---	---	---	---	---	---	----




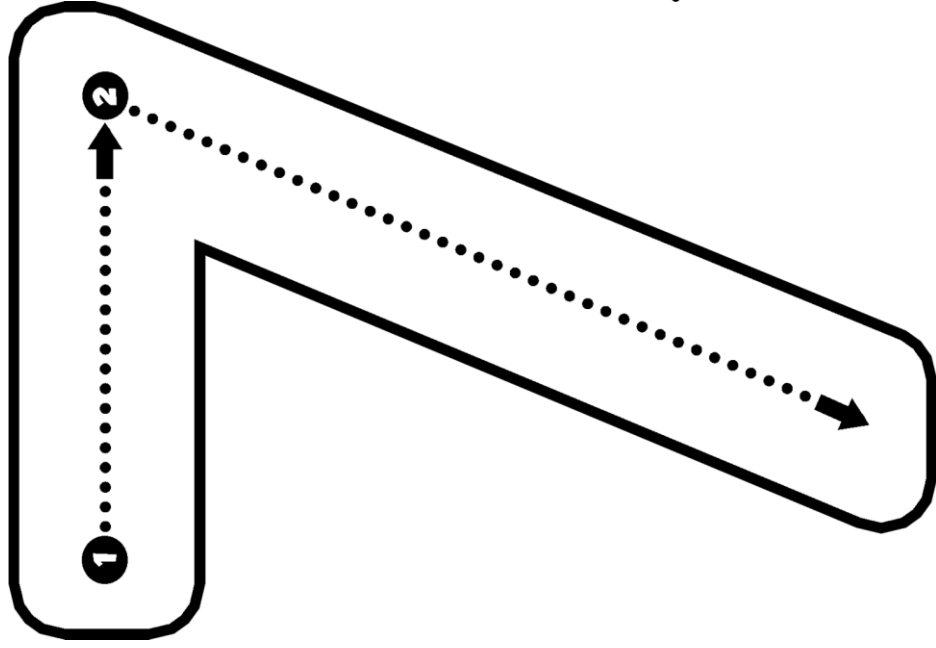

1	2	3	4	5	6	7	8	9	10
---	---	---	---	---	---	---	---	---	----






1	2	3	4	5	6	7	8	9	10
---	---	---	---	---	---	---	---	---	----






1	2	3	4	5	6	7	8	9	10
---	---	---	---	---	---	---	---	---	----




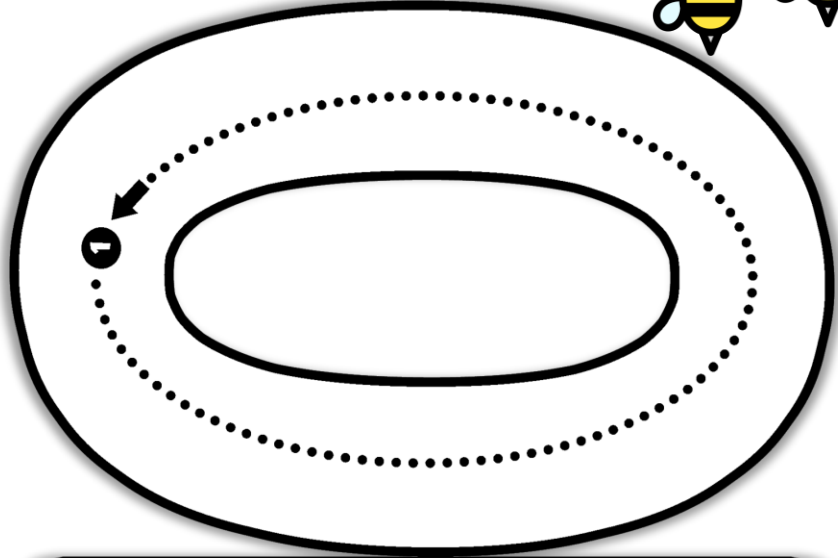

1	2	3	4	5	6	7	8	9	10
---	---	---	---	---	---	---	---	---	----




1	2	3	4	5	6	7	8	9	10
---	---	---	---	---	---	---	---	---	----





1	2	3	4	5	6	7	8	9	10
---	---	---	---	---	---	---	---	---	----




1	2	3	4	5	6	7	8	9	10
---	---	---	---	---	---	---	---	---	----

10 and

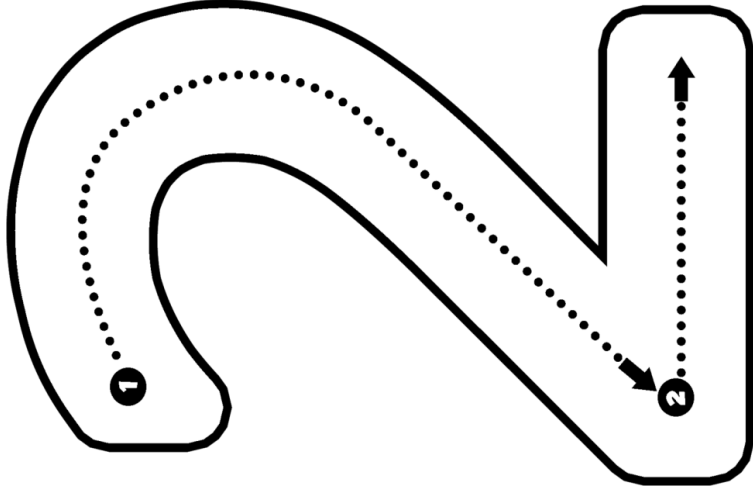


1 ..... →


1 ..... →

--	--	--	--	--	--	--	--	--	--	--	--	--	--	--	--

11	12	13	14	15	16	17	18	19	20
----	----	----	----	----	----	----	----	----	----

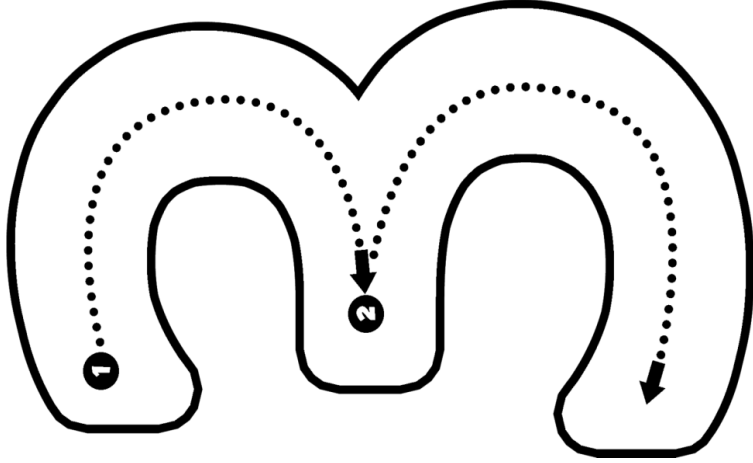


10 and






11	12	13	14	15	16	17	18	19	20
----	----	----	----	----	----	----	----	----	----




10 and






11	12	13	14	15	16	17	18	19	20
----	----	----	----	----	----	----	----	----	----

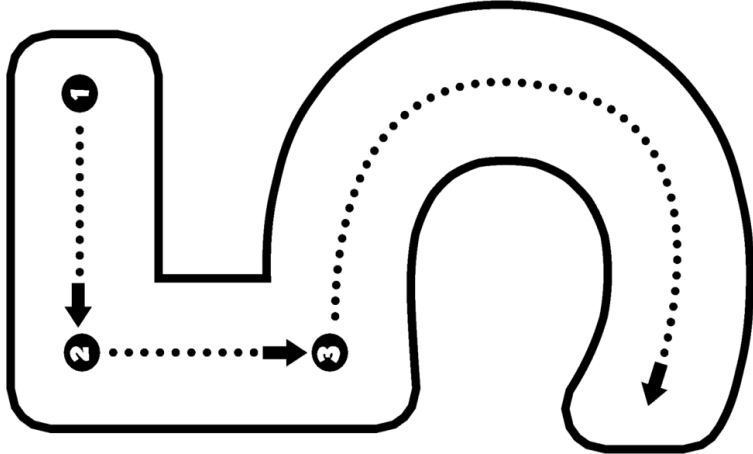



10 and






11	12	13	14	15	16	17	18	19	20
----	----	----	----	----	----	----	----	----	----

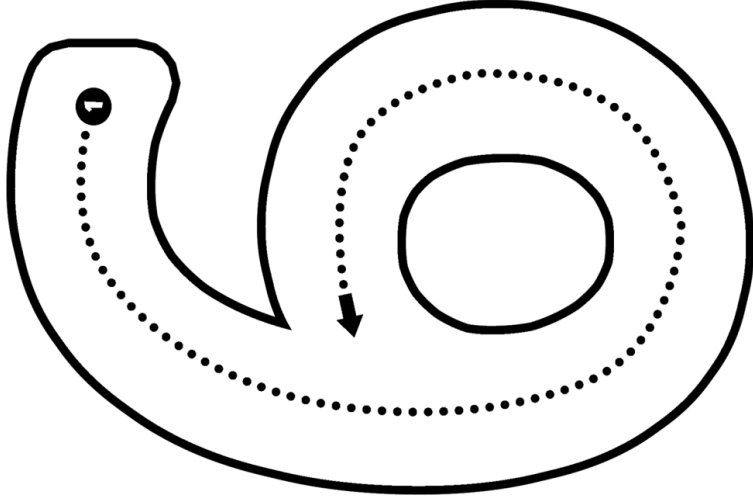


10 and

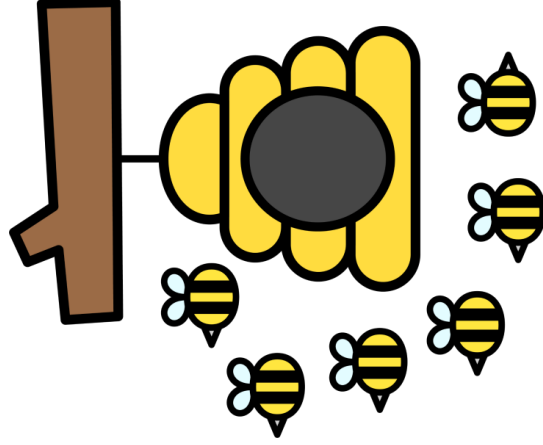




11	12	13	14	15	16	17	18	19	20
----	----	----	----	----	----	----	----	----	----

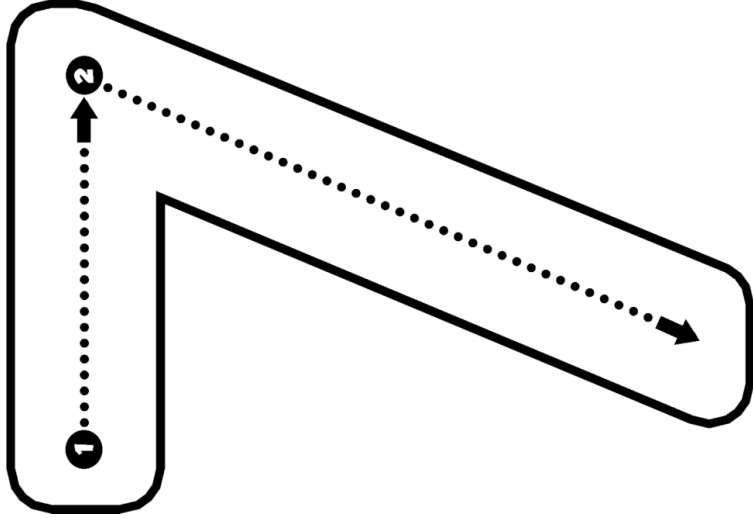



10 and






11	12	13	14	15	16	17	18	19	20
----	----	----	----	----	----	----	----	----	----





10 and






11	12	13	14	15	16	17	18	19	20
----	----	----	----	----	----	----	----	----	----





10 and






11	12	13	14	15	16	17	18	19	20
----	----	----	----	----	----	----	----	----	----

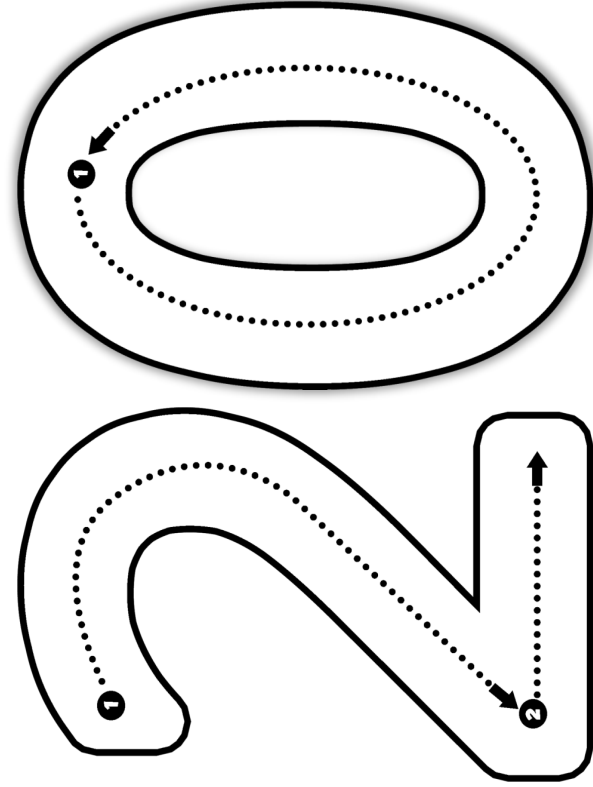


10 and






11	12	13	14	15	16	17	18	19	20
----	----	----	----	----	----	----	----	----	----




10 and



--	--	--	--	--	--	--	--	--	--	--	--	--	--	--	--	--	--

11	12	13	14	15	16	17	18	19	20
----	----	----	----	----	----	----	----	----	----

Name: \_\_\_\_\_



# Bee Write and Build

Fill in the ten frame to match the number.

3


6


7


9


8



1


2


5


4


Name: \_\_\_\_\_



# Bee Write and Build

Fill in the ten frame to match the number.

2


10


8


3


7



5


6


1


9


Name: \_\_\_\_\_



# Bee Write and Build

Fill in the ten frames to match the number.

14


11


16


19


17



13


12


15


18


Name: \_\_\_\_\_



# Bee Write and Build

Fill in the ten frames to match the number.

**16**


**20**


**14**


**12**


**15**


**18**


**19**


**17**


**13**




**This packet is the property of Tara West and is protected through copyright and trademark registrations. All rights reserved.**

**No part of this digital download may be reproduced electronically, shared without additional licenses, or placed on the internet for others to access without the prior permission from the publisher, Tara West.**

**If you are a school district using this download as curriculum for more than one teacher an additional school license will need to be purchased.**

**Fonts used within this download are intellectual property of Print Designs by Kris.**

**The clipart images are intellectual property of Victoria Saied, The Dreamer Teacher, and Laura Strickland of Whimsy Clips.**

### **Contact Information**

**Email: [littlemindsatworkLLC@gmail.com](mailto:littlemindsatworkLLC@gmail.com)**

**Website: [www.littlemindsatwork.org](http://www.littlemindsatwork.org)**

**Store: <http://www.teacherspayteachers.com/Store/Tara-West>**