Thanks so much for downloading my free <u>Guided Phonics +</u> <u>Beyond</u> CVC cut and paste sentence sheets. The CVC cut and paste sheets can be used as a phonics lesson follow-up, intervention, small-group follow-up, and/or as a literacy center option. Students will read the sentence, write the sentence, and construct the sentence. If you have additional questions about this packet, you can reach out to me directly at littlemindsatworkLLC@gmail.com

Name:
Mame: Unit 2   Name: Lesson 14
Read the control Lesson 7
Name: Fit.
Read the sentence.
I can sit and nap.
Read the sentence. Fot of Write the se Write the sentence. Write the sentence. Write the sentence. Fit.
Write the sentence.
Whe he sentence
Cut and glue the sentence in order.
tan
I I and I
The big dog
The D'S
I can fit
the dip.
Manual Maria Ma
I can the day of the big it and the


UNIT 2 Lessons 1-4



Read the sentence.



Write the sentence.



Cut and glue the sentence in order.

TARA WEST LITTLE MINDS AT WORK

I at mat. tap the



Read the sentence.

### Sam sat at a mat.

Write the sentence.


Cut and glue the sentence in order.

TARA WEST LITTLE MINDS AT WORK

at mat. Sam a sat



Read the sentence.

## Dad sat at the mat.

Write the sentence.


Cut and glue the sentence in order.

TARA WEST LITTLE MINDS AT WORK

sat mat. at Dad the



Read the sentence.



Write the sentence.


Cut and glue the sentence in order.

TARA WEST LITTLE MINDS AT WORK

mat At tap. I the

UNIT 2 Lessons 1-4



Read the sentence.

## Tam sat at the mat.

Write the sentence.


Cut and glue the sentence in order.

TARA WEST LITTLE MINDS AT WORK

mat. sat the at Tam

UNIT 2 Lesson 5



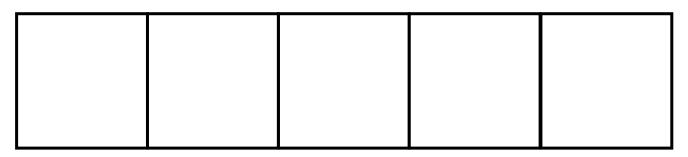
Read the sentence.



Write the sentence.

 	 	· -

Cut and glue the sentence in order.



TARA WEST LITTLE MINDS AT WORK

Pat. mad am at I

UNIT 2 Lesson 5



Read the sentence.



Write the sentence.


Cut and glue the sentence in order.

TARA WEST LITTLE MINDS AT WORK

at I pad. the tap

UNIT 2 Lesson 5



Read the sentence.



Write the sentence.

 	 	· -

Cut and glue the sentence in order.

TARA WEST LITTLE MINDS AT WORK

at I the tap sap.



Read the sentence.

## Dad did see a map.

Write the sentence.


Cut and glue the sentence in order.

TARA WEST LITTLE MINDS AT WORK

a see map. did Dad




Read the sentence.



Write the sentence.


Cut and glue the sentence in order.

TARA WEST LITTLE MINDS AT WORK



UNIT 2 Lesson 6

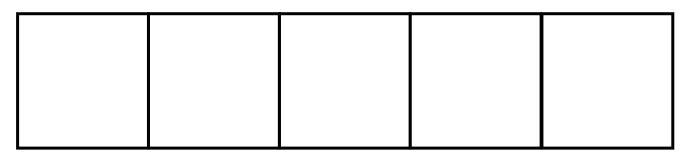


Read the sentence.

## I am mad at Tim.

Write the sentence.


Cut and glue the sentence in order.



TARA WEST LITTLE MINDS AT WORK

I mad Tim. at am



Read the sentence.



Write the sentence.


Cut and glue the sentence in order.

TARA WEST LITTLE MINDS AT WORK

can nap. sit I and




Read the sentence.

Pip did nip at Tam.

Write the sentence.


Cut and glue the sentence in order.



TARA WEST LITTLE MINDS AT WORK

nip at did Pip Tam.



Read the sentence.




Write the sentence.

 ·

Cut and glue the sentence in order.

TARA WEST LITTLE MINDS AT WORK






Read the sentence.

## Dan did see a pin.

Write the sentence.


Cut and glue the sentence in order.



TARA WEST LITTLE MINDS AT WORK

Dan see a did pin.

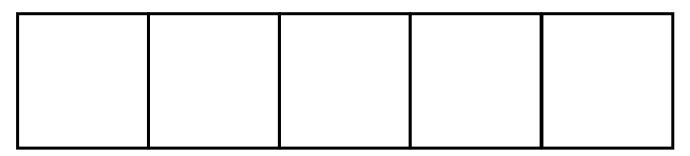


Read the sentence.

# Did it nip at Sam?

Write the sentence.


Cut and glue the sentence in order.



TARA WEST LITTLE MINDS AT WORK

it Sam? nip Did at

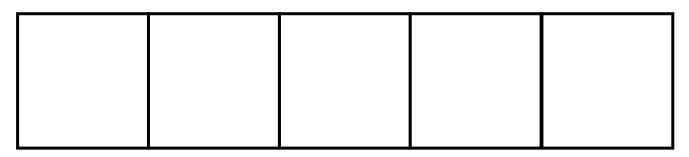


Read the sentence.

# Did Dad nod at Tim?

Write the sentence.


Cut and glue the sentence in order.



TARA WEST LITTLE MINDS AT WORK

Tim? Dad nod Did at

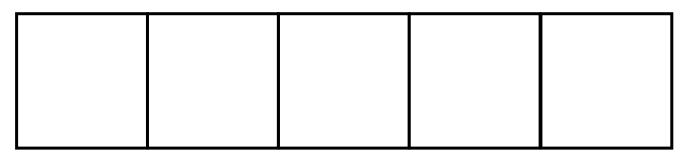


Read the sentence.



Write the sentence.


Cut and glue the sentence in order.



TARA WEST LITTLE MINDS AT WORK

did The sod. man see



Read the sentence.



Write the sentence.


Cut and glue the sentence in order.

TARA WEST LITTLE MINDS AT WORK

the pot. like tan I

UNIT 2 Lesson 8



Read the sentence.



Write the sentence.


Cut and glue the sentence in order.

TARA WEST LITTLE MINDS AT WORK

Pop in pot. the it




Read the sentence.

## I see Dad and Mom.

Write the sentence.


Cut and glue the sentence in order.



TARA WEST LITTLE MINDS AT WORK

Dad and see I Mom.




Read the sentence.

# Nap on the tan mat.

Write the sentence.

Cut and glue the sentence in order.



TARA WEST LITTLE MINDS AT WORK

the Nap mat. on tan



Read the sentence.

# I like the tan cat.

Write the sentence.


Cut and glue the sentence in order.

TARA WEST LITTLE MINDS AT WORK

tan like cat. I the




Read the sentence.



Write the sentence.


Cut and glue the sentence in order.



TARA WEST LITTLE MINDS AT WORK

Kim it? sit on Can



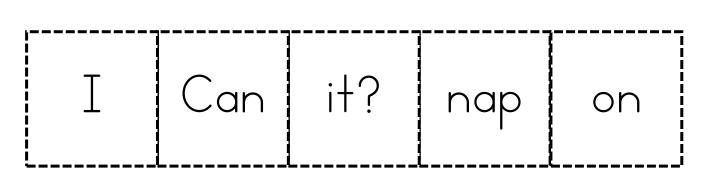
Read the sentence.



Write the sentence.


Cut and glue the sentence in order.

TARA WEST LITTLE MINDS AT WORK



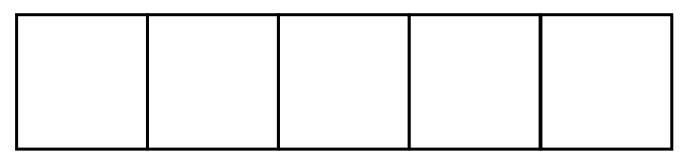


Read the sentence.

# The kid did not nap.

Write the sentence.


Cut and glue the sentence in order.

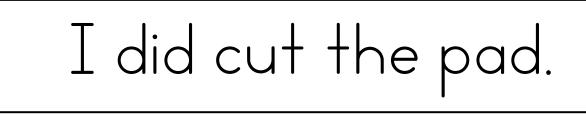


TARA WEST LITTLE MINDS AT WORK

The not kid nap. did




Read the sentence.



Write the sentence.

 ·

Cut and glue the sentence in order.



TARA WEST LITTLE MINDS AT WORK

cut I pad. did the



Read the sentence.

### I like the fun kid.

Write the sentence.

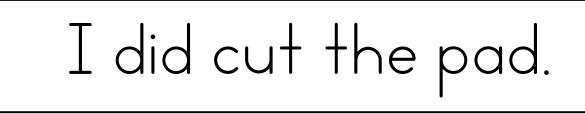

Cut and glue the sentence in order.

TARA WEST LITTLE MINDS AT WORK

kid. I the like fun



Read the sentence.



Write the sentence.


Cut and glue the sentence in order.

TARA WEST LITTLE MINDS AT WORK

did I the cut pad.




Read the sentence.

### I like the fun kit.

Write the sentence.


Cut and glue the sentence in order.



TARA WEST LITTLE MINDS AT WORK

the kit. like fun I



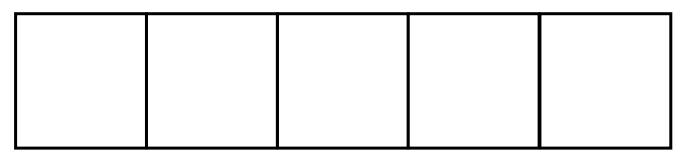
Read the sentence.



Write the sentence.

 · <b>  </b>
$\rightarrow$

Cut and glue the sentence in order.



TARA WEST LITTLE MINDS AT WORK

the Kip sat cot. on

UNIT 2



Read the sentence.



Write the sentence.


Cut and glue the sentence in order.

TARA WEST LITTLE MINDS AT WORK

Can the I tap pup?




Read the sentence.

# I like the fun pup.

Write the sentence.


Cut and glue the sentence in order.



TARA WEST LITTLE MINDS AT WORK

the pup. like I fun

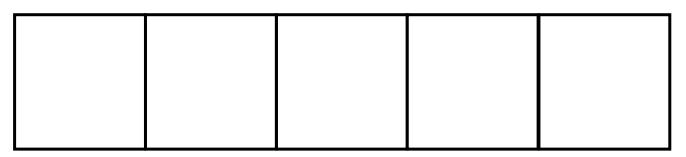


Read the sentence.



Write the sentence.


Cut and glue the sentence in order.



TARA WEST LITTLE MINDS AT WORK

on up cot. Sit the



Read the sentence.

### Mom did not see us.

Write the sentence.

Cut and glue the sentence in order.

TARA WEST LITTLE MINDS AT WORK

us. did not Mom see



Read the sentence.

# Can I cut the tin?

Write the sentence.


Cut and glue the sentence in order.

TARA WEST LITTLE MINDS AT WORK

tin? Can the I cut

### Name:

UNIT 2 Lesson 12



Read the sentence.



Write the sentence.


Cut and glue the sentence in order.

TARA WEST LITTLE MINDS AT WORK

sick I a pup. see




Read the sentence.

## Cam did see a sack.

Write the sentence.


Cut and glue the sentence in order.



TARA WEST LITTLE MINDS AT WORK

Cam see did sack. a

### Name:

UNIT 2 Lesson 13



Read the sentence.



Write the sentence.


Cut and glue the sentence in order.

TARA WEST LITTLE MINDS AT WORK

see bus. a I fun

### Name:

UNIT 2 Lesson 13



Read the sentence.



Write the sentence.

Cut and glue the sentence in order.

TARA WEST LITTLE MINDS AT WORK

see tick. a I bad



Read the sentence.

## Pack it in the bin.

Write the sentence.


Cut and glue the sentence in order.

TARA WEST LITTLE MINDS AT WORK

it bin. in Pack the




Read the sentence.

## The bib did not fit.

Write the sentence.


Cut and glue the sentence in order.



TARA WEST LITTLE MINDS AT WORK

did The fit. bib not

### Name:

UNIT 2 Lesson 14

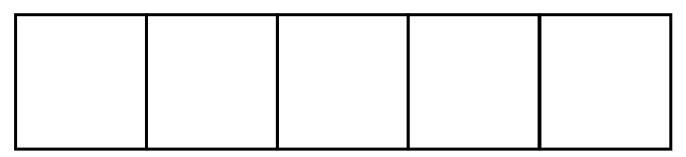


Read the sentence.



Write the sentence.


Cut and glue the sentence in order.



TARA WEST LITTLE MINDS AT WORK

dog. got big I a

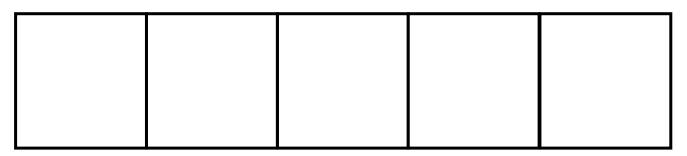


Read the sentence.



Write the sentence.

Cut and glue the sentence in order.



TARA WEST LITTLE MINDS AT WORK

I see nap. the dog

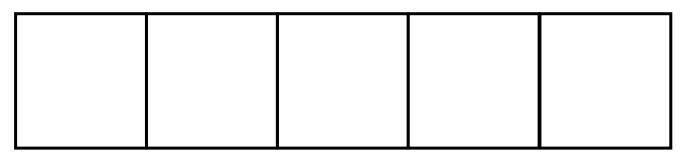


Read the sentence.



Write the sentence.


Cut and glue the sentence in order.

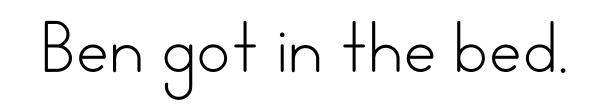


TARA WEST LITTLE MINDS AT WORK

dog The can big fit.




Read the sentence.



Write the sentence.


Cut and glue the sentence in order.



TARA WEST LITTLE MINDS AT WORK

in bed. got Ben the



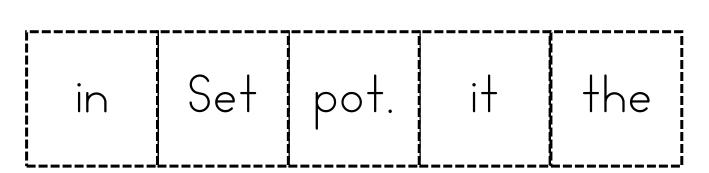
Read the sentence.



Write the sentence.


Cut and glue the sentence in order.

TARA WEST LITTLE MINDS AT WORK






Read the sentence.

## I did not see him.

Write the sentence.


Cut and glue the sentence in order.



TARA WEST LITTLE MINDS AT WORK

not him. did I see

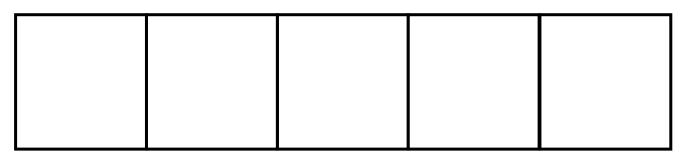


Read the sentence.

# Pat had a big hog.

Write the sentence.


Cut and glue the sentence in order.



TARA WEST LITTLE MINDS AT WORK

a Pat big had hog.



Read the sentence.



Write the sentence.


Cut and glue the sentence in order.

TARA WEST LITTLE MINDS AT WORK

like mom. to I hug



Read the sentence.



Write the sentence.


Cut and glue the sentence in order.

TARA WEST LITTLE MINDS AT WORK

had	i+.	to	Dad	get




Read the sentence.



Write the sentence.


Cut and glue the sentence in order.



TARA WEST LITTLE MINDS AT WORK

pet fun. not His is



Read the sentence.

## The sack is not his.

Write the sentence.


Cut and glue the sentence in order.

TARA WEST LITTLE MINDS AT WORK

his. The not sack is




Read the sentence.



Write the sentence.


Cut and glue the sentence in order.



TARA WEST LITTLE MINDS AT WORK

big. bed not His is



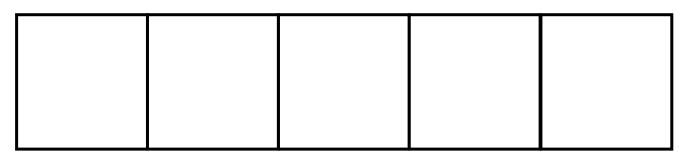
Read the sentence.

# The kid hit his hip.

Write the sentence.

 · <b></b>

Cut and glue the sentence in order.



TARA WEST LITTLE MINDS AT WORK

The his kid hip. hit




Read the sentence.

## The red bus is rad!

Write the sentence.


Cut and glue the sentence in order.



TARA WEST LITTLE MINDS AT WORK

rad! The is red bus

### Name:

UNIT 2 Lesson 18




Read the sentence.



Write the sentence.


Cut and glue the sentence in order.



TARA WEST LITTLE MINDS AT WORK

see rig. a I big

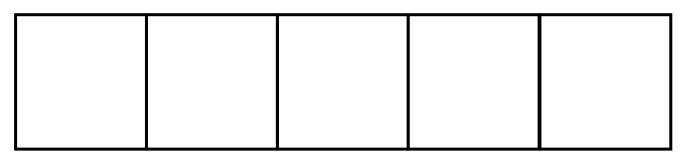


Read the sentence.

## Run to the fun hut.

Write the sentence.

Cut and glue the sentence in order.



TARA WEST LITTLE MINDS AT WORK

fun to Run hut. the




Read the sentence.

# Gus ran to his dad.

Write the sentence.


Cut and glue the sentence in order.



TARA WEST LITTLE MINDS AT WORK

Gus to dad. ran his



Read the sentence.



Write the sentence.


Cut and glue the sentence in order.

TARA WEST LITTLE MINDS AT WORK

on rug. I the sat




Read the sentence.



Write the sentence.


Cut and glue the sentence in order.



TARA WEST LITTLE MINDS AT WORK

log. at big Look the




Read the sentence.



Write the sentence.


Cut and glue the sentence in order.



TARA WEST LITTLE MINDS AT WORK

The not lid hot. is



Read the sentence.



Write the sentence.


Cut and glue the sentence in order.

TARA WEST LITTLE MINDS AT WORK

the ran kid. Pip to




Read the sentence.



Write the sentence.


Cut and glue the sentence in order.



TARA WEST LITTLE MINDS AT WORK

I ham like and jam.



Read the sentence.



Write the sentence.

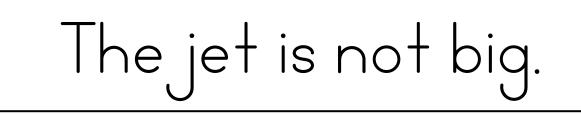
Cut and glue the sentence in order.

TARA WEST LITTLE MINDS AT WORK

on pad. Jot a it




Read the sentence.



Write the sentence.


Cut and glue the sentence in order.



TARA WEST LITTLE MINDS AT WORK

big. The is not jet

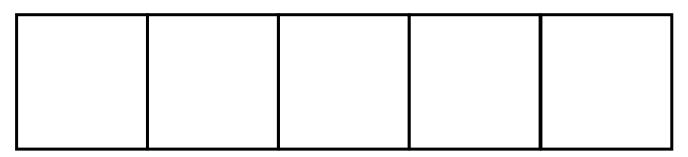


Read the sentence.



Write the sentence.


Cut and glue the sentence in order.



TARA WEST LITTLE MINDS AT WORK

mom His wig. has a




Read the sentence.



Write the sentence.


Cut and glue the sentence in order.



TARA WEST LITTLE MINDS AT WORK

the big wet? Is cat



Read the sentence.



Write the sentence.


Cut and glue the sentence in order.

TARA WEST LITTLE MINDS AT WORK

yet. I not six am

### Name:

UNIT 2 Lessons 22-23




Read the sentence.



Write the sentence.


Cut and glue the sentence in order.



TARA WEST LITTLE MINDS AT WORK

the can dip. I mix




Read the sentence.



Write the sentence.


Cut and glue the sentence in order.



TARA WEST LITTLE MINDS AT WORK

a He yak. into ran



Read the sentence.

## Mom can fix a rip.

Write the sentence.


Cut and glue the sentence in order.

TARA WEST LITTLE MINDS AT WORK

fix rip. can a Mom




Read the sentence.

## Can Dad fix the van?

Write the sentence.


Cut and glue the sentence in order.



TARA WEST LITTLE MINDS AT WORK

van? Can the Dad fix




Read the sentence.



Write the sentence.


Cut and glue the sentence in order.



TARA WEST LITTLE MINDS AT WORK

its A dog leg. hit



Read the sentence.



Write the sentence.


Cut and glue the sentence in order.

TARA WEST LITTLE MINDS AT WORK

The a vet pet. has

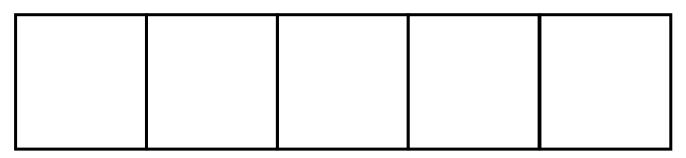


Read the sentence.



Write the sentence.


Cut and glue the sentence in order.



TARA WEST LITTLE MINDS AT WORK

can up. zip Vin it



Read the sentence.

## I did not zap Dad.

Write the sentence.


Cut and glue the sentence in order.

TARA WEST LITTLE MINDS AT WORK

I not Dad. zap did




Read the sentence.



Write the sentence.


Cut and glue the sentence in order.



TARA WEST LITTLE MINDS AT WORK

big The quick. van is




Read the sentence.

### The lid did not fit.

Write the sentence.


Cut and glue the sentence in order.



TARA WEST LITTLE MINDS AT WORK

fit. The did lid not



Read the sentence.

## Can I cut the sub?

Write the sentence.


Cut and glue the sentence in order.

TARA WEST LITTLE MINDS AT WORK

sub?	I	the	Can	cut
	_			




Read the sentence.



Write the sentence.


Cut and glue the sentence in order.



TARA WEST LITTLE MINDS AT WORK

The fox in mud. got




Read the sentence.



Write the sentence.


Cut and glue the sentence in order.



TARA WEST LITTLE MINDS AT WORK

the Sap mat. got on



Read the sentence.

## The pup is not sad.

Write the sentence.


Cut and glue the sentence in order.

TARA WEST LITTLE MINDS AT WORK

The is sad. not pup




Read the sentence.



Write the sentence.


Cut and glue the sentence in order.



TARA WEST LITTLE MINDS AT WORK

His nap. a pet had




Read the sentence.



Write the sentence.


Cut and glue the sentence in order.



TARA WEST LITTLE MINDS AT WORK

pit? Pam dig Did a

#### Name:

UNIT 2 Review




Read the sentence.



Write the sentence.


Cut and glue the sentence in order.



TARA WEST LITTLE MINDS AT WORK

I sip it. can on




Read the sentence.

## The kid is not ten.

Write the sentence.


Cut and glue the sentence in order.



TARA WEST LITTLE MINDS AT WORK

ten. kid not The is




Read the sentence.



Write the sentence.


Cut and glue the sentence in order.



TARA WEST LITTLE MINDS AT WORK

tag. will fix Dad his

#### Name:

UNIT 2 Review




Read the sentence.



Write the sentence.


Cut and glue the sentence in order.



TARA WEST LITTLE MINDS AT WORK

on The got sap him.




Read the sentence.



Write the sentence.


Cut and glue the sentence in order.



TARA WEST LITTLE MINDS AT WORK

men quit. not did The




Read the sentence.

# Did Sam get him up?

Write the sentence.


Cut and glue the sentence in order.



TARA WEST LITTLE MINDS AT WORK

get up? him Sam Did



Read the sentence.

## Look at the fun pig.

Write the sentence.


Cut and glue the sentence in order.

TARA WEST LITTLE MINDS AT WORK

Look the pig. at fun




Read the sentence.



Write the sentence.


Cut and glue the sentence in order.



TARA WEST LITTLE MINDS AT WORK

dip. the like I fig




Read the sentence.



Write the sentence.


Cut and glue the sentence in order.



TARA WEST LITTLE MINDS AT WORK

The sag. big did bag




Read the sentence.



Write the sentence.


Cut and glue the sentence in order.

TARA WEST LITTLE MINDS AT WORK





Read the sentence.



Write the sentence.


Cut and glue the sentence in order.

TARA WEST LITTLE MINDS AT WORK

I pet fed rat. the



Read the sentence.



Write the sentence.


Cut and glue the sentence in order.

TARA WEST LITTLE MINDS AT WORK

rev not up. Do it



Read the sentence.



Write the sentence.


Cut and glue the sentence in order.

TARA WEST LITTLE MINDS AT WORK

a The pit. hut has




Read the sentence.



Write the sentence.


Cut and glue the sentence in order.



TARA WEST LITTLE MINDS AT WORK

bed. sat in up Pat



Read the sentence.

### I can let him in.

Write the sentence.


Cut and glue the sentence in order.

TARA WEST LITTLE MINDS AT WORK

in. I him can let

#### Name:

UNIT 2 Review



Read the sentence.



Write the sentence.


Cut and glue the sentence in order.

TARA WEST LITTLE MINDS AT WORK

I big hug. a got



Read the sentence.

## The fan is not on.

Write the sentence.


Cut and glue the sentence in order.

TARA WEST LITTLE MINDS AT WORK

is fan on. not The




Read the sentence.

## Pick the tin can up.

Write the sentence.


Cut and glue the sentence in order.



TARA WEST LITTLE MINDS AT WORK

can the up. Pick tin



Read the sentence.



Write the sentence.

Cut and glue the sentence in order.

TARA WEST LITTLE MINDS AT WORK

pot. up hot the Pick




Read the sentence.

## Mom did nod at him.

Write the sentence.

Cut and glue the sentence in order.



TARA WEST LITTLE MINDS AT WORK

nod did him. Mom at




Read the sentence.

### Dan sat in the sun.

Write the sentence.


Cut and glue the sentence in order.



TARA WEST LITTLE MINDS AT WORK

the in Dan sun. sat

#### **Guided Phonics + Beyond**

Guided Phonics + Beyond is the property of Tara West and is protected through copyright and trademark registrations. All rights reserved.

No part of this digital download may be reproduced electronically, shared without additional licenses, or placed on the internet for others to access without the prior permission from the publisher, Tara West.

If you are a school district using this download as curriculum for more than one teacher an additional school license will need to be purchased.

Fonts used within this download are intellectual property of Kimberly Geswein and Print Designs by Kris.

The clipart images are intellectual property of <u>Laura Strickland of</u> <u>Whimsy Clips</u>.

**Contact Information** 

Email: littlemindsatworkLLC@gmail.com Website: <u>www.littlemindsatwork.org</u> Store: <u>http://www.teacherspayteachers.com/Store/Tara-West</u>