

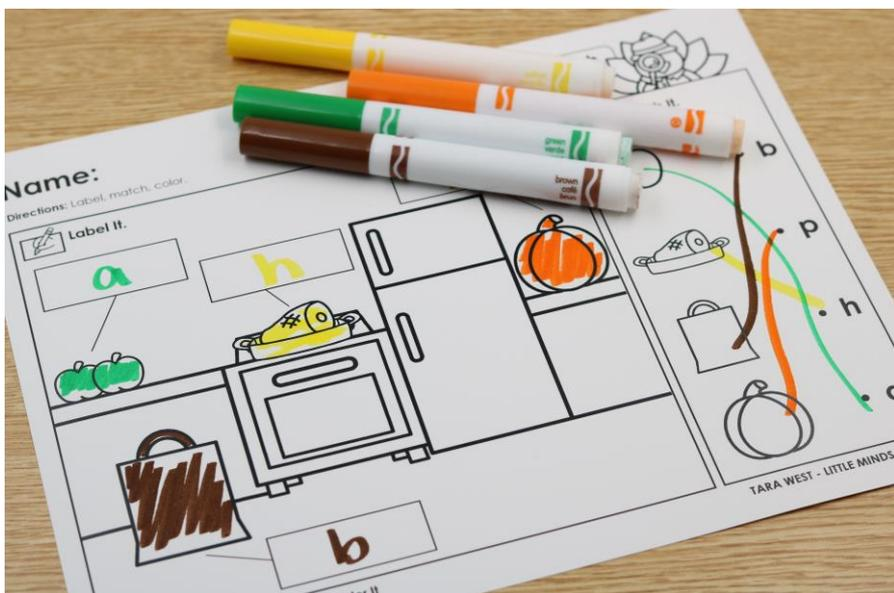



A NOTE FROM TARA WEST

Thanks so much for downloading the free packet: *Label, Match, and Color Sheets*. This packet offers 10 engaging beginning sounds labeling sheets. Students will label the items with a matching beginning sound. Students will then match the beginning sound letter to the matching picture. The label, match, and color sheets can be used in multiple settings: whole-group instruction, small-group instruction, intervention group, or in an independent literacy center. If you have any additional questions as always, feel free to email me at littlemindsatworkLLC@gmail.com, follow me on [Facebook](#), or visit my blog, [Little Minds at Work](#).



Label sheets offered for all 6 units in **THIS** bundle.




Name:

Directions: Label, match, color.

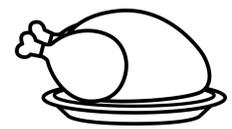
Label, Match,
and Color




Label It.




Match It.



• f



• t



• c



• p


Name: _____

Label, Match,
and Color




Directions: Label, match, color.


 Label It.



 Match It.



• p



• s



• h



• c


Name: _____

Directions: Label, match, color.

Label, Match,
and Color



Label It.





Match It.



• m



• b



• p



• c


Name:

Directions: Label, match, color.

Label, Match,
and Color



Label It.



Match It.




• t



• r



• p



• c

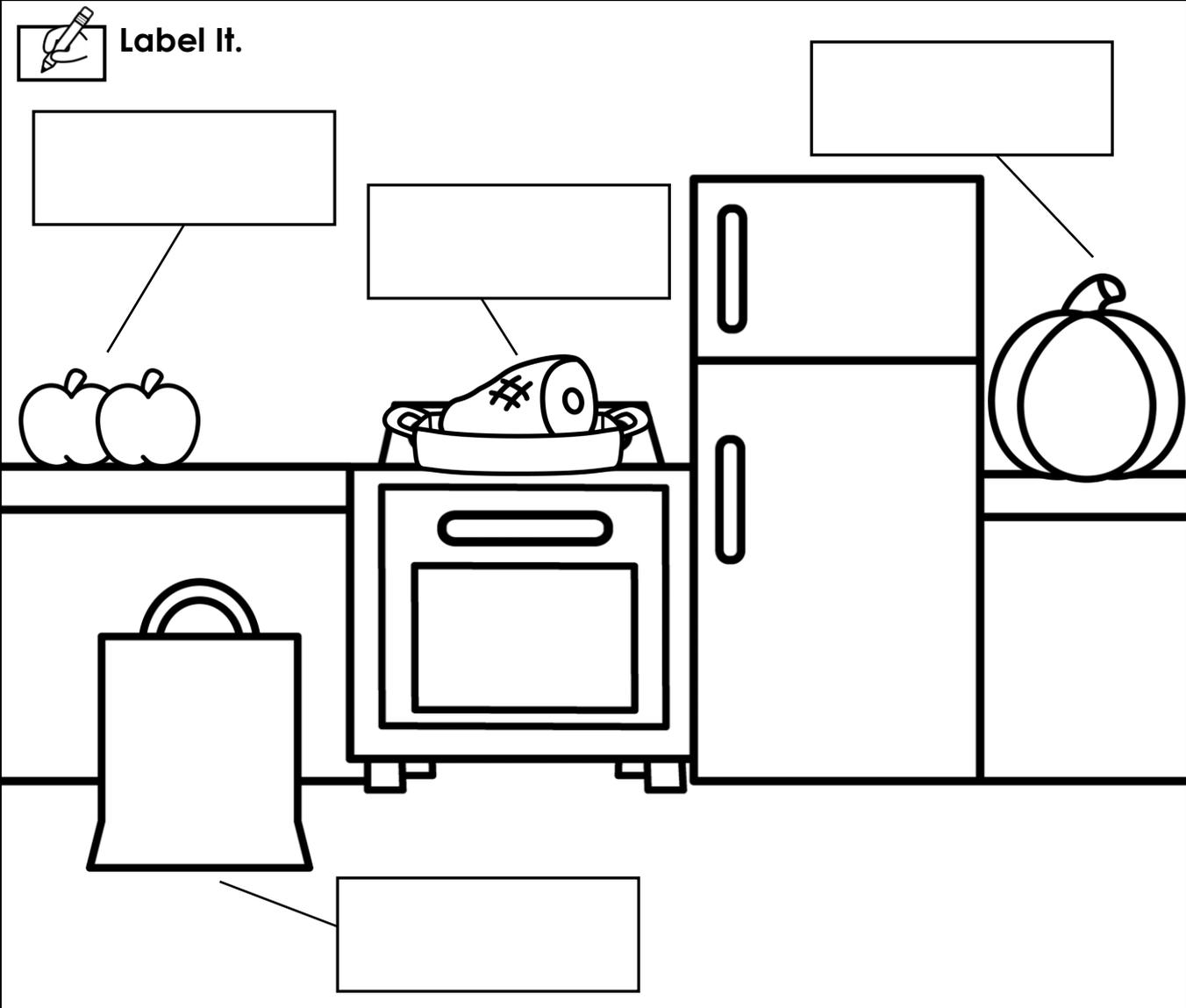
Name:

Label, Match,
and Color



Directions: Label, match, color.

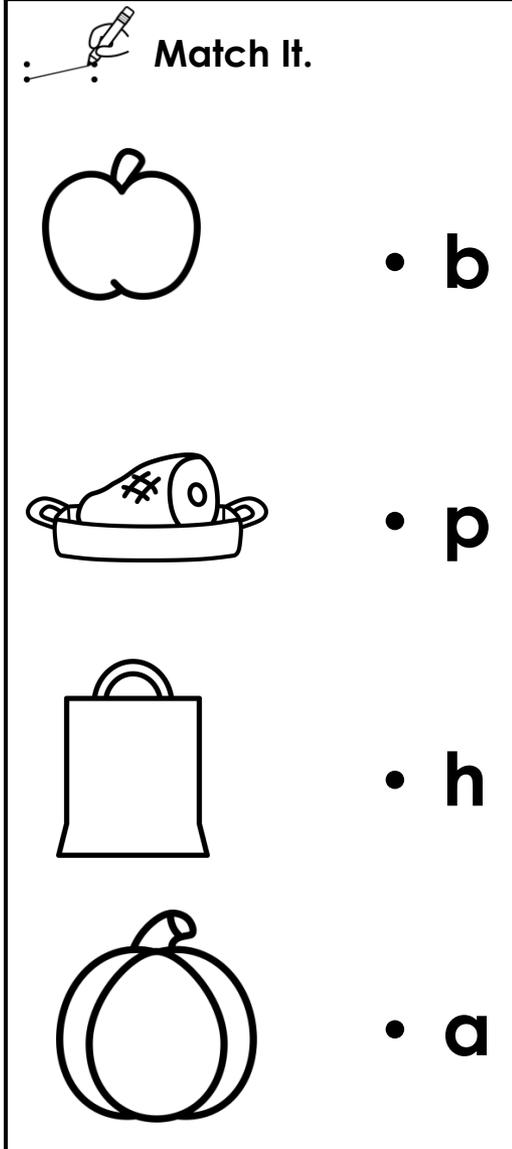
 Label It.



A kitchen scene with several items and empty label boxes connected by lines:

- Two apples on the counter.
- A pie in a dish on the counter.
- A shopping bag on the floor.
- A refrigerator.
- A pumpkin on a shelf.

 Match It.



Four items with corresponding letters:

- Apple • b
- Pie • p
- Shopping bag • h
- Pumpkin • a

Name:

Directions: Label, match, color.

Label, Match,
and Color



Label It.




[Blank label box]



[Blank label box]



[Blank label box]



[Blank label box]



Match It.



• d



• t




• c





• m

Name: _____

Label, Match,
and Color



Directions: Label, match, color.





Name: _____

Directions: Label, match, color.

Label, Match,
and Color



Label It.



Match It.



• h



• p



• m



• k

Name:

Directions: Label, match, color.

Label, Match,
and Color





Label It.

[Blank label box]

[Blank label box]

[Blank label box]



[Blank label box]




Match It.



• m



• s



• p



• j



Name:

Directions: Label, match, color.

Label, Match,
and Color



Label It.



Match It.



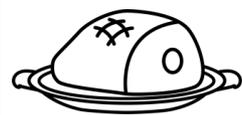
• ham



• mom



• kid



• dad

Name:

Directions: Label, match, color.

Label, Match,
and Color




Label It.

[Blank label box]

[Blank label box]



[Blank label box]



[Blank label box]



Match It.




• ham



• cob



• dip




• cup



Name: _____

Directions: Label, match, color.

Label, Match,
and Color



Label It.



Match It.



• ham



• jam



• yam



• jug

Name:

Directions: Label, match, color.

Label, Match,
and Color



 Label It.

 Match It.

-  • hot
-  • can
-  • pot
-  • bag


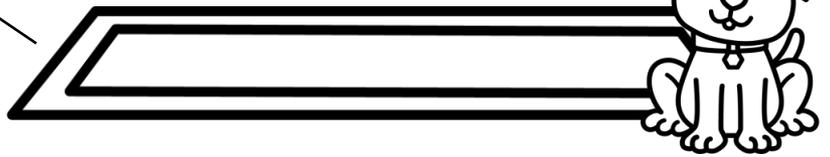


Name: _____

Directions: Label, match, color.

Label, Match,
and Color



Label It.



Match It.




• cat



• pan



• rug



• dog

Name: _____

ANSWER KEY

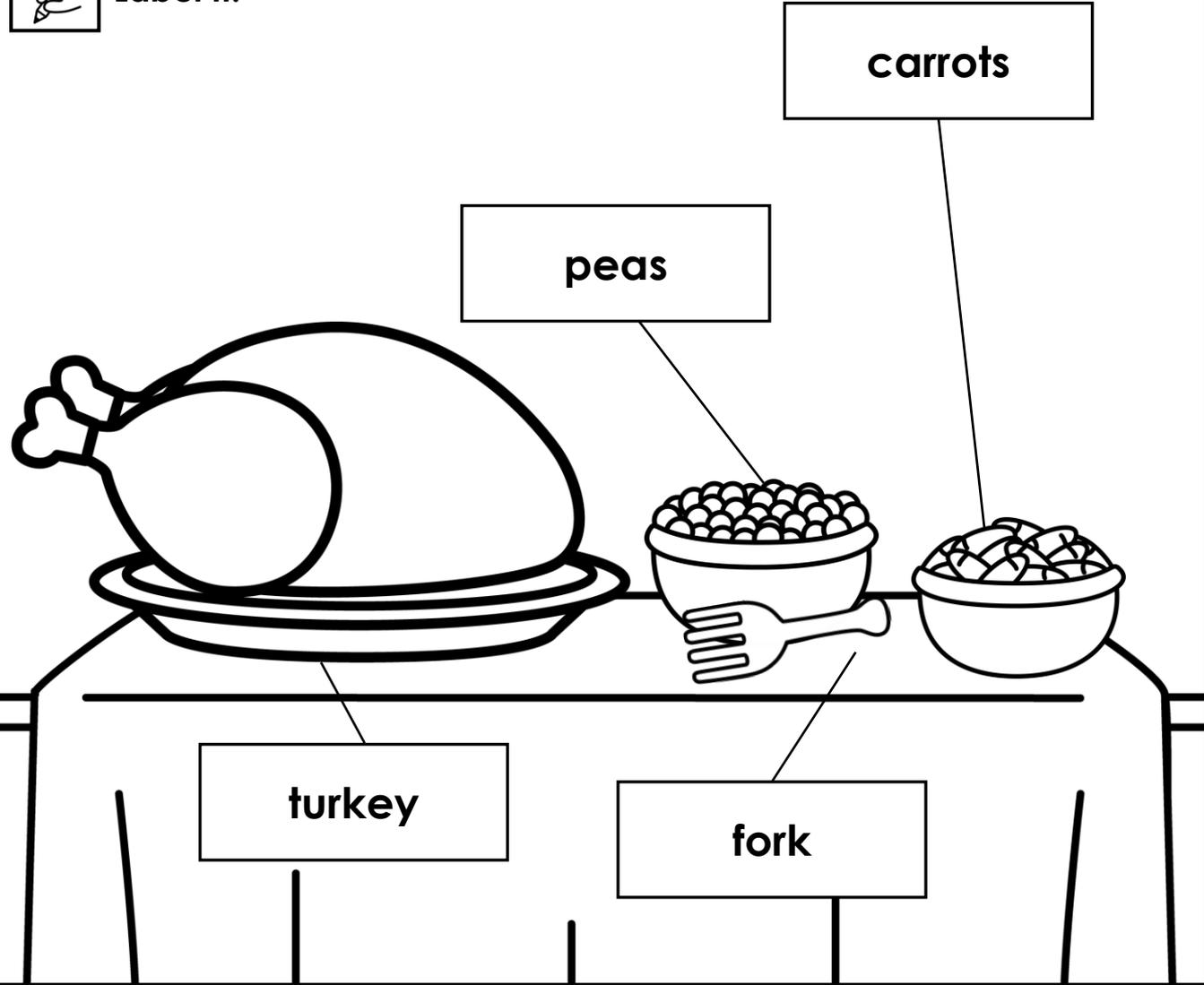
Label, Match,
and Color



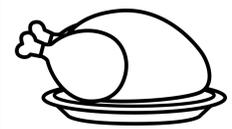
Directions: Label, match, color.




Label It.




Match It.



• f



• t



• c




• p

Name: _____

ANSWER KEY

Label, Match,
and Color



Directions: Label, match, color.



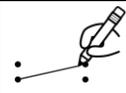
Label It.

pie


corn

ham


spoon



Match It.



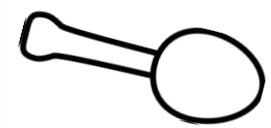
• p



• s



• h



• c

Name: _____

ANSWER KEY

Label, Match,
and Color



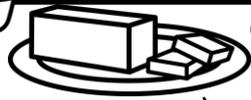

Directions: Label, match, color.



Label It.

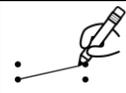
turkey

jam

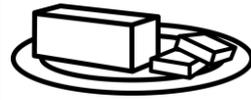


rolls

butter



Match It.



• r



• j



• t



• b

Name: _____

ANSWER KEY

Label, Match,
and Color



Directions: Label, match, color.



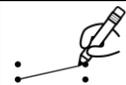
Label It.

pie

cookies

milk

brownies



Match It.



• m



• b



• p



• c

Name: _____

ANSWER KEY

Label, Match,
and Color






Directions: Label, match, color.



Label It.

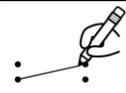
turkey

rolls



pumpkin

carrots



Match It.




• t



• r



• p



• c

Name: _____

ANSWER KEY

Label, Match,
and Color



Directions: Label, match, color.

Label It.

apples

ham

pumpkin

bag

Match It.

- b
- p
- h
- a

Name: _____

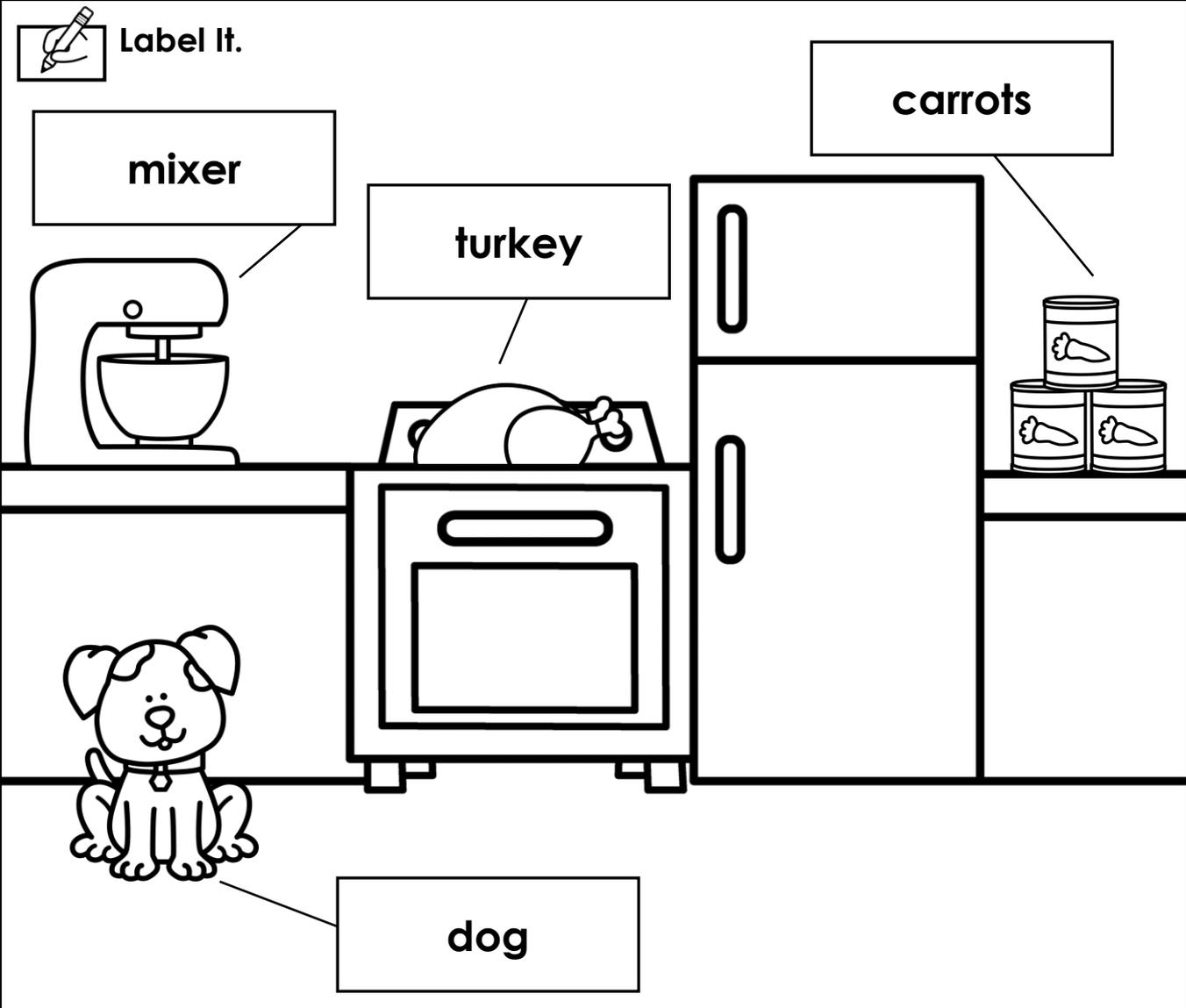
ANSWER KEY

Label, Match, and Color



Directions: Label, match, color.


 Label It.





A kitchen scene with several items labeled with boxes and lines pointing to them:

- mixer**: A stand mixer on the counter.
- turkey**: A whole turkey on a cutting board.
- dog**: A small dog sitting on the floor.
- carrots**: Three cans of carrots on a shelf.

 Match It.




Match the items from the kitchen scene to the corresponding letter:

-  • **d**
-  • **t**
-  • **c**
-  • **m**

Name: _____

ANSWER KEY

Label, Match,
and Color



Directions: Label, match, color.



Label It.


potatoes



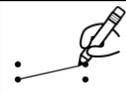

bread



cat



table



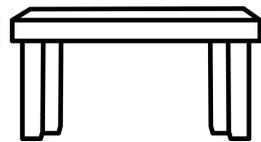
Match It.



• t



• b



• c



• p

Name: _____

ANSWER KEY

Label, Match,
and Color



Directions: Label, match, color.



Label It.

ketchup

mustard

peas

ham



Match It.



• h



• p



• m




• k

Name: _____

ANSWER KEY

Label, Match,
and Color



Directions: Label, match, color.



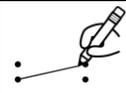
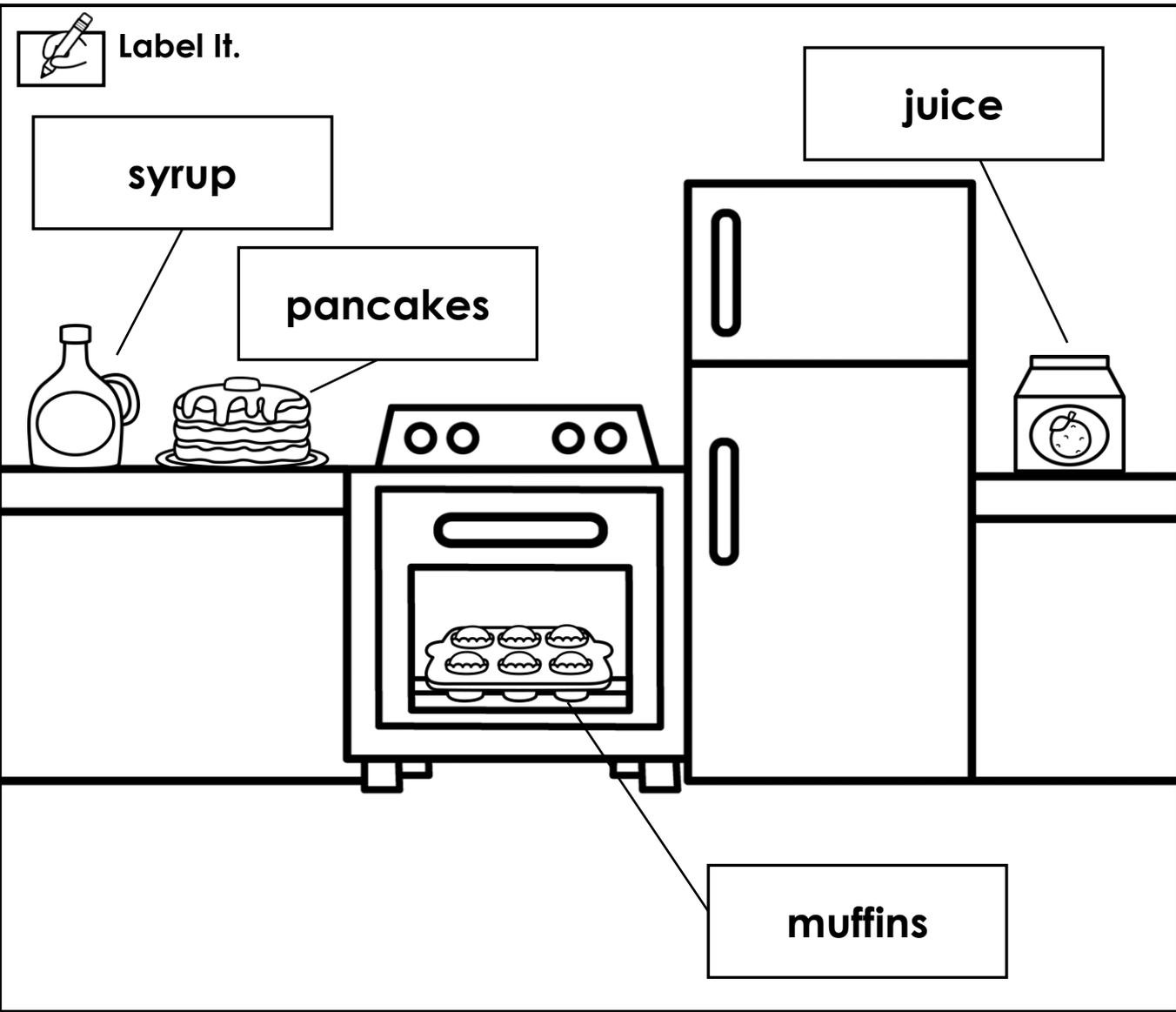
Label It.

syrup

pancakes

juice


muffins



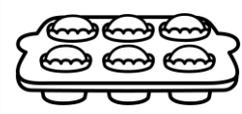
Match It.



• m



• s



• p



• j

Name: _____

ANSWER KEY

Label, Match,
and Color




Directions: Label, match, color.



Label It.

kid

mom



ham

dad



Match It.



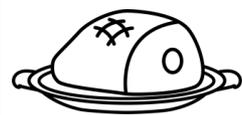
• ham



• mom



• kid



• dad

Name: _____

ANSWER KEY

Label, Match,
and Color



Directions: Label, match, color.



Label It.

cob

dip

cup

ham



Match It.




• ham



• cob



• dip



• cup

Name: _____

ANSWER KEY

Label, Match,
and Color



Directions: Label, match, color.



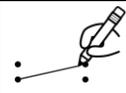
Label It.

yam

ham

jam

jug



Match It.



• ham



• jam



• yam




• jug

Name: _____

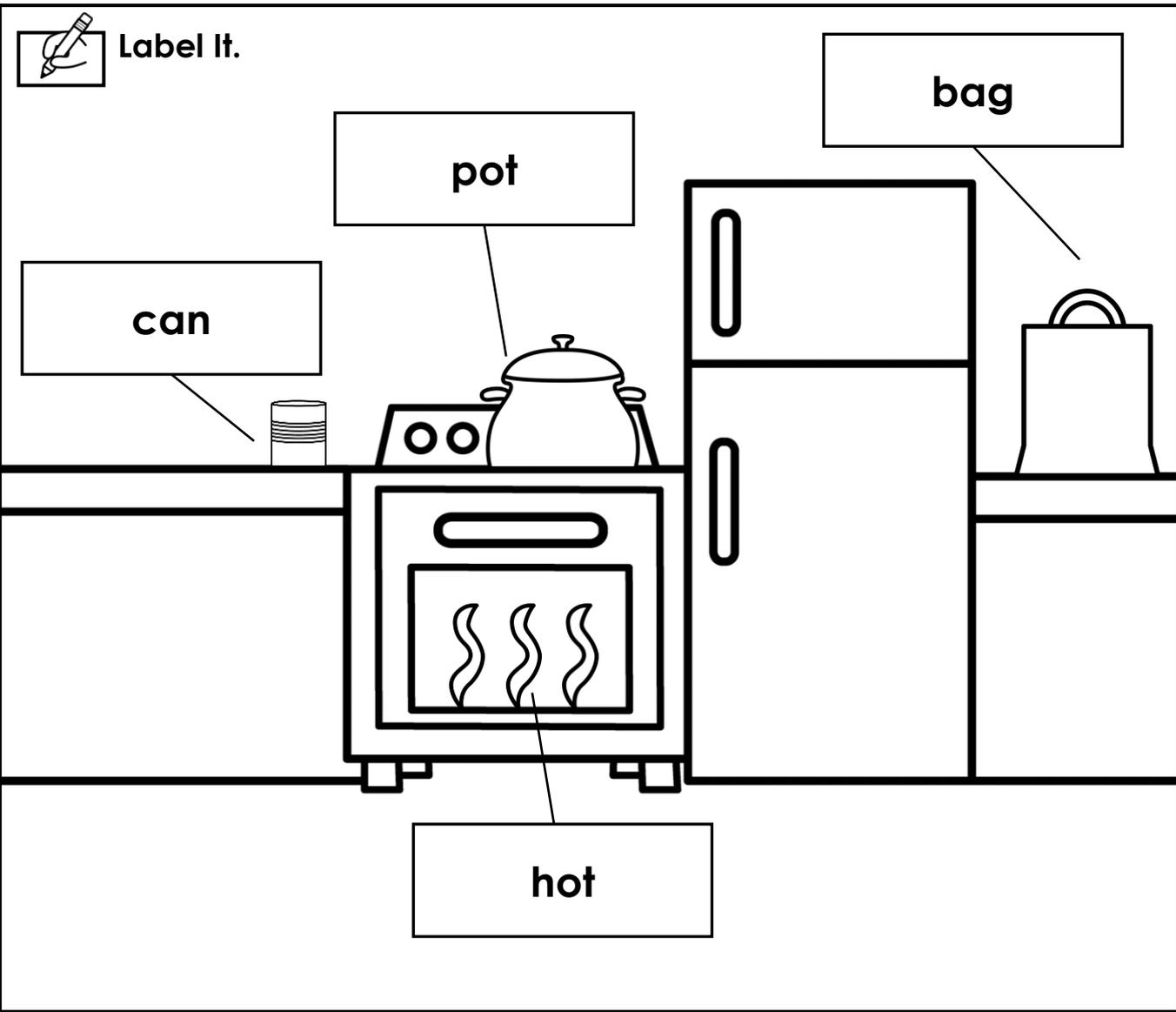
ANSWER KEY

Label, Match,
and Color




Directions: Label, match, color.

 Label It.



 Match It.

-  • hot
-  • can
-  • pot
-  • bag

Name: _____

ANSWER KEY

Label, Match,
and Color



Directions: Label, match, color.



Label It.

pan



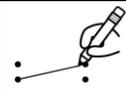
cat



rug



dog



Match It.




• cat



• pan



• rug



• dog



This packet is the property of Tara West and is protected through copyright and trademark registrations. All rights reserved.

No part of this digital download may be reproduced electronically, shared without additional licenses, or placed on the internet for others to access without the prior permission from the publisher, Tara West.

If you are a school district using this download as curriculum for more than one teacher an additional school license will need to be purchased.

Fonts used within this download are intellectual property of Print Designs by Kris.

The clipart images are intellectual property of Whimsy Clips.

Contact Information

Email: littlemindsatworkLLC@gmail.com

Website: www.littlemindsatwork.org

Store: <http://www.teacherspayteachers.com/Store/Tara-West>