
DIGITAL GAMES FREEBIE



©Tara West Little Minds at Work

INSTANT Digital Games Freebie

This is a freebie set of digital games! Click below to view my additional digital game packets! All games are pre-loaded to Seesaw and Google Slides!






INSTANT Digital CVC Reveal and Read

What are the INSTANT Digital CVC Reveal and Cover Games?

The INSTANT Digital CVC Reveal and Cover Games are preloaded to Seesaw and Google™ Slides. These games can be assigned to your students for independent practice, virtual lesson follow-up, assessment, as an independent literacy center option, homework, early finishers, etc.

To access the INSTANT Digital CVC Reveal and Cover Games, scroll to the platform of choice and click the thumbnails. The INSTANT Digital Games are hyperlinked within the document. To access the <u>Seesaw</u> games, click the thumbnails and the activity will be added to your library. To setup a Seesaw account click <u>HERE</u>. To access the <u>Google™ Slides</u> activities, click the thumbnails and select "make a copy" for the activity to automatically save in your Google Drive ™. For <u>MS Teams</u>, open the Google Slides activities, click file, download, choose PowerPoint. For additional questions contact me at



littlemindsatworkLLC@gmail.com.




Seesaw Digital Game Links

<u>Instructions</u>: Click the thumbnails below to add the Seesaw activity to your library.



Game I: Short A Reveal and Cover




Directions: Students will reveal the hidden CVC and then cover the matching picture.

Game 2: Short E Reveal and Cover



Directions: Students will reveal the hidden CVC and then cover the matching picture.

Game 3: Short I Reveal and Cover



Directions: Students will reveal the hidden CVC and then cover the matching picture.

Game 4: Short O Reveal and Cover



Directions: Students will reveal the hidden CVC and then cover the matching picture.

Game 5: Short U Reveal and Cover



Directions: Students will reveal the hidden CVC and then cover the matching picture.

Game 6: Review Reveal and Cover



Directions: Students will reveal the hidden CVC and then cover the matching picture.

Game 7: Review Reveal and Cover



Directions: Students will reveal the hidden CVC and then cover the matching picture.

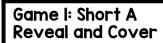
Game 8: Review Reveal and Cover




Directions: Students will reveal the hidden CVC and then cover the matching picture.

Google Digital Game Links


<u>Instructions</u>: Click the thumbnails below to add the Google Slides activity to your Google Drive Games are played in **EDIT** mode.






Directions: Drag the white belly revealing the CVC word. Then, match it to picture.

Game 2: Short E Reveal and Cover




Directions: Drag the white belly revealing the CVC word. Then, match it to picture.

Game 3: Short I
Reveal and Cover




Directions: Drag the white belly revealing the CVC word. Then, match it to picture.

Game 4: Short O Reveal and Cover




Directions: Drag the white belly revealing the CVC word. Then, match it to picture.

Game 5: Short U Reveal and Cover



Directions: Drag the white belly revealing the CVC word. Then, match it to picture.

Game 6: Review Reveal and Cover



Directions: Drag the white belly revealing the CVC word. Then, match it to picture.

Game 7: Review Reveal and Cover



Directions: Drag the white belly revealing the CVC word. Then, match it to picture.

Game 8: Review Reveal and Cover



Directions: Drag the white belly revealing the CVC word. Then, match it to picture.