

SOUND-FOCUSED PRINTABLES

25 INSTANT PRACTICE SHEETS



Name: /a/-/d/

Directions: Spin the spinner and listen to the beginning sound. Match the pictures.

Name: /a/-/d/

Directions: Listen to the beginning sound. Color the matches.

Name: /a/

Directions: Listen to the beginning sound. Sort and glue the matches.

Name: /a/

Directions: Listen to the beginning sound. Sort and glue the matches.

APPLES

©TARA WEST – LITTLE MINDS AT WORK

SOUND-FOCUSED

PRINTABLES


Thanks so much for downloading the SEASONAL Sound-Focused Printables packet. This packet offers 125 all-in-one sheets designed to offer an engaging way to practice focusing on isolated beginning sounds without the connecting print. This packet includes 5 different sets of printables. These sheets can be used during phonics, intervention, or as an independent literacy center option. The sheets can be placed into a dry-erase sleeve for repeated practice. If you have any additional questions as always, feel free to email me at littlemindsatworkllc@gmail.com, follow me on Facebook, or visit my blog, Little Minds at Work.



*Click to view the
YEAR-LONG bundle!*

SOUND-FOCUSED PRINTABLES

HANDS-ON + ENGAGING + SEASONAL







SEASONAL BUNDLE

Name:






Directions: Sort and glue the matching beginning sounds.



Name:







Directions: Sort and glue the matching beginning sounds.



Name:




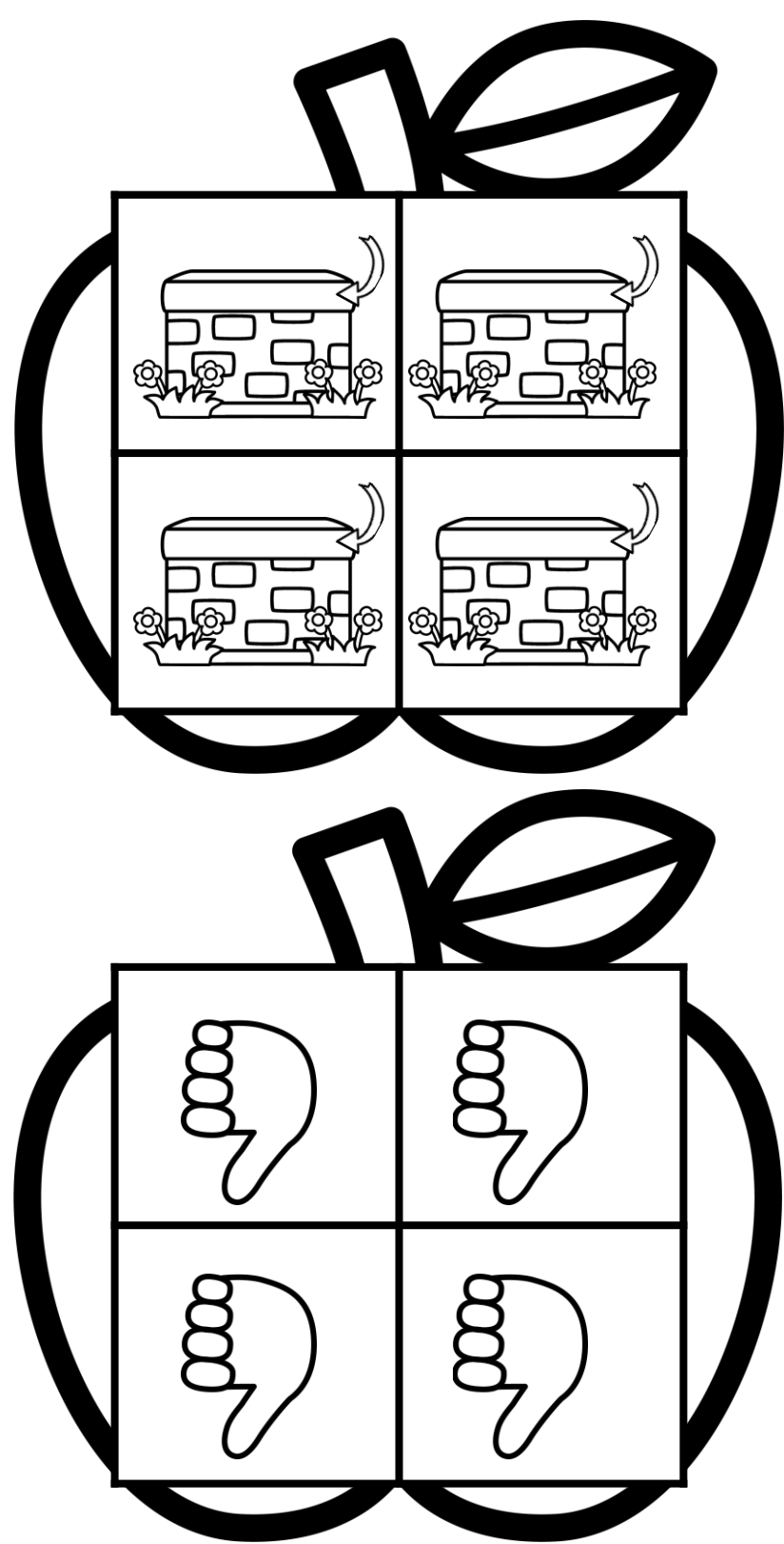
Directions: Sort and glue the matching beginning sounds.



Name: _____





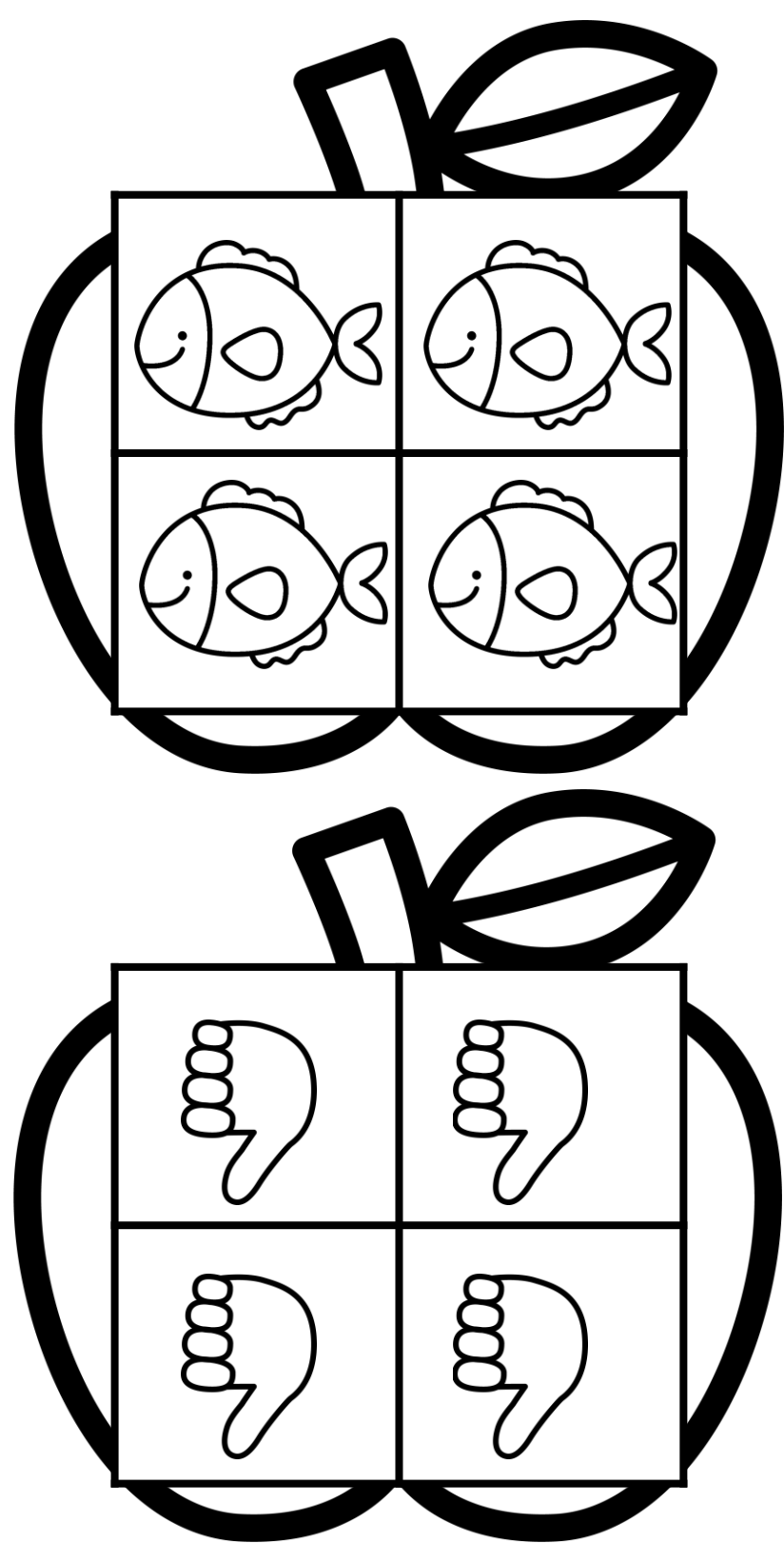
Directions: Sort and glue the matching beginning sounds.



Name: _____







Directions: Sort and glue the matching beginning sounds.



Name: _____







Directions: Sort and glue the matching beginning sounds.



Name: _____






Directions: Sort and glue the matching beginning sounds.



Name:






Directions: Sort and glue the matching beginning sounds.



Name:






Directions: Sort and glue the matching beginning sounds.



Name: _____






Directions: Sort and glue the matching beginning sounds.



Name: _____







Directions: Sort and glue the matching beginning sounds.



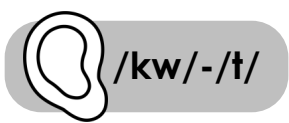
Name: _____







Directions: Listen to the beginning sound. Color the matches.



Name:







Directions: Listen to the beginning sound. Color the matches.



Name: _____



Directions: Listen to the beginning sound. Color the matches.



Name:



mixed

Directions: Spin the spinner and listen to the beginning sound. Color a match.






Name:



Directions: Spin the spinner and listen to the beginning sound. Color a match.



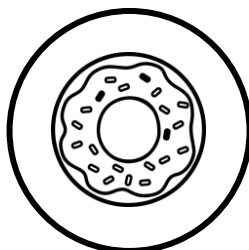


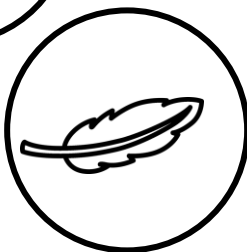
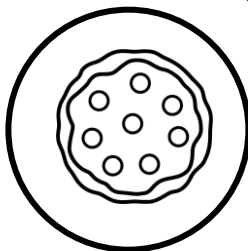






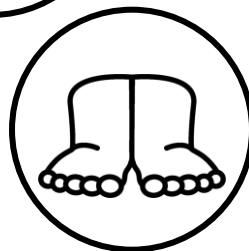




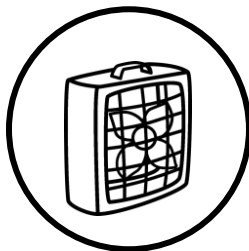



Name:



mixed

Directions: Spin the spinner and listen to the beginning sound. Color a match.





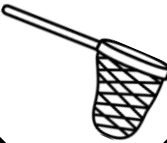
Name:







mixed



Directions: Spin the spinner and listen to the beginning sound. Color a match.


























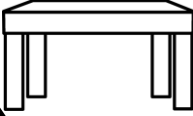








Name:

Directions: Spin the spinner and listen to the beginning sound. Color a match.





Name: _____











































Directions: Spin the spinner and listen to the beginning sound. Color a match.

































































clip art guide





















apple	alligator	astronaut	ax	act
				
bag	baby	bear	bug	balloon
				
cake	cat	carrot	camel	castle
				
duck	dog	deer	donut	dinosaur
				

exit	exercise	Ed	edge	echo
				
fish	fan	fire	feet	feather
				
goat	game	gate	guitar	gas
				
hammer	house	heart	horse	hat
				

igloo	itch	insect	iguana	invitation
				
juggle	jam	jeep	jaguar	jellyfish
				
key	king	kite	kangaroo	koala
				
lion	lamp	leaf	ladybug	ladder
				

monkey	moon	mouse	map	milk
				
nest	net	nail	nose	nurse
				
octopus	ox	otter	ostrich	office
				
pig	paint	popcorn	pizza	pumpkin
				

queen	quilt	question	quarter	quiet
				
rainbow	ring	rose	robot	rabbit
				
sun	seal	soup	sandwich	scissors
				
turtle	turkey	taco	tiger	table
				

up	under	upset	umbrella	umpire
				
violin	vest	van	vacuum	volcano
				
wave	water	window	wagon	walrus
				
box	mix	fix	six	wax
				

yarn	yawn	yogurt	yo-yo	yellow
				

zebra	zipper	zero	zoo	zig-zag
				



This packet is the property of Tara West and is protected through copyright and trademark registrations. All rights reserved.

No part of this digital download may be reproduced electronically, shared without additional licenses, or placed on the internet for others to access without the prior permission from the publisher, Tara West.

If you are a school district using this download as curriculum for more than one teacher an additional school license will need to be purchased.

Fonts used within this download are intellectual property of Kimberly Geswein and Print Designs by Kris.

The clipart images are intellectual property of [Laura Strickland of Whimsy Clips](#).

Contact Information

Email: littlemindsatworkLLC@gmail.com

Website: www.littlemindsatwork.org

Store: <http://www.teacherspayteachers.com/Store/Tara-West>