


A NOTE FROM TARA WEST


Thanks so much for downloading my free supplemental packet: *INSTANT Apples Number Sense Sheets*. This packet offers 15 number sense printable practice sheets. These sheets can be used in multiple settings: whole-group instruction, small-group instruction, independent math center, and/or at-home supplement. Students will work numbers to 20. If you have any additional questions as always, feel free to email me at littlemindsatworkLLC@gmail.com, follow me on [Facebook](#), or visit my blog, [Little Minds at Work](#).





Name: _____





Directions: Count and write the matching number.



































Name: _____





Directions: Count and write the matching number.

































Name:




Directions: Count and write the matching number.


10 and




10 and




10 and




10 and




10 and




10 and




10 and




10 and




10 and




10 and




10 and



10 and




Name:




Directions: Count and write the matching number.


10 and




10 and




10 and




10 and




10 and




10 and




10 and




10 and




10 and




10 and



10 and




10 and




Name: _____




Directions: Count and circle the matching number.




8 6




1 2




9 10




4 5




10 8




9 6




1 0




7 9




6 5



0 10




4 3




10 9

Name: _____




Directions: Count and circle the matching number.

10 and




15 13

10 and




10 20

10 and




18 20

10 and




16 15

10 and




19 17

10 and




12 15

10 and




18 14

10 and




19 18

10 and




19 14

10 and




13 11

10 and



10 18

10 and




12 15

Name:




Directions: Count and color.


2




3




0




5



4



1




Name: _____




Directions: Count and color.


9




6




5




8




10



7




Name:




Directions: Count and color.


12




13




10




15



14



11




Name:




Directions: Count and color.


19




16




15




18



20




17



Name: _____




Directions: Cut and glue the matching number of apples.



September Number Sense Sheets


©Tara West



Name: _____




Directions: Cut and glue the matching number of apples.



September Number Sense Sheets


©Tara West



Name: _____




Directions: Cut and glue the matching number of apples.



September Number Sense Sheets


©Tara West



Name: _____




Directions: Cut and glue the matching number of apples.



September Number Sense Sheets


©Tara West



Name: _____




Directions: Cut and glue the matching number of apples.



September Number Sense Sheets



©Tara West



Name: _____



Directions: Cut and glue the matching number of apples.





This packet is the property of Tara West and is protected through copyright and trademark registrations. All rights reserved.

No part of this digital download may be reproduced electronically, shared without additional licenses, or placed on the internet for others to access without the prior permission from the publisher, Tara West.

If you are a school district using this download as curriculum for more than one teacher an additional school license will need to be purchased.

Fonts used within this download are intellectual property of Kimberly Geswein and Print Designs by Kris.

The clipart images are intellectual property of **The Dreamer Teacher**.

Contact Information

Email: littlemindsatworkLLC@gmail.com

Website: www.littlemindsatwork.org

Store: <http://www.teacherspayteachers.com/Store/Tara-West>