




A NOTE FROM TARA WEST

Thanks so much for downloading the free packet: *Label, Match, and Color Sheets*. This packet offers 5 engaging beginning sounds labeling sheets. Students will label the items with a matching beginning sound. Students will then match the beginning sound letter to the matching picture. The label, match, and color sheets can be used in multiple settings: whole-group instruction, small-group instruction, intervention group, or in an independent literacy center. If you have any additional questions as always, feel free to email me at littlemindsatworkLLC@gmail.com, follow me on [Facebook](#), or visit my blog, [Little Minds at Work](#).


Label sheets
offered for all 6
units in **THIS**
bundle.





Name: _____

Directions: Label, match, color.

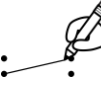
Label, Match,
and Color




 **Label It.**



A black and white line drawing of a farm scene. On the left is a large tree. In the center is a bucket filled with apples. To the right of the bucket is a two-wheeled cart filled with crates of apples. Above the cart is a smiling sun with rays. There are four empty rectangular boxes for labeling: one above the sun, one to the left of the sun, one below the bucket, and one below the cart. Lines connect the boxes to the objects they are meant to label.

 **Match It.**




A vertical list of four items for matching: an apple, a bucket, a cart, and a sun. To the right of each item is a dot followed by a letter: 'b' for the apple, 'w' for the bucket, 's' for the cart, and 'a' for the sun.


- b
- w
- s
- a


Name: _____

Directions: Label, match, color.

Label, Match,
and Color



 **Label It.**



 **Match It.**


- a
- s
- k
- w

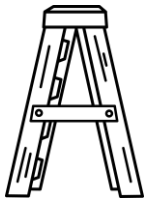



Name: _____

Directions: Label, match, color.

Label, Match,
and Color




 Match It.

	• w
	• b
	• l
	• t


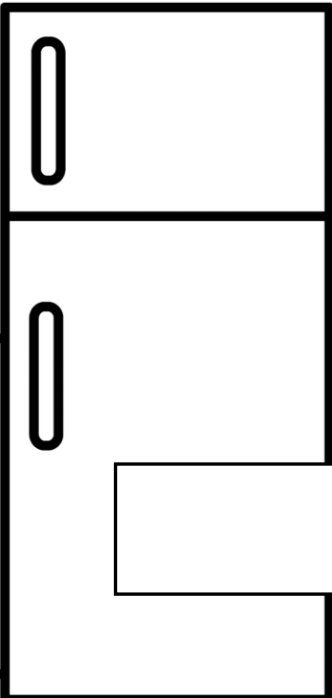

Name:

Directions: Label, match, color.

Label, Match,
and Color



Label It.



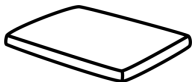
Match It.



• j



• p



• w




• m


Name: _____

Directions: Label, match, color.


Label, Match,
and Color



Label It.



Match It.



• p

• k


• a

• m


Name: _____


ANSWER KEY

Label, Match, and Color




Directions: Label, match, color.


 Label It.




sun




apple




bucket




wagon


 Match It.




• b



• w



• s




• a


Name: _____


ANSWER KEY

Label, Match, and Color




Directions: Label, match, color.

 Label It.




apple





kid

worm




seed


 Match It.




• a



• s



• k




• w


Name: _____


ANSWER KEY

Label, Match, and Color



Directions: Label, match, color.

 Label It.




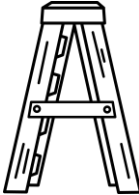
bird

truck


ladder

wagon


 Match It.




- w



- b



- l




- t


Name: _____


ANSWER KEY

Label, Match, and Color




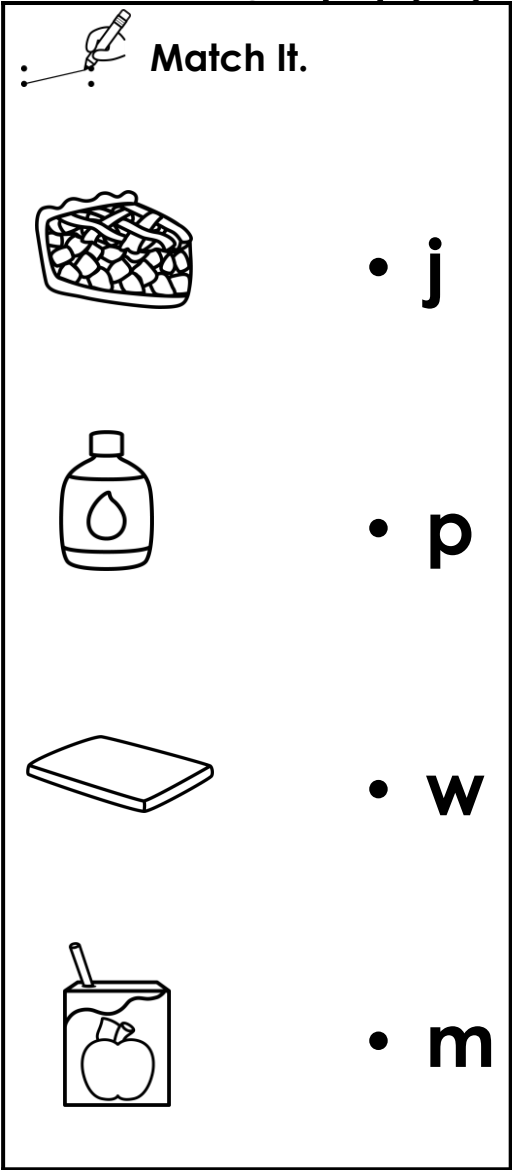
Directions: Label, match, color.

 Label It.



A line drawing of a kitchen. On the left is a counter with a pie on it. Below the counter is a mat. In the center is an oven. To the right is a refrigerator. On top of the refrigerator is a box labeled 'juice'. On a shelf to the right of the refrigerator are a bottle and a carton, with a box labeled 'water' pointing to the bottle.

 Match It.




A list of items to match with the labels from the kitchen scene. From top to bottom: a pie, a bottle, a mat, and a carton.

- j
- p
- w
- m


Name:


ANSWER KEY

Label, Match, and Color



Directions: Label, match, color.

 Label It.





pot





mug

applesauce

kid

 Match It.



-  • p
-  • k
-  • a
-  • m



This packet is the property of Tara West and is protected through copyright and trademark registrations. All rights reserved.

No part of this digital download may be reproduced electronically, shared without additional licenses, or placed on the internet for others to access without the prior permission from the publisher, Tara West.

If you are a school district using this download as curriculum for more than one teacher an additional school license will need to be purchased.

Fonts used within this download are intellectual property of Print Designs by Kris.

The clipart images are intellectual property of Whimsy Clips.

Contact Information

Email: littlemindsatworkLLC@gmail.com

Website: www.littlemindsatwork.org

Store: <http://www.teacherspayteachers.com/Store/Tara-West>