






Name _____






Math Skills Check

Parents: These quick, informal assessments are done weekly to check student progress.

Please take some time to celebrate successes with your little one,
and create opportunities for practice on questions they may have missed.

	Circle the group of scissors that shows more.		
			

	Circle all the number ones.						
	2	1	0	3	3	2	1


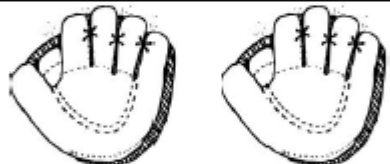


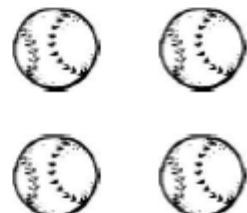
	Put an X on the one that does not belong.			
				



Name _____






Math Skills Check

Parents: These quick, informal assessments are done weekly to check student progress.

Please take some time to celebrate successes with your little one,
and create opportunities for practice on questions they may have missed.

	 Look at the ball gloves. Circle the set of baseballs that is less than the ball gloves.		
			

	Write the number two.	 _____
---	-----------------------	---







	Color three stars.			
				

















Name _____








Math Skills Check

Parents: These quick, informal assessments are done weekly to check student progress.

Please take some time to celebrate successes with your little one,
and create opportunities for practice on questions they may have missed.

	Color 4 school buses.
	    

	Look at the set of watering cans. Circle the set of flowers that is the same as the set of watering cans.		
	    		
	  	 	    

	Circle the set of caterpillars that shows less.	
	   	 

Listen and write:




Name _____

Math Skills Check

Parents: These quick, informal assessments are done weekly to check student progress.

Please take some time to celebrate successes with your little one,
and create opportunities for practice on questions they may have missed.



Write the missing number.

0 1 2 3 _____ 5 6 7



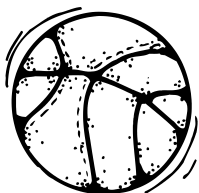


Count the boats and write the number.





Put an X on the one that does not belong.



Listen and do.

Circle the number 6 with yellow. Put a red X on the number 2.


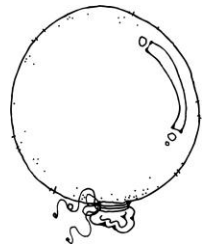
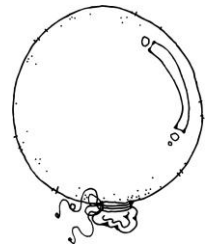
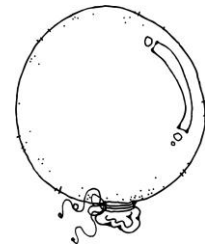
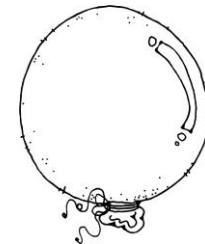
0 1 2 3 4 5 6 7 8













Name _____




Math Skills Check


Parents: These quick, informal assessments are done weekly to check student progress.

Please take some time to celebrate successes with your little one,
and create opportunities for practice on questions they may have missed.

	Color 3 balloons.
	   

	Draw lines to match the groups. Circle the group that has more.
	          

Listen and write:		
		



Circle each number 9.

3

7

9

0

4

9

2



9


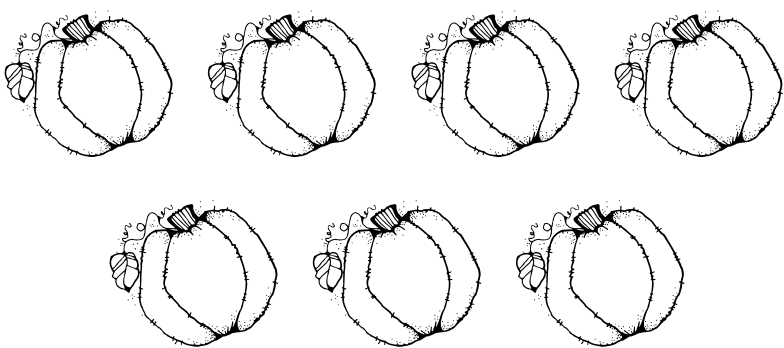
Name _____


Math Skills Check


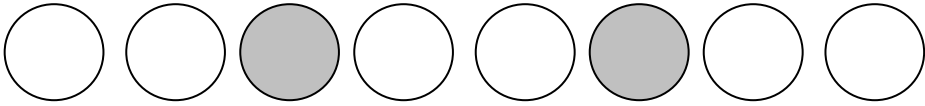
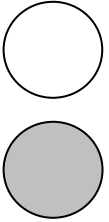
Parents: These quick, informal assessments are done weekly to check student progress.


Please take some time to celebrate successes with your little one,
and create opportunities for practice on questions they may have missed.

	Circle the bird that is under the tree.
	

	Count the pumpkins and write the number.
	 _____

	Write the missing number.
	0 1 _____ 3 4 5 6 7 8

	Circle the one that would come next.	
		



	Listen and do.
	Draw a line under the number 5. Circle the number 10.
	1 2 3 4 5 6 7 8 9 10



Name _____




Math Skills Check

Parents: These quick, informal assessments are done weekly to check student progress.


Please take some time to celebrate successes with your little one,
and create opportunities for practice on questions they may have missed.

	Count the leaves and circle the correct number.		
			
	3	13	15


	Circle the pumpkins on the bottom of the pile.
	

Listen and write:		
		

Color 11 boxes.



Circle the set that has less.


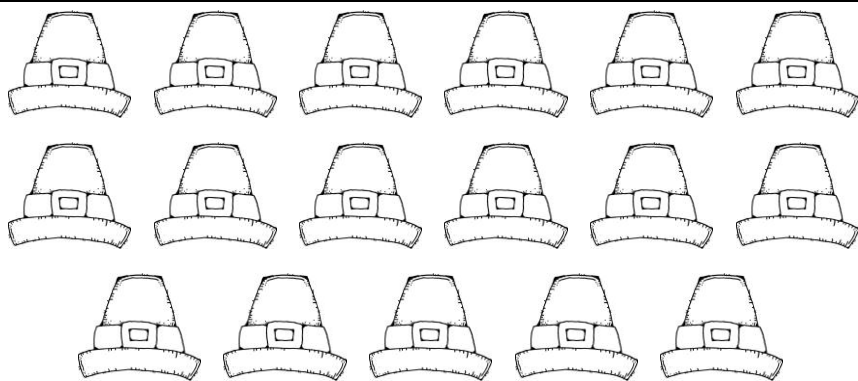



Name _____



Math Skills Check


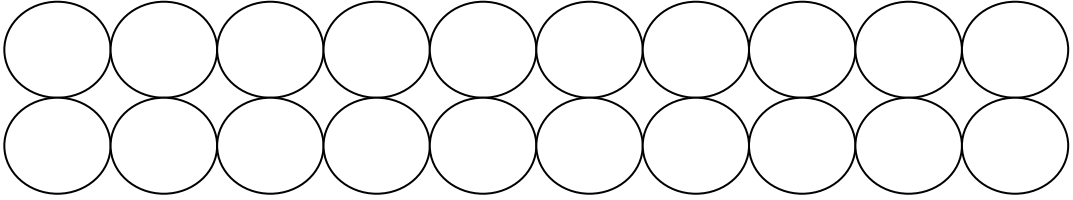
Parents: These quick, informal assessments are done weekly to check student progress.


Please take some time to celebrate successes with your little one,
and create opportunities for practice on questions they may have missed.

	<p>Count the hats and write how many.</p> <div data-bbox="267 535 1120 913"></div> <p>_____</p>
---	---

	<p>Fill in the missing numbers.</p> <p>5 6 _____ 8 9 10 _____ 12</p>
--	--

	<p>Circle the turkey in the middle.</p> <div data-bbox="511 1533 1347 1764"></div>
--	--

	Color 18 circles.
	



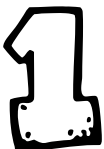


	Circle the number that is more.
	<div>28</div>



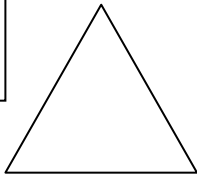
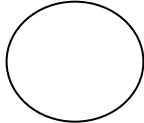

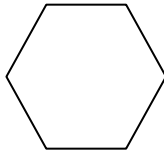

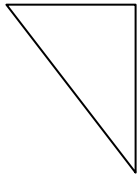
Name _____




Math Skills Check

Parents: These quick, informal assessments are done weekly to check student progress.

Please take some time to celebrate successes with your little one,
and create opportunities for practice on questions they may have missed.

	Put an X on the one that does not belong.
	   


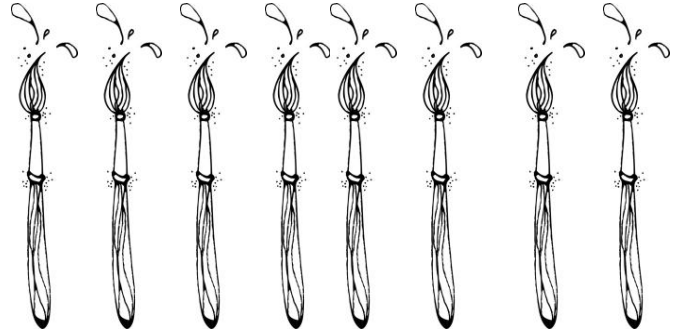
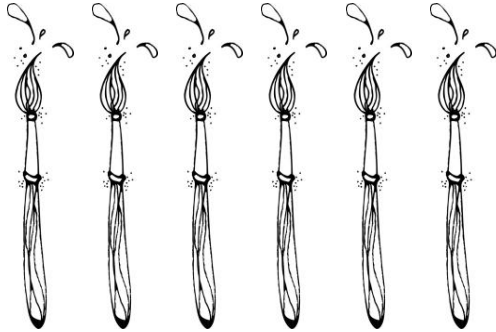
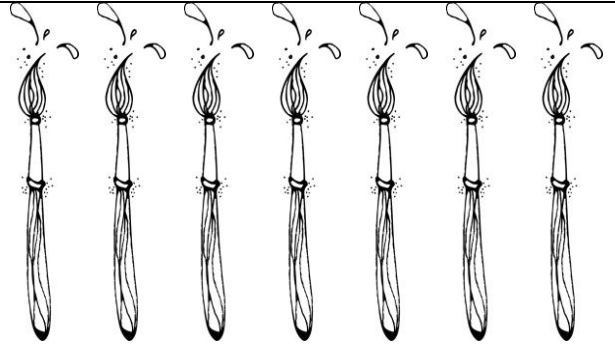
	Color all of the triangles.
	      

Listen and write:		
		



Count the paintbrushes.

Circle the group below that has one less.




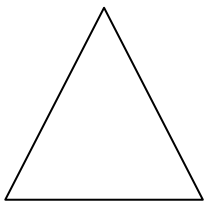


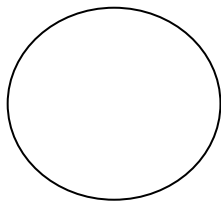
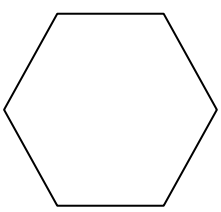
Draw four circles.


Name _____



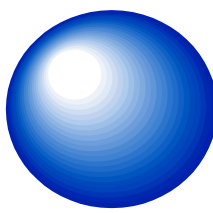
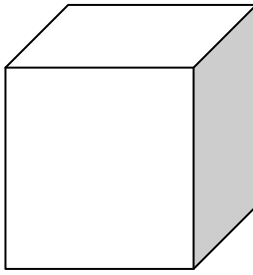

Math Skills Check











Parents: These quick, informal assessments are done weekly to check student progress.




Please take some time to celebrate successes with your little one,
and create opportunities for practice on questions they may have missed.

	Color the hexagon red. Color the square blue.
	    

	Fill in the missing number.
	10 11 12 ____ 14 15

	Circle the cylinder.
	   

Circle the one that would come next.		
	      	 

Listen and write:		
		


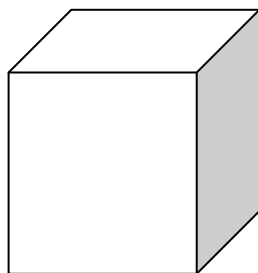
Name _____

Math Skills Check

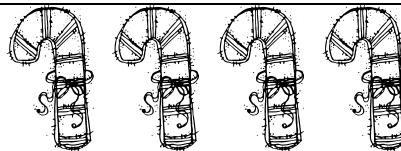
Parents: These quick, informal assessments are done weekly to check student progress.

Please take some time to celebrate successes with your little one,
and create opportunities for practice on questions they may have missed.

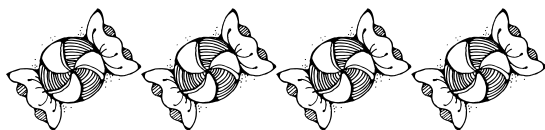
Circle the figure that can roll.




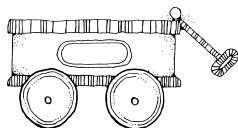

Count the candy canes.



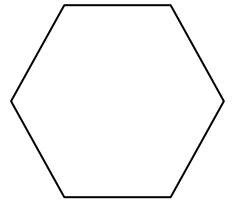


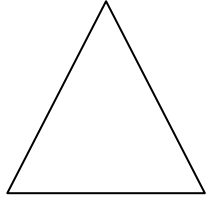

Circle the group below that has same amount.



Put an X on the one that does not belong.



Color the triangle orange. Color the circle green.



Listen and write:



Name _____


Math Skills Check

Parents: These quick, informal assessments are done weekly to check student progress.

Please take some time to celebrate successes with your little one,
and create opportunities for practice on questions they may have missed.

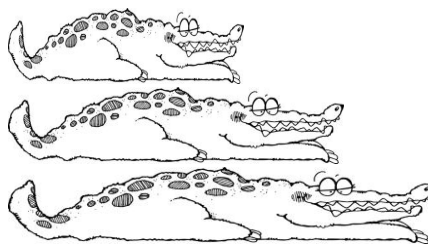
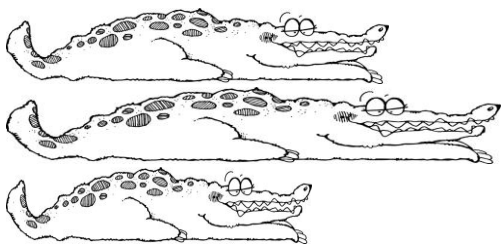
1

Draw an X on
the crayon
that is longer.



2

Circle the set that is in order from shortest to longest.



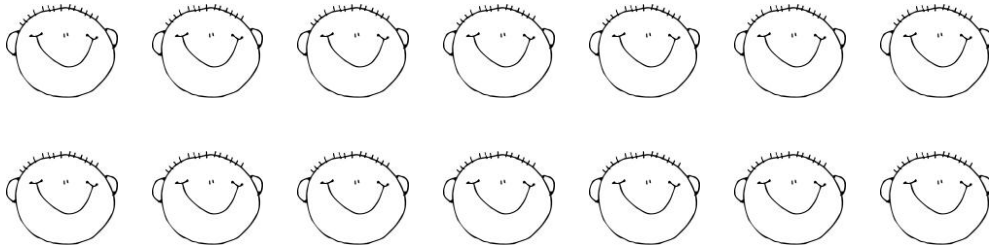
3

Fill in the missing numbers.

_____ 8 9 10 _____ 12 13



Count the smiles and write the number.



_____ smiles



Listen and do.

Circle the number sixteen. Underline the number eleven.

11 12 13 14 15 16 17 18 19 20

Name _____




Math Skills Check

Parents: These quick, informal assessments are done weekly to check student progress.

Please take some time to celebrate successes with your little one,
and create opportunities for practice on questions they may have missed.


1

Fill in the
correct
numbers to tell
how many of
each animal.



2

Draw an X on the shortest giraffe.






Color 14
boxes.



Listen and write:



Color the hearts in an AB pattern.



Name _____

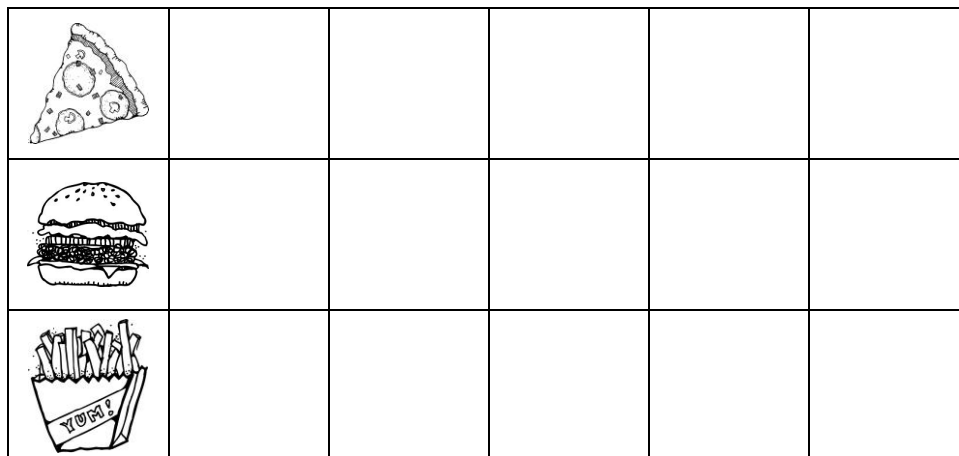
Math Skills Check

Parents: These quick, informal assessments are done weekly to check student progress.


Please take some time to celebrate successes with your little one,
and create opportunities for practice on questions they may have missed.


1

Color the
graph to
match the
data.



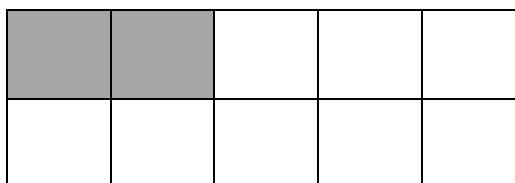

5 

1 

3 

2

What number does this show?





3

Fill in the missing number.

14 15 ____ 17 18 19 20

4

Put an X on the object that does not belong.



5

Show the
number eight
with tallies.

Name _____

Math Skills Check

Parents: These quick, informal assessments are done weekly to check student progress.

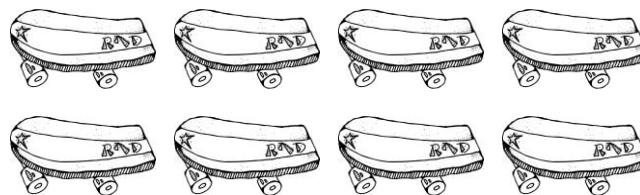
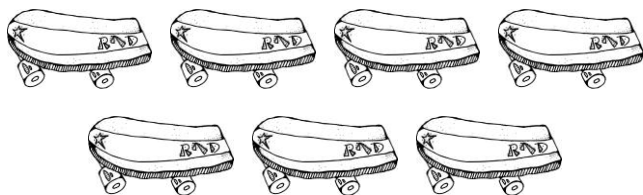
Please take some time to celebrate successes with your little one,
and create opportunities for practice on questions they may have missed.

1

Look at the snails.



Circle the group of skateboards that shows the same amount.



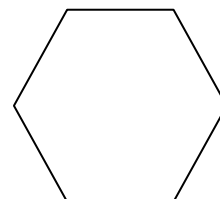

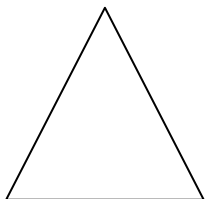
2

Color all of the boxes with the number fifteen.

10	15	8	14	5	15	17
19	11	15	16	17	7	14

3

Color the
rectangle.





Listen and write:



Color 13
shoes.



Name _____

Math Skills Check

Parents: These quick, informal assessments are done weekly to check student progress.

Please take some time to celebrate successes with your little one,
and create opportunities for practice on questions they may have missed.

1

The number 14 is:

1 ten and 4 ones

1 ten and 5 ones

1 ten and 2 ones


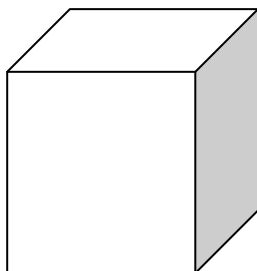
2

What
number does
this show?



3

Circle
the figure that
can stack.





Listen and write:



What number
comes next?

16 17 _____

Name _____

Math Skills Check

Parents: These quick, informal assessments are done weekly to check student progress.

Please take some time to celebrate successes with your little one
and create opportunities for practice on questions they may have missed.

1

1 ten and 2 ones is:

21

15

12

2

3 and 2 is _____

3

Circle the
bucket that
holds more.





Listen and write:



Which number would come next?

10, 20, 30, 40, 50, _____

90

60

70

Name _____

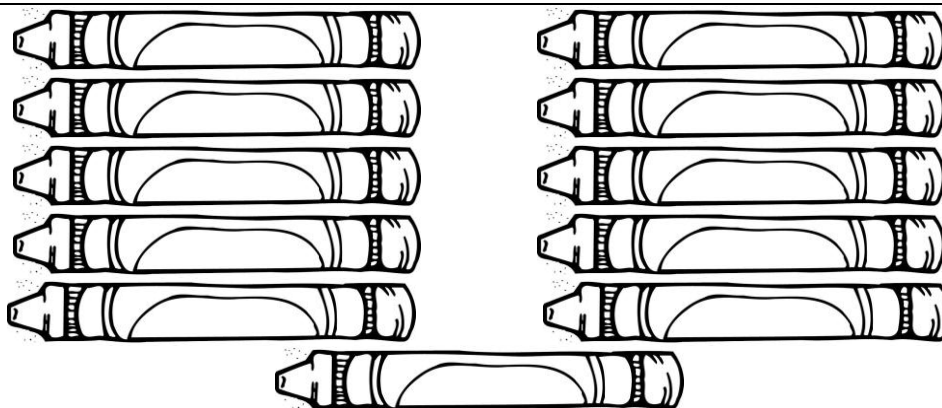
Math Skills Check

Parents: These quick, informal assessments are done weekly to check student progress.

Please take some time to celebrate successes with your little one,
and create opportunities for practice on questions they may have missed.

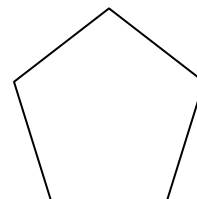

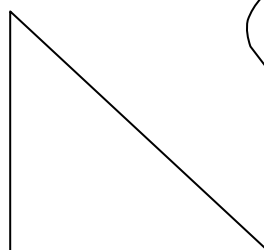

1

Count and write how many are in this set:



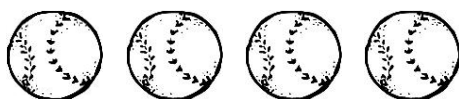
2

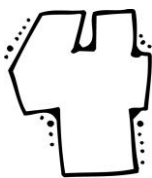
Circle the figure
that has 5 corners:



3

Circle the group that is less.





Solve:

1 and 3 is ____



Listen and write:



Name _____

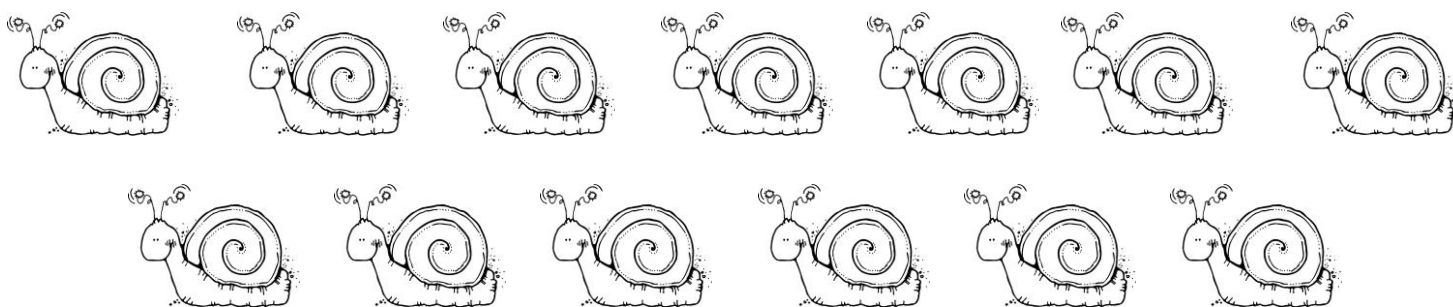
Math Skills Check

Parents: These quick, informal assessments are done weekly to check student progress.

Please take some time to celebrate successes with your little one,
and create opportunities for practice on questions they may have missed.

1

Count how many are in this set,
then circle the number that is one *more*.



16


12

14

41

2

Color the
third star:

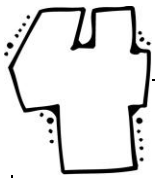


3

Complete the following place value sentences:

16 is ten and _____ ones.

10 is ten and _____ ones.



Solve:

$$1 + 5 = \underline{\quad}$$



Listen and write:



Name _____


Math Skills Check

Parents: These quick, informal assessments are done weekly to check student progress.

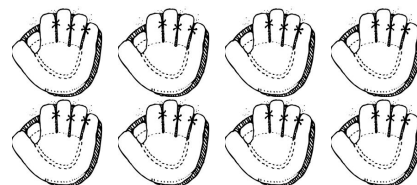
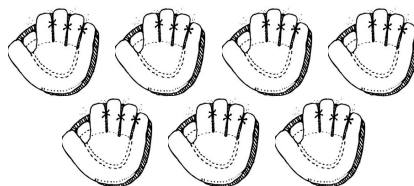
Please take some time to celebrate successes with your little one,
and create opportunities for practice on questions they may have missed.

1

Count this set:


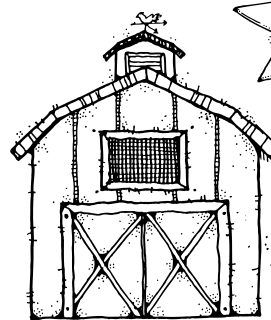



Circle the set of mitts that is *less* than the baseball players:



2

Circle the object that is *between* the tree and the barn.
Color the object that is *above* the barn.



3

Write the next 2 numbers:

10

11

12



Solve:

$$\begin{array}{r} 2 \\ +3 \\ \hline \end{array}$$

$$\begin{array}{r} 6 \\ +4 \\ \hline \end{array}$$



Listen and write:



Name _____

Math Skills Check

Parents: These quick, informal assessments are done weekly to check student progress.

Please take some time to celebrate successes with your little one,
and create opportunities for practice on questions they may have missed.

1

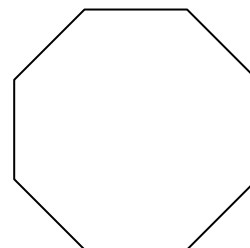
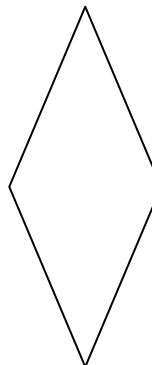
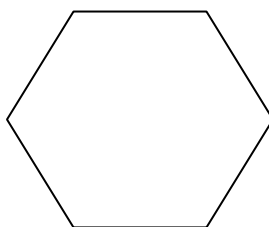
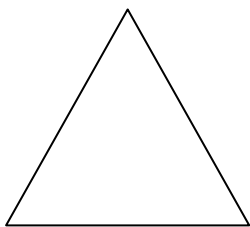
Write the number that comes *before* each of the following numbers:

____ 17
____ 8

____ 6
____ 14

2

Circle the
hexagon.



3

Circle the group that is greater:



4

Cindy sliced her watermelon into 7 pieces. Her brother came and ate 2 of them. How many slices of watermelon were left?



_____ pieces of watermelon

5

Listen and write:



Name _____






Math Skills Check

Parents: These quick, informal assessments are done weekly to check student progress.



Please take some time to celebrate successes with your little one,
and create opportunities for practice on questions they may have missed.

1

Count this set:


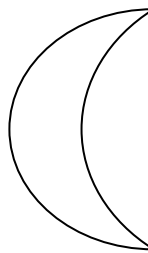
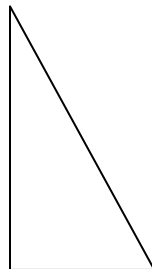



Circle the set of flowers that is *equal* to the watering cans:



2

Circle the
shape with 3
corners or
vertices.



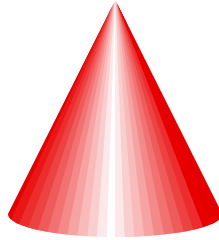
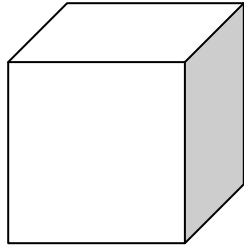


3

9 take away 3 is _____.



Color the
cylinder yellow.
Draw an X on
the cube.



Listen and write:



